ASSESSMENT DAY

College of Health and Public Services School of Dental Science September 10, 2021





Academic Assessment

	LEVEL	FOCUS	CONDUCTED BY	FREQUENCY
Academic Success Committee	Program	Quality of assessment practices	Committee of peers	Years 1 & 2
Instructional Program Review	Program / Cluster	 Enrollment, retention, completion Industry certifications and job placement Program budget and staffing Advisory committees Curriculum changes 	Committee of peers	Year 3
Assessment Day	Course/ Program	 Enrollment by demographics Graduation and retention Average class size Course success rate Placement rate SLOs, PLOs and ILOs 	Program Chair and Faculty	Years 1, 2, 3



<u>1048 - Dental Assisting (Limited Access Program)</u> <u>2036 - Dental Hygiene (Limited Access Program)</u>

School of Dental Science Last Assessment Day Action Items

Last Assessment Day (02-12-2021)

- Look into low-cost health insurance options for students;
- Share information regarding the online success seminar with students;
- Request Perkins funds for preparation materials;

For IE: Look at W-19 data

Dental Assisting Program, 104800 Learning Outcomes

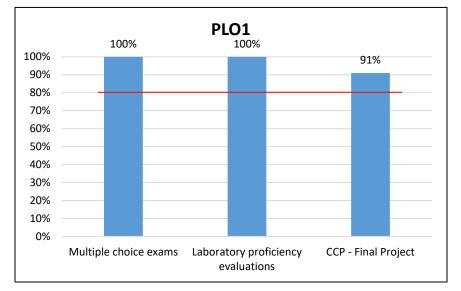
Graduates of the program will be able to:

PO1: Review health histories and obtain vital signs, systemically collect diagnostic data, utilize four-handed dentistry, perform minor laboratory procedures, and provide oral health education.
PO2: Perform a variety of clinical supportive treatments.
PO3: Demonstrate basic business office procedures.
PO4: Obtain and analyze diagnostically acceptable digital radiographic images on a variety of patients while executing

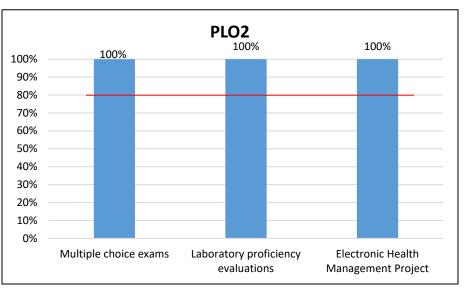
radiation safety measures.

<u>PO5</u>: Manage asepsis utilizing infection and hazard control protocol consistent with published professional guidelines.

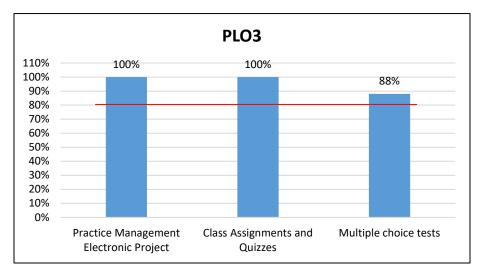
Assessment Data 2020-2021 104800 – Dental Assisting



PLO1: Review health histories and obtain vital signs, systemically collect diagnostic data, utilize four-handed dentistry, perform minor laboratory procedures, and provide oral health education. *Target: 80% of students will achieve 75% or higher in all assessment measures.*

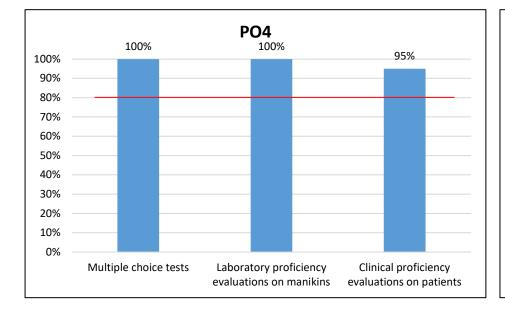


PLO2: Perform a variety of clinical supportive treatments. *Target: 80% of students will achieve 75% or higher in all assessment measures.*

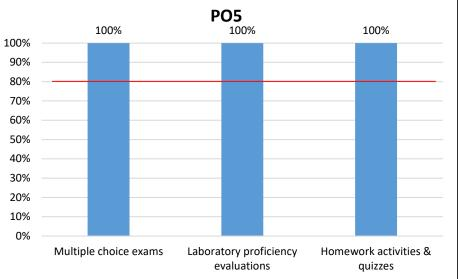


PLO3: Demonstrate basic business office procedures. *Target: 80% of students will achieve 75% or higher in all assessment measures.*

Assessment Data 2020-2021 104800 – Dental Assisting



PLO4: Obtain and analyze diagnostically acceptable digital radiographic images on a variety of patients while executing radiation safety measures. *Target: 80% of students will achieve 75% or higher in all assessment measures.*



<u>PLO5:</u> Manage asepsis utilizing infection and hazard control protocol consistent with published professional guidelines. *Target: 80% of students will achieve 75% or higher in all assessment measures.*

203600 A.S. Dental Hygiene Program Learning Outcomes

Graduates of the program will be able to:

PO1: Apply the dental hygiene process of care and problem solving strategies to

provide dental hygiene care for patients of all age groups, medically

compromised, and all types of periodontal disease classifications.

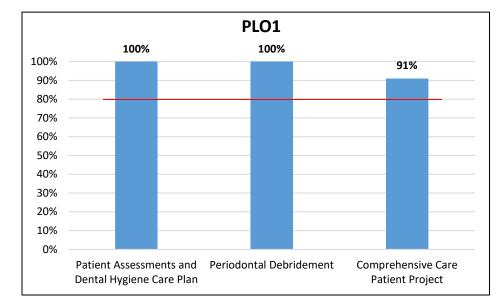
PO2: Demonstrate interpersonal and communications skills to effectively interact with diverse population groups.

<u>PO3</u>: Apply ethical, legal, and regulatory concepts to the provision and/or support of oral health care services.

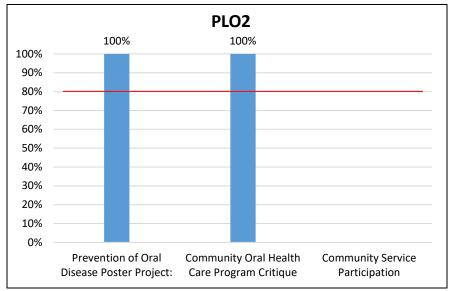
<u>**PO4</u>**: Apply self-assessment skills to prepare for life-long learning as a foundation for maintaining competency and quality assurance.</u>

PO5: Evaluate current scientific literature as a basis for life-long learning, evidence-based practice and as a foundation for adapting to changes in health care.

Assessment Data 2020-2021 203600 – Dental Hygiene



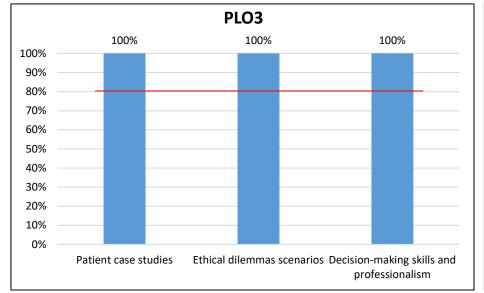
PLO1: Apply the dental hygiene process of care and problem solving strategies to provide dental hygiene care for patients of all age groups, medically compromised, and all types of periodontal disease classifications. *Target: 80% of students will achieve 75% or higher in all assessment measures.*



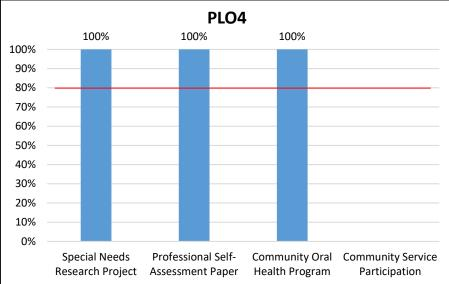
PLO2: Demonstrate interpersonal and communications skills to effectively interact with diverse population groups. *Target: 80% of students will achieve 75% or higher in all assessment measures.*

Note for the Community Service Participation: Due to COVID-19 pandemic students were not able to participate in Community Service activities since Mid-March of 2020. This class was able to participate during Fall semester 2019 and half of Spring semester 2020 completing volunteer hours in two of the three required categories: children and special needs populations. The class's total volunteer hours were 106.25; with a class average of 10 hours. The class range was 2-19 hours.

Assessment Data 2020-2021 203600 – Dental Hygiene



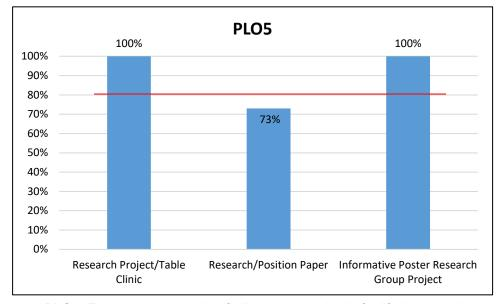
PLO3: Apply ethical, legal, and regulatory concepts to the provision and/or support of oral health care services. *Target: 80% of students will achieve 75% or higher in all assessment measures.*



PLO4: Apply self-assessment skills to prepare for life-long learning as a foundation for maintaining competency and quality assurance. *Target: 80% of students will achieve 75% or higher in all assessment measures.*

Note for the Community Service Participation: Due to COVID-19 pandemic students were not able to participate in Community Service activities since Mid-March of 2020. This class was able to participate during Fall semester 2019 and half of Spring semester 2020 completing volunteer hours in two of the three required categories: children and special needs populations. The class's total volunteer hours were 106.25; with a class average of 10 hours. The class range was 2-19 hours.

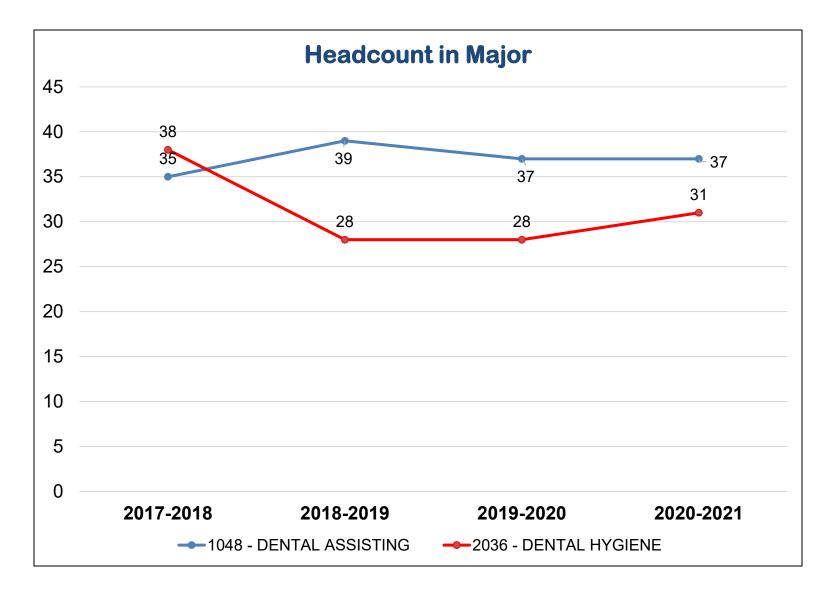
Assessment Data 2020-2021 203600 – Dental Hygiene



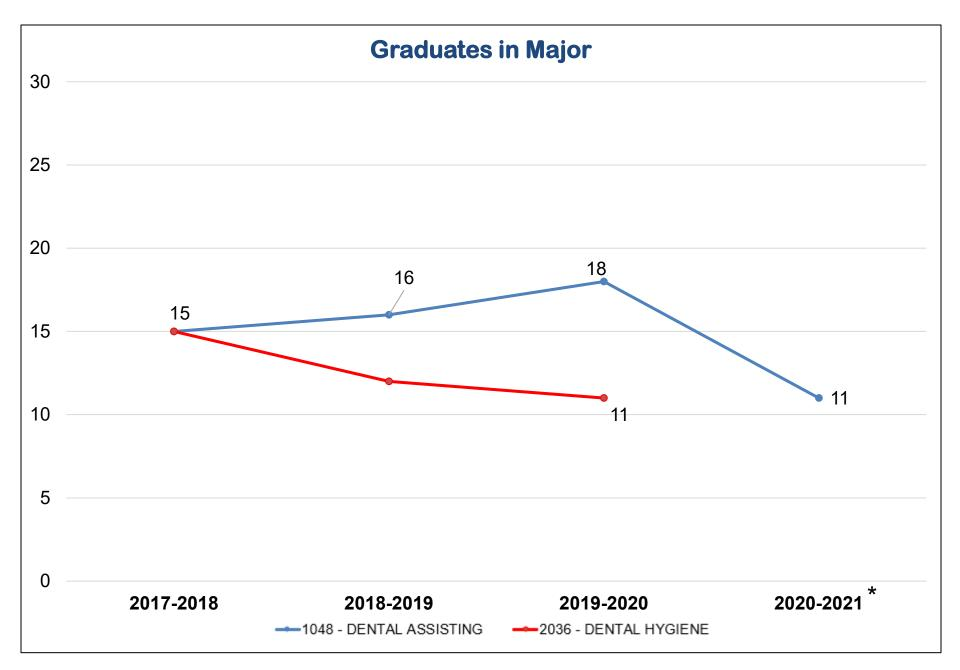
PLO5: Evaluate current scientific literature as a basis for life-long learning, evidence-based practice and as a foundation for adapting to changes in health care. *Target: 80% of students will achieve 75% or higher in all assessment measures.*

Assessment Data 2018-2019 and 2019-2020 Program vs. Institutional Learning Outcomes

Program	Critical/ Creative Thinking		Communication		Cultura	l Literacy	Information and Technical Literacy	
	19-20	20-21	19-20	20-21	19-20	20-21	19-20	20-21
1048 – Dental Assisting	100%	95%-100%	100%	100%	100%	95%-100%	100%	100%
2036 – Dental Hygiene	77%-94%	87%-100%	100%	94%-100%	100%	91%-100%	<mark>55</mark> %-100%	73%-100%



Students are duplicated across programs, unduplicated in the total.



*Dental Hygiene graduated in the SU21 due to Covid

Number of Graduates by Race/Ethnicity

Programs and Race/Ethnicity	2018-2019	2019-2020	2020-2021
104800 - Dental Assisting	16	18	11
American Indian/Alas			1
Asian	1	1	
Black	2		
Hispanic/Latino	3	1	3
Two or More Races	2		
White	8	16	7
203600 - Dental Hygiene A.S.	12	11	*
Hispanic/Latino	2	1	
Two or More Races		1	
Unknown		1	
White	10	8	
Grand Total	26	29	

*Dental Hygiene graduated in the SU21 due to Covid

Time to Degree

Program	Average to Yrs to Degree (2019-2020 Graduates)	Average to Yrs to Degree (2020-2021 Graduates)
104800 - Dental Assisting, Voc. Cert.	1.1	0.98
203600 - Dental Hygiene, A.S.	2.5	*

*Dental Hygiene graduated in the SU21 due to Covid

Graduation Rates

		Registered		Graduat	ion Rate	
Major	Fall Term	in First Course	Graduated within 150% Time	Graduation Rate	Graduated within 200% Time	Graduation Rate
	FA16	18	14	77.8%	15	83.3%
1048-	FA17	15	15	100%	15	100%
Dental	FA18	19	17	89.5%	19	100%
Assisting	FA19 – 200% In Progress	14	11	78.6%	11	78.6%
	FA20– In Progress	23	0	0%	0	0%
	FA14	16	11	68.8%	11	68.8%
2036-	FA15	16	14	87.5%	14	87.5%
Dental	FA16	15	13	86.7%	13	86.7%
Hygiene	FA17 – 200% In Progress	14	12	85.7%	12	85.7%
	FA18– In Progress	16	11	68.8%	11	68.8%

Graduation Rates by Race/Ethnicity (1 of 2)

					Graduat	ion Rate	
	Fall		Registered	Graduated		Graduated	
Major	Term	Race/Ethnicity	in First	within	Graduation	within	Graduation
	Term		Course	150%	Rate	200%	Rate
				Time		Time	
		Asian	1	1	100%	1	100%
		Black	1	1	100%	1	100%
	2017	Hispanic	3	3	100%	3	100%
		Two or More Races	2	2	100%	2	100%
		White	8	8	100%	8	100%
		Asian	1	1	100%	1	100%
1048-	2018	Hispanic	1	1	100%	1	100%
Dental Assisting		White	17	15	88.2%	17	100%
Assisting		American Indian	1	1	100%	1	100%
	2019	Black	1	0	0%	0	0%
	2019	Hispanic	3	3	100%	3	100%
		White	9	7	77.8%	7	77.8%
		Black	2	0	0%	0	0%
	2020	Hispanic	7	0	0%	0	0%
		White	14	0	0%	0	0%

Graduation Rates by Race/Ethnicity (2 of 2)

			Registered		Graduat	ion Rate	
Major	Fall Term	Race/Ethnicity	in First Course	Graduated within 150% Time	Graduation Rate	Graduated within 200% Time	Graduation Rate
		Asian	1	1	100%	1	100%
		Black	1	1	100%	1	100%
	2014	Hispanic	3	2	66.7%	2	66.7%
	2014	Two or More Races	1	1	100%	1	100%
		Unknown	1	0	0%	0	0%
		White	9	6	66.7%	6	66.7%
	2015	Asian	1	1	100%	1	100%
		Black	1	1	100%	1	100%
2036-	2015	Hispanic	2	1	50%	1	50%
Dental		White	12	11	91.7%	11	91.7%
Hygiene		Hispanic	5	5	100%	5	100%
	2016	Unknown	1	1	100%	1	100%
		White	9	7	77.8%	7	77.8%
	0047	Hispanic	3	2	66.7%	2	66.7%
	2017	White	11	10	90.9%	10	90.9%
		Hispanic	1	1	100%	1	100%
	0040	Two or More Races	1	1	100%	1	100%
	2018	Unknown	1	1	100%	1	100%
		White	13	8	61.5%	8	61.5%

Graduation Rates by Gender

	Fall	Race/	Registered		Graduati	on Rate	
Major	Term	Ethnicity	in First Course	Graduated within 150% Time	Graduation Rate	Graduated withir 200% Time	Graduation Rate
	2016	Female	16	14	87.5%	15	93.8%
	2016	Male	2	0	0%	0	0%
	2017	Female	15	15	100%	15	100%
Dental	2018	Female	19	17	89.5%	19	100%
	2019	Female	14	11	78.6%	14	78.6%
		Female	20	0	0%	0	0%
	2020	Male	2	0	0%	0	0%
		PrefNoAns	1	0	0%	0	0%
	2014	Female	16	11	68.8%	11	68.8%
	2015	Female	15	13	86.7%	13	86.7%
2036 -	2015	Male	1	1	100%	1	100%
Dental Hygiene	2016	Female	15	13	86.7%	13	86.7%
	2017	Female	14	12	85.7%	12	85.7%
	2018	Female	16	11	68.8%	11	68.8%

Persistence Rates

Major	Semesters	Registered	Excluded	Adjusted Cohort	Retained by DSC		Retained by Program		Retained by College
					Ν	%	N	%	%
	FA18 to SP19	19	0	19	1	5.3%	18	94.7%	100%
1048 DENTAL	FA19 to SP20	13	0	13	1	7.7%	12	92.3%	100%
ASSISTING	FA20 to SP21	22	0	22	1	4.5%	21	95.5%	100%

Persistence Rates by Race/Ethnicity

Major	Semesters	Race/Ethnicity	Registered	Retaine	ed by DSC	Retained by	y Program	Retained by College
				N	%	N	%	%
		Asian	1	0	0%	1	100%	100%
	FA18 to SP19	Hispanic	1	0	0%	1	100%	100%
		White	17	1	5.9%	16	94.1%	100%
		American Ind	1	0	0%	1	100%	100%
1048 DENTAL		Black	1	0	0%	1	100%	100%
ASSISTING	FA19 to SP20	Hispanic	2	0	0%	2	100%	100%
		White	9	1	11.1%	8	88.9%	100%
		Black	2	0	0%	2	100%	100%
	FA20 to SP21	Hispanic	7	0	0%	7	100%	100%
		White	13	1	7.7%	12	92.3%	100%

Persistence Rates by Gender

Major	Semesters	Gender	Registered	Retaine	d by DSC	Retained b	y Program	Retained by College
				N	%	N	%	%
	FA18 to SP19	Female	19	1	5.3%	18	94.7%	100%
	FA19 to SP20	Female	13	1	7.7%	12	92.3%	100%
1048 DENTAL ASSISTING	FA20 to SP21	Female	20	1	5%	19	95%	100%
ASSISTING		Male	1	0	0%	1	100%	100%
		PrefNoAns	1	0	0%	1	100%	100%

Source: IR Program Assessment Data

Retention Rates

Major	Fall to Fall	Registered	Excluded	Adjusted			Retained by Program		Retained by College
				Cohort	Ν	%	N	%	%
	2013-14	30	10	20	2	10%	14	70%	80%
	2014-15	31	11	20	0	0%	12	60%	60%
	2015-16	26	11	15	0	0%	15	100%	100%
2036 DENTAL HYGIENE	2016-17	42	15	27	0	0%	23	85%	85%
IIIGILNE	2017-18	39	15	24	1	4.2%	22	91.7%	95.8%
	2018-19	36	12	24	2	8.3%	19	79.2%	87.5%
	2019-20	36	11	25	1	4%	21	84%	88%

*Dental Assisting's program length and graduation rate prevent the calculation of meaningful fall-to-fall retention rates.

Registered - Includes all students enrolled in the fall term of the specified year, with the specified program as their primary major.

Exclusions - Includes students who are deceased or graduated fall of the specified year or the following spring or summer.

Not retained - Students who were not registered the following fall term.

Retained by DSC - Students who were still registered at DSC the following fall but with a different primary major.

Retained by Program - Students who were registered the following fall with the same primary major.

Retention Rates by Race/Ethnicity

					Adjusted	Retained	by Program
Major	Fall Cohort	Race/Ethnicity	Registered	Exclusions	Cohort	N	%
		Black	3	2	1	0	0%
F	Fall 2016	Hispanic	7	1	6	6	100%
		White	30	12	18	15	83%
		Asian	1	1	0		
		Hispanic	9	5	4	4	100%
	Fall 2017	Two or More Races	1	0	1	1	100%
		Unknown	2	1	1	1	100%
		White	26	8	18*	16	88.9%
2036 DENTAL HYGIENE		Hispanic	4	2	2	2	100%
	Fall 2018	Two or More Races	3	0	3*	2	66.7%
	Fall 2010	Unknown	2	0	2	2	100%
		White	27	10	17*	13	76.5%
		Black	2	0	2*	1	50%
		Hispanic	4	1	3	3	100%
	Fall 2019	Two or More Races	2	1	1	0	0%
		Unknown	1	1	0		
		White	27	8	19	17	89.5%

Registered - Includes all students enrolled in the fall term of the specified year, with the specified program as their primary major.

Exclusions - Includes students who are deceased or graduated fall of the specified year or the following spring or summer.

Adjusted Cohort - Registered students less exclusions.

Not retained - Students who were not registered the following fall term.

Retained by DSC - Students who were still registered at DSC the following fall but with a different primary major.

Retained by Program - Students who were registered the following fall with the same primary major.

*one student retained by DSC

Source: IR Program Assessment Data

Retention Rates by Gender

Major	Fall Cohort	Gender	Registered	Exclusions	Adjusted Cohort	Program	
						N	%
	Fall 2017	Female	38	15	23	21*	91.3%
	Fall 2017	Male	1	0	1	1	100%
	Fall 2018	Female	35	12	23*	18	78.3%
2036 DENTAL HYGIENE	Fall 2018	Male	1	0	1	1	100%
		Female	34	11	23*	20	87%
Fall 2019	Fall 2019	Male	1	0	1	0	0%
			1	0	1	1	100%

*one or more students retained by DSC

Registered - Includes all students enrolled in the fall term of the specified year, with the specified program as their primary major.

Exclusions - Includes students who are deceased or graduated fall of the specified year or the following spring or summer.

Adjusted Cohort - Registered students less exclusions.

Not retained - Students who were not registered the following fall term.

Retained by DSC - Students who were still registered at DSC the following fall but with a different primary major.

Retained by Program - Students who were registered the following fall with the same primary major.

	Placement Rates											
Program Title	Major	2014	-	2015	-	2016		2017	-	2018	-	Average Annual
nue		DSC%	FCS%	Salary								
Dental Hygiene	2036	100%	89%	78%	92%	91%	94%	100%	92%	100%	94%	\$55,428
Dental Assisting	1048	94%	92%	94%	92%	91%	90%	86%	88%	100%	90%	\$**,***

Source: Florida Education Training Placement Information Program (FETPIP)

Indicates the College average above the State Averages Indicates the College average same as the State Averages Indicates the College average below the State Averages

Licensing Exam

	2009/10	2010/11	2011/12	2012/13	2013/14	2014/15	2015/16	2016/17	2017/18	2018/19	2019/20
Dental Hygiene	92%	100%	100%	100%	100%	100%	100%	100%	100%	100%	100%

Source: Daytona State Department Chairs are solicited for this data.

Course Success Rates

		2017	-2018	2018-	2019	2019	-2020	2020	-2021
Major	Course	#	%	#	%	#	%	#	%
		Attempted	Successful	Attempted	Successful	Attempted	Successful	Attempted	Successful
	DEA0000			21	95%	17	65%	24	96%
	DEA0020C	15	100%	19	95%	14	93%	20	95%
	DEA0130	15	100%	18	100%	13	100%	19	<mark>89%</mark>
	DEA0801C	15	100%	18	100%	12	92%	20	90%
1048 -	DEA0850L	15	100%	18	100%	12	92%	20	90%
Dental	DEA0851L	15	100%	17	100%	18	100%	11	100%
Assisting	DES0002	14	93%	22	<mark>86%</mark>	17	71%	24	96%
	DES0103C	15	100%	19	100%	13	92%	20	95%
	DES0205C	15	100%	19	100%	13	92%	20	95%
	DES0501	17	100%	18	100%	12	100%	19	<mark>89%</mark>
	DES0844	15	100%	18	100%	12	100%	19	<mark>89%</mark>

Course Success Rates

		2017-	2018	2018-	-2019	201 9	-2020	2020-	2021
Major	Course	#	%	#	%	#	%	#	%
		Attempted	Successful	Attempted	Successful	Attempted	Successful	Attempted	Successful
	DEH1002C	13	100%	16	94%	16	100%	16	100%
	DEH1133	15	100%	16	100%	16	100%	17	94%
	DEH1602	13	92%	14	86%	14	100%	16	94%
	DEH1800	13	100%	14	<mark>86%</mark>	14	100%	16	94%
	DEH1802	15	100%	12	100%	11	100%	15	93%
	DEH2300	15	100%	12	100%	11	100%	15	93%
	DEH2400	14	100%	12	100%	11	100%	13	85%
2036 -	DEH2702C	15	100%	12	100%	11	100%	11	100%
Dental	DEH2804	15	100%	12	100%	11	100%	13	<mark>85%</mark>
Hygiene	DEH2806	15	100%	12	100%	11	100%	11	100%
	DES1010	13	100%	16	94%	16	100%	16	100%
	DES1054	13	100%	14	<mark>86%</mark>	14	100%	16	94%
	DES1100C	13	100%	11	100%	10	100%	10	90%
	DES1200C	13	100%	16	88%	17	94%	17	94%
	DES1832L	13	100%	14	<mark>86%</mark>	14	93%	16	94%
	DES1840	13	100%	16	94%	16	100%	16	100%
	DES2600	14	100%	12	100%	11	100%	13	85%

Course Success Rate By Race/Ethnicity (1 of 5)

	2018	-2019	2019	-2020	2020	-2021
Program	Attempted	Success Rate	Attempted	Success Rate	Attempted	Success Rate
1048 - Dental Assisting	207	98%	153	90%	216	93%
DEA0000	21	95%	17	65%	24	96%
Black	1	100%	2	50%	1	100%
Hispanic	2	100%	3	100%	7	100%
White	17	94%	10	70%	16	94%
DEA0020C	19	95%	14	93%	20	95%
Black			1	100%	1	100%
Hispanic	1	100%	3	100%	7	100%
White	17	94%	9	89%	12	92%
DEA0130	18	100%	13	100%	19	<mark>89%</mark>
Black			1	100%	1	100%
Hispanic	1	100%	3	100%	7	100%
White	16	100%	8	100%	11	82%
DEA0801C	18	100%	12	92%	20	90%
Black			1	0%	2	100%
Hispanic	1	100%	3	100%	7	100%
White	16	100%	7	100%	11	82%
DEA0850L	18	100%	12	92%	20	90%
Black			1	0%	2	100%
Hispanic	1	100%	3	100%	7	100%
White	16	100%	7	100%	11	82%
DEA0851L	17	100%	18	100%	11	100%
American Indian/Alas					1	100%
Hispanic	3	100%	1	100%	3	100%
White	9	100%	16	100%	7	100%

Course Success Rate By Race/Ethnicity (2 of 5)

Program	2018	-2019	2019	-2020	2020	-2021
Program	Attempted	Success Rate	Attempted	Success Rate	Attempted	Success Rate
1048 - Dental Assisting	207	98%	153	90%	216	93%
DES0002	22	86%	17	71%	24	96%
Black	1	0%	2	100%	1	100%
Hispanic	2	50%	3	100%	7	100%
White	18	94%	10	70%	16	94%
DES0103C	19	100%	13	92%	20	95%
Black			1	100%	1	100%
Hispanic	1	100%	3	100%	7	100%
White	17	100%	8	88%	12	92%
DES0205C	19	100%	13	92%	20	95%
Black			1	100%	1	100%
Hispanic	1	100%	3	100%	7	100%
White	17	100%	8	88%	12	92%
DES0501	18	100%	12	100%	19	<mark>89%</mark>
Black			1	100%	1	100%
Hispanic	1	100%	3	100%	7	100%
White	16	100%	7	100%	11	82%
DES0844	18	100%	12	100%	19	89%
Black			1	100%	1	100%
Hispanic	1	100%	3	100%	7	100%
White	16	100%	7	100%	11	82%

Course Success Rate By Race/Ethnicity (3 of 5)

Due gue a	201	8-2019	2019	-2020	2020	-2021
Program	Attempted	Success Rate	Attempted	Success Rate	Attempted	Success Rate
2036 - Dental Hygiene	231	94%	224	99%	247	94%
DEH1002C	16	94%	16	100%	16	100%
Two or More Races	1	100%	1	100%	1	100%
Unknown					1	100%
White	13	92%	11	100%	14	100%
DEH1133	16	100%	16	100%	17	94%
Two or More Races	1	100%	1	100%	1	100%
Unknown					1	100%
White	13	100%	11	100%	15	93%
DEH1602	14	<mark>86%</mark>	14	100%	16	94%
Two or More Races	1	100%	1	100%	1	100%
Unknown					1	100%
White	11	82%	9	100%	14	93%
DEH1800	14	<mark>86%</mark>	14	100%	16	94%
Two or More Races	1	100%	1	100%	1	100%
Unknown					1	100%
White	11	82%	9	100%	14	93%
DEH1802	12	100%	11	100%	15	93%
Black					1	100%
Hispanic	2	100%	1	100%	3	100%
Two or More Races			1	100%	1	100%
White	10	100%	8	100%	10	90%
DEH2300	12	100%	11	100%	15	93%
Black					1	100%
Hispanic	2	100%	1	100%	3	100%
Two or More Races			1	100%	1	100%
White	10	100%	8	100%	10	90%

Course Success Rate By Race/Ethnicity (4 of 5)

Писанана	201	8-2019	2019	-2020	2020	-2021
Program	Attempted	Success Rate	Attempted	Success Rate	Attempted	Success Rate
2036 - Dental Hygiene	231	94%	224	99%	247	94%
DEH2400	12	100%	11	100%	13	<mark>85%</mark>
Black					1	100%
Hispanic	2	100%	1	100%	3	100%
White	10	100%	8	100%	9	78%
DEH2702C	12	100%	11	100%	11	100%
Black					1	100%
Hispanic	2	100%	1	100%	3	100%
White	10	100%	8	100%	7	100%
DEH2804	12	100%	11	100%	13	<mark>85%</mark>
Black					1	100%
Hispanic	2	100%	1	100%	3	100%
White	10	100%	8	100%	9	78%
DEH2806	12	100%	11	100%	11	100%
Black					1	100%
Hispanic	2	100%	1	100%	3	100%
White	10	100%	8	100%	7	100%
DES1010	16	94%	16	100%	16	100%
Two or More Races	1	100%	1	100%	1	100%
Unknown					1	100%
White	13	92%	11	100%	14	100%
DES1054	14	86%	14	100%	16	94%
Two or More Races	1	100%	1	100%	1	100%
Unknown					1	100%
White	11	82%	9	100%	14	93%
DES1100C	11	100%	10	100%	10	90%
Black					1	100%
Hispanic	2	100%	1	100%	3	100%
White	9	100%	7	100%	6	83%

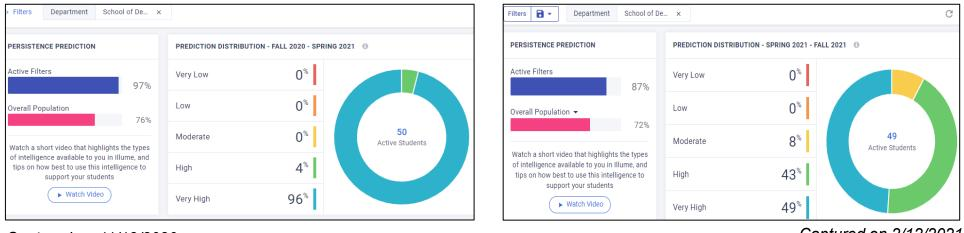
Course Success Rate By Race/Ethnicity (5 of 5)

Drogram	2018	-2019	2019	-2020	2020	-2021
Program	Attempted	Success Rate	Attempted	Success Rate	Attempted	Success Rate
2036 - Dental Hygiene	231	94%	224	99%	247	94%
DES1200C	16	88%	17	94%	17	94%
Two or More Races	1	100%	1	100%	1	100%
Unknown					1	100%
White	13	85%	12	92%	15	93%
DES1832L	14	86%	14	93%	16	94%
Two or More Races	1	100%	1	0%	1	100%
Unknown					1	100%
White	11	82%	9	100%	14	93%
DES1840	16	94%	16	100%	16	100%
Two or More Races	1	100%	1	100%	1	100%
Unknown					1	100%
White	13	92%	11	100%	14	100%
DES2600	12	100%	11	100%	13	<mark>85%</mark>
Black					1	100%
Hispanic	2	100%	1	100%	3	100%
White	10	100%	8	100%	9	78%
Grand Total	438	96%	377	95%	463	94%

Overall Success Rate by Race/Ethnicity

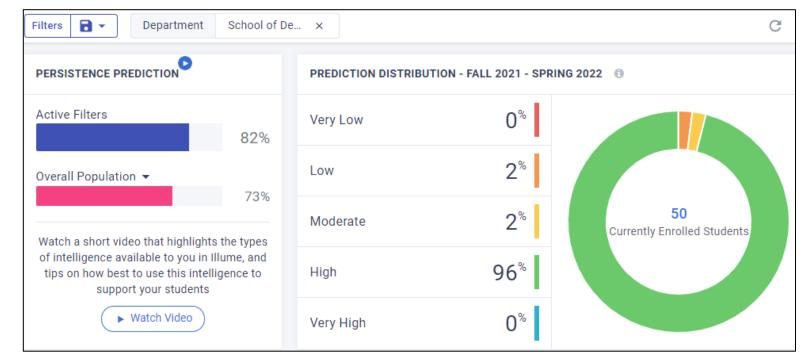
Program,	2018	-2019	2019	-2020	2020	-2021
Race/Ethnicity	Attempted	Success Rate	Attempted	Success Rate	Attempted	Success Rate
1048 - Dental Assisting	207	98%	153	90%	216	93%
American Indian			8	100%	1	100%
Asian	11	100%	1	100%		
Black	4	75%	12	75%	12	100%
Hispanic	15	93%	31	100%	73	100%
Two or More Races	2	100%	4	0%		
White	175	98%	97	91%	130	88%
2036 - Dental Hygiene	281	94%	272	98%	287	93%
Black			10	100%	10	100%
Hispanic	32	100%	41	100%	30	100%
Two or More Races	10	100%	21	90%	12	100%
Unknown	10	100%	11	100%	10	90%
White	229	93%	189	98%	225	92%
Grand Total	488	96%	425	95%	503	93%

Civitas - illume



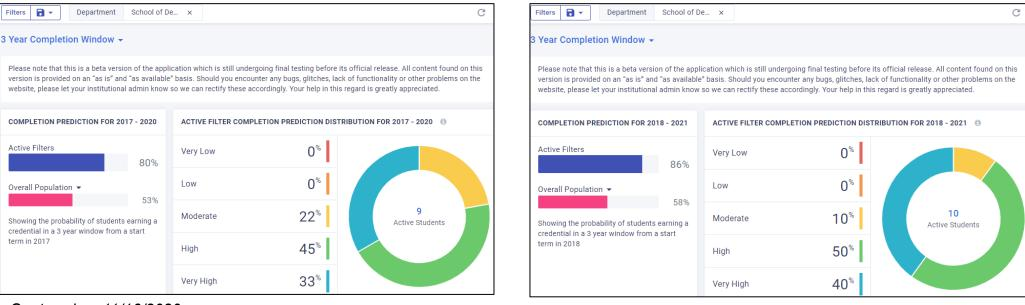
Captured on 11/13/2020

Captured on 2/12/2021

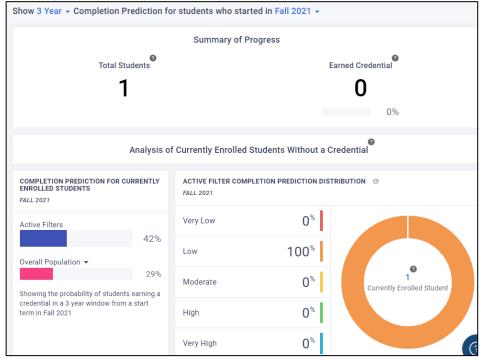


Captured on 9/7/2021

Civitas – Completion Insights



Captured on 11/16/2020



Captured on 9/7/2021

Captured on 2/12/2021



2021-2022 Academic Affairs Assessment Day and Program Guides

How Does Assessment Day Data Impact Program Requirements and Course Sequence 38

Program Guides - Overview

- Given Assessment Day results, are there any changes <u>needed to</u> or <u>desired for</u> the Program Guide?
- Please Review:
 - Program Information
 - General Education Course Selections (if applicable)
 - Program Course Catalog Information
 - Program of Study (sequence of courses)

Program Guides – Information Review

Mission statement

-Does it accurately state the purpose and goals of the program?

Description

–Does it clearly portray the nature of the program and any unique characteristics (i.e. embedded certificates, industry certifications, program accreditations, etc.)?

Program Guides – General Ed. Review

General Education Courses (if applicable)

- –Are the selection of courses aligned with the academic knowledge students need to be successful in the related field(s)/occupations?
 - Must be a minimum of 15 credit hours for A.S. programs (F.A.C. 6A-10.024)
 - A.S. programs must include at least one core course (Column I) from each general education subject area: Communications, Mathematics, Natural Science, Social Science and Humanities (F.A.C. 6A-14.0303)
 - A.S. programs must provide an opportunity for students entering the College to meet the Civic Literacy Competency requirement via course AMH2020 or POS2041 (F.A.C. 6A-10.02413)
- Do the selection of courses allow for seamless transition to the Baccalaureate level (if applicable)?

Program Guides – Course Reqs. Review

- Program Specific Course Requirements
 - –Are the courses relevant to the academic and technical skills required in the related field(s)/occupation(s)?
 - Are there any required courses offered by another department?
 If so, consult with that department on upcoming changes (if any).
 - Are there any courses that have not been offered in over 5 years?

Program Guides – Course Information Review

- Program Specific Course Catalog Information
 - -Is the course description accurate?
 - -Are the course prefix, number and/or title relevant?
 - -Are the term offerings up-to-date?
 - –Are the pre-requisite and co-requisite course assignments appropriate to what students need to know to be successful in the requisite (required) course?

43

Program Guide – Program of Study Review

Program of Study

– Is the sequence of courses structured from foundational to advanced content, as appropriate?

44

- -Does the sequence align with course, term offerings?
- -Does the sequence align with course, prerequisite/co-requisite assignments?
- -Are there any special notes/information missing, incorrect or desired?