
# ASSESSMENT DAY

College of Arts and Sciences Mike Curb College of Music, Entertainment and Art October 18, 2019





## Academic Assessment

	LEVEL	FOCUS	CONDUCTED BY	FREQUENCY
Academic Success Committee	Program	<ul> <li>Quality of assessment practices</li> </ul>	Committee of peers	Years 1 & 2
Instructional Program Review	Program / Cluster	<ul> <li>Enrollment, retention, completion</li> <li>Industry certifications and job placement</li> <li>Program budget and staffing</li> <li>Advisory committees</li> <li>Curriculum changes</li> </ul>	Committee of peers	Year 3
Assessment Day	Course/ Program	<ul> <li>Enrollment by demographics</li> <li>Graduation and retention</li> <li>Average class size</li> <li>Course success rate</li> <li>Placement rate</li> <li>SLOs, PLOs and ILOs</li> </ul>	Program Chair and Faculty	Years 1, 2, 3

# Programs

0818 - Audio/Recording Technology

2209 - Music Production Technology (Audio/Recording)

# Last Assessment Day – Action Items

### Mike Curb College of Music, Entertainment and Art 1/25/2019:

- Research option to revise certificate program
- Create and share videos about class description and expectations
- Invite former students to be speakers
- Program to utilize Perkins funds for professional development, speakers, child care, software and course materials
- Orientation course for the program
- Collaboration event (music, art, theater)

### For Institutional Research:

- Provide adjunct success rate to identify areas of professional development
- Create a query of new students in the program to contact

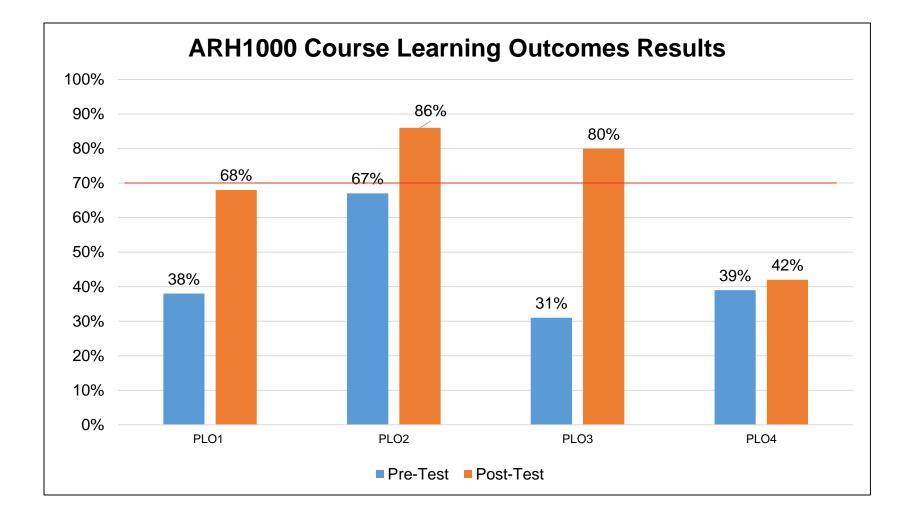
## Art Appreciation ARH1000 Course Learning Outcomes

<u>**CLO1:</u>** Analyze, synthesize, and recognize specific techniques in the broad categories of art (painting, sculpture, architecture). (1)</u>

- **<u>CLO2</u>**: Discuss outstanding artistic and social representatives from various historical eras. (2, 3)
- **<u>CLO3</u>**: Critique specific artworks, using terminology learned in class. *(3, 4)*

<u>CLO4</u>: Analyze visual examples of major artworks by observing and describing stylistic traits that are artistically consistent within each historical style period. (1, 2)

## Art Appreciation ARH1000 Course Learning Outcomes Results



## Music Appreciation MUL1010 Course Learning Outcomes

**<u>CLO1</u>**: Develop listening skills sufficient to identify specified aspects of medium, style and form through aural analysis of selected compositions. *(1, 3)* **<u>CLO2</u>**: Identify the chronological spans of the major stylistic periods in the

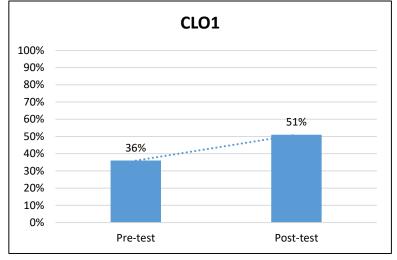
history of Western music. (3)

**<u>CLO3</u>**: Recognize aurally and cite characteristics common to the music of each period covered. (1,3)

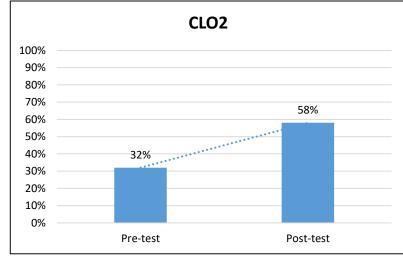
**<u>CLO4</u>**: Recognize and name important composers and compositions from the periods covered in the course. *(3)* 

<u>CLO5</u>: Employ the appropriate musical terminology in written and oral discussions of the music, composers and concepts covered in this course. (1,2,3)

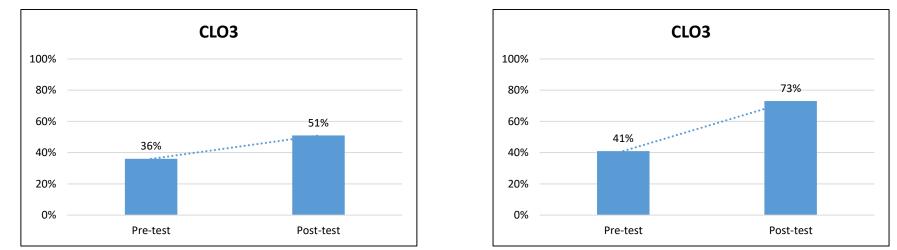
## Music Appreciation MUL1010 Course Learning Outcomes Results



CLO1: Develop listening skills sufficient to identify specified aspects of medium, style and form through aural analysis of selected compositions.

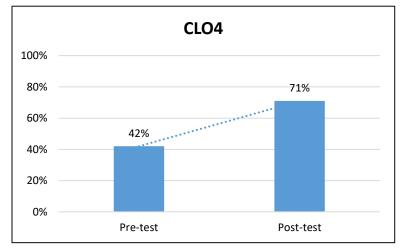


CLO2: Identify the chronological spans of the major stylistic periods in the history of Western Music.

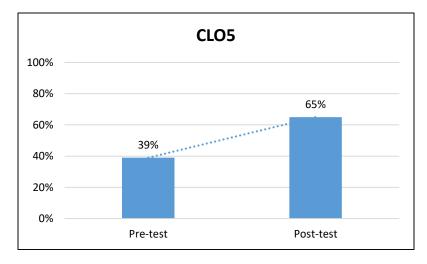


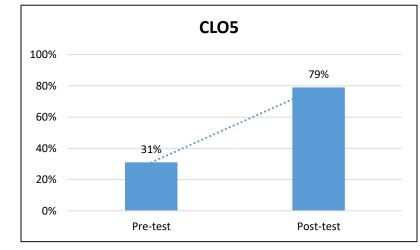
CLO3: Recognize aurally and cite characteristics common to the music of each period covered.

## Music Appreciation MUL1010 Course Learning Outcomes Results

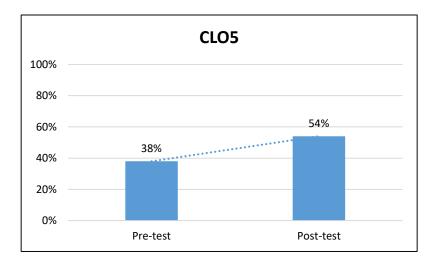


CLO4: Recognize and name important composers and compositions from the periods covered in the course.





CLO5: Employ the appropriate musical terminology in written and oral discussions of the music, composers and concepts covered in this course.

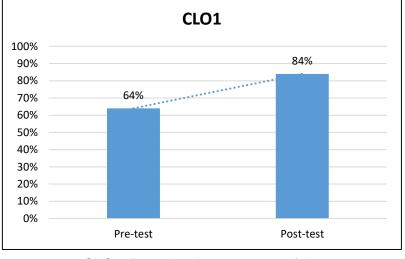


CLO5: Employ the appropriate musical terminology in written and oral discussions of the music, composers and concepts covered in this course.

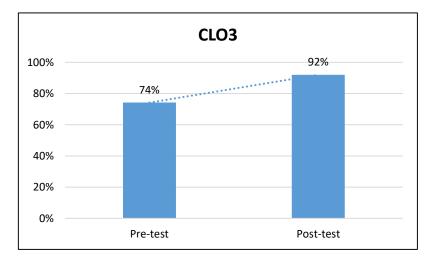
## Theatre Appreciation THE1000 Course Learning Outcomes

- **<u>CLO1</u>**: Describe drama as one of the humanities. (1,2,3)
- **<u>CLO2</u>**: Recognize the skills required of the various workers in the theatre. *(2,3)*
- **<u>CLO3</u>**: Differentiate between a variety of dramatic types. (1,3)
- **<u>CLO4</u>**: Develop a perspective for reading, writing, and understanding theatre criticism. *(1,2,3,4)*

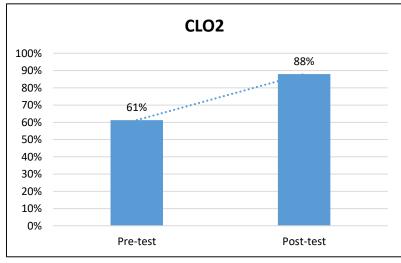
### Theatre Appreciation THE1000 Course Learning Outcomes Results



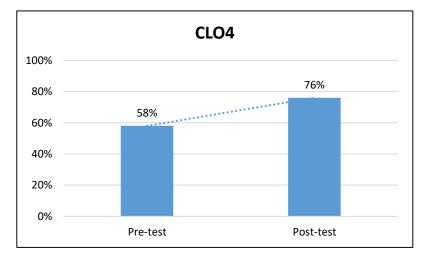
CLO1: Describe drama as one of the humanities.



CLO3: Differentiate between a variety of dramatic types.



CLO2: Recognize the skills required of the various workers in the theatre.



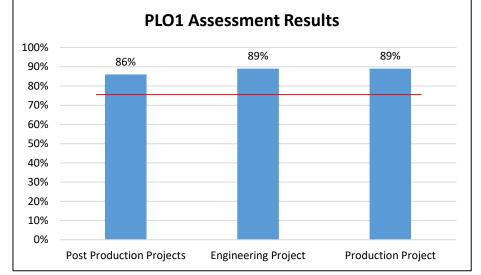
CLO4: Develop a perspective for reading, writing, and understanding theatre criticism.

## Music Production Technology #2209 Audio/Recording Technology #0818 Program Learning Outcomes

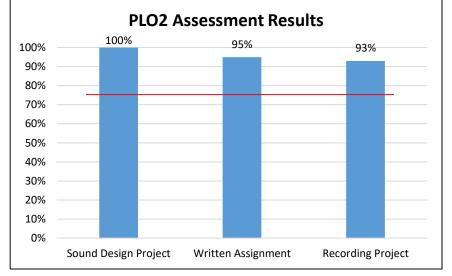
Graduates of the program will be able to:

- <u>**PO1**</u>: Demonstrate a broad-based knowledge of music production technology.
- **PO2**: Demonstrate the ability to work in cohesive teams.
- <u>**PO3</u>**: Demonstrate organizational and leadership skills through audio-related service learning .</u>
- <u>**PO4**</u>: Demonstrate proficiency in the application of practical audio engineering skills.
- <u>**PO5</u>**: Apply theoretical and technical problem solving skills in audio engineering.</u>

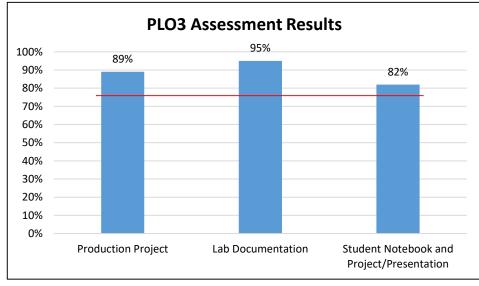
### Assessment Data 2018-2019 Program Learning Outcomes Results



PLO1: Demonstrate a broad-based knowledge of music production technology. *Target:70% of students achieving 75% or higher in all assessment measures* 

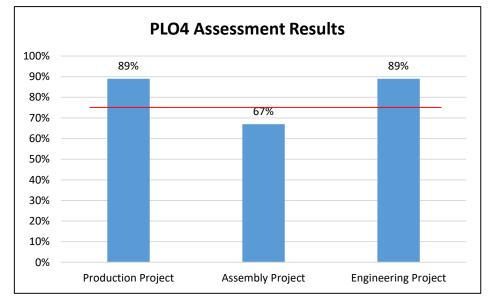


PLO2: Demonstrate the ability to work in cohesive teams. *Target:70%* of students achieving 75% or higher in all assessment measures

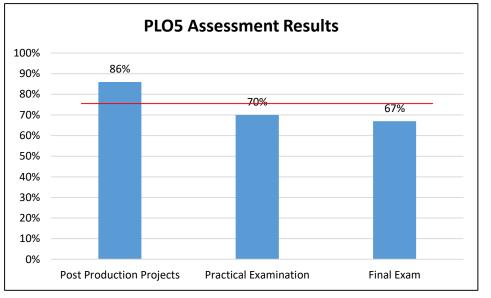


PLO3: Demonstrate organizational and leadership skills through audio-related service learning. *Target:70% of students achieving* 75% or higher in all assessment measures

#### Assessment Data 2018-2019 Program Learning Outcomes Results



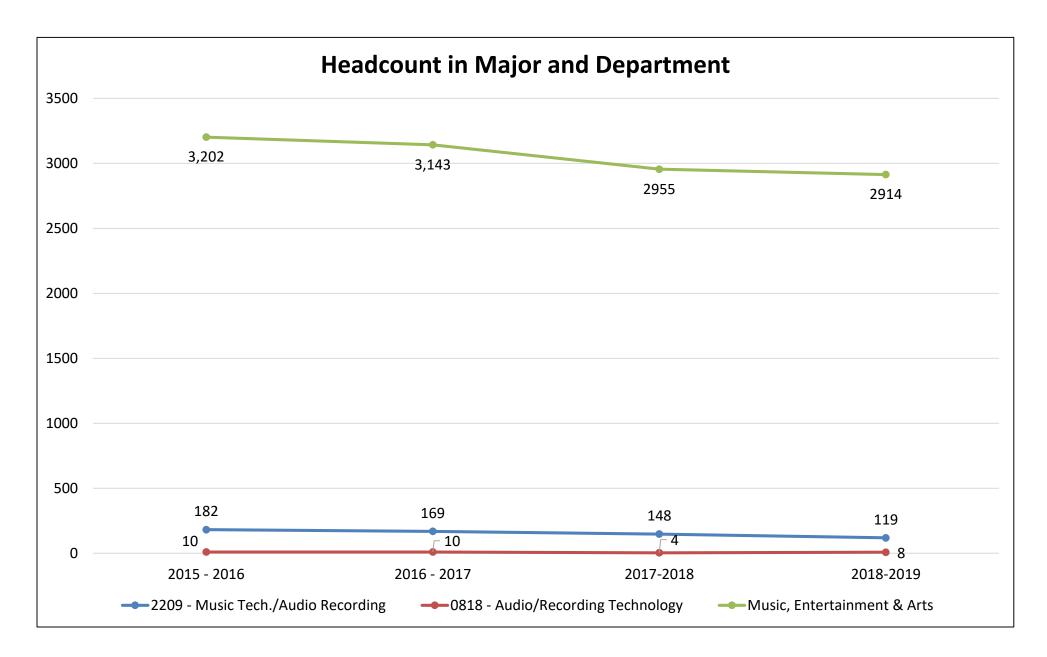
PLO4: Demonstrate proficiency in the application of practical audio engineering skills. *Target:70% of students achieving 75% or higher in all* assessment measures



PLO5: Apply theoretical and technical problem solving skills in audio engineering. *Target:70% of students achieving 75% or higher in all* assessment measures

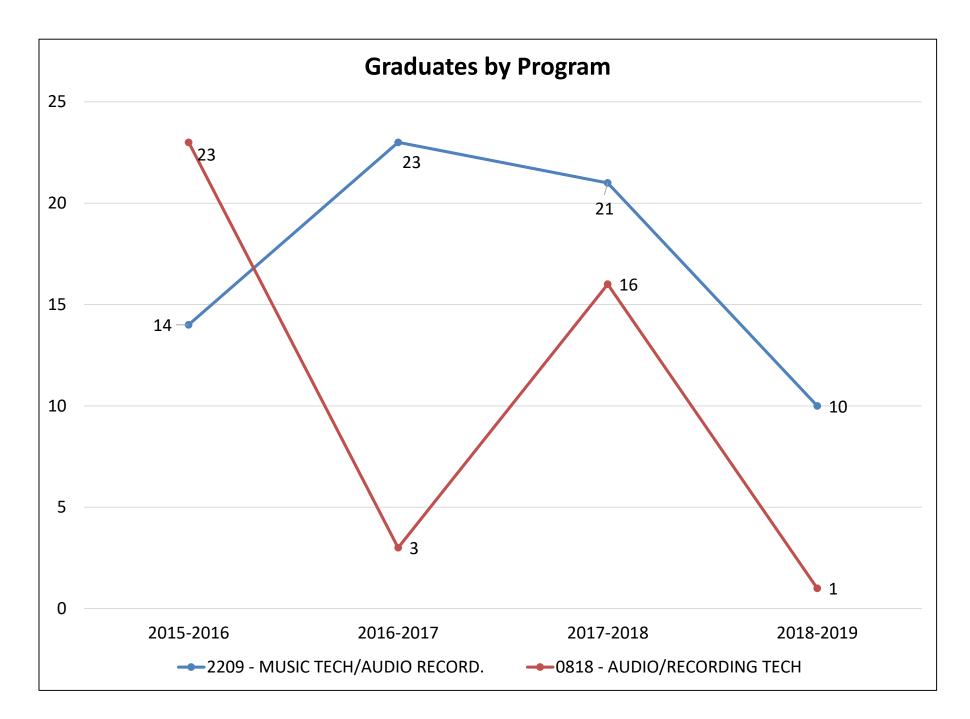
#### Assessment Data 2017-2018 and 2018-2019 Program and Institutional Learning Outcomes

Program	Critical/ Creative Thinking		Communication		Cultura	I Literacy	Information and Technical Literacy	
	2017-18	2018-19	2017-18	2018-19	2017-18	2018-19	2017-18	2018-19
0818 - Audio/ Recording Technology	97%	100%	84%	89%	90%-93%	86%-100%	86%	89%
2209 - Music Production Technology (Audio/ Recording)	97%	100%	84%	89%	90%-93%	86%-100%	86%	89%

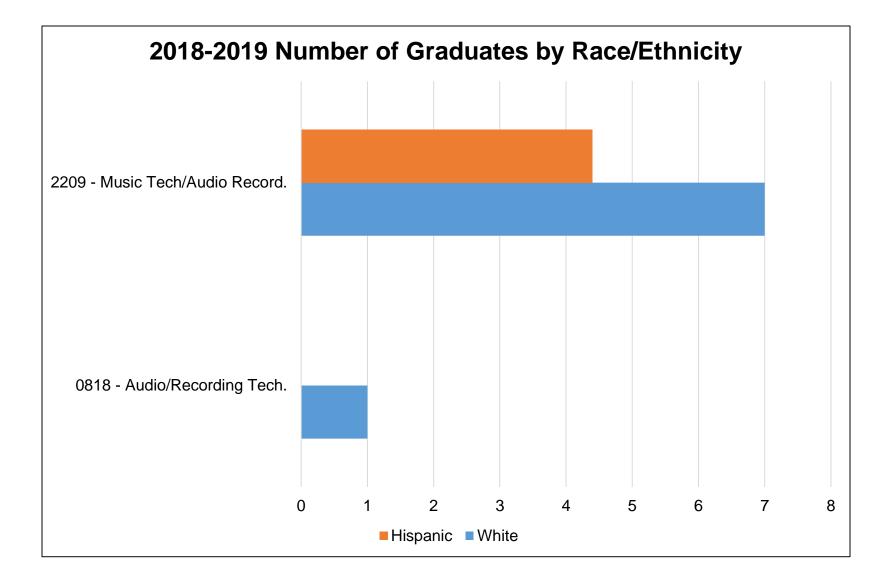


#### 2018-2019 Dual Enrolled Students: 370

Students are duplicated across programs.



#### Source: IR Program Assessment Data



#### **Graduation Rates**

	First Fall Term in Ma	ajor	Graduation					
Major	Fall Term	# Students	Graduated within 150% Time	Graduation Rate	Graduated within 200% Time	Graduation Rate		
	FA14	0						
0818-	FA15	7	3	43%	3	43%		
Audio/Recording	FA16	0						
Tech	FA17 – 200% in progress	4	1	25%	1	25%		
	FA18 – In progress	3	0	0%	0	0%		
	FA12	47	7	15%	9	19%		
2209- Music	FA13	64	11	17.2%	16	25%		
Production Technology (Audio/Recording)	FA14	60	7	11.7%	10	16.7%		
	FA15 – 200% in progress	60	5	8.3%	7	11.7%		
	FA16 – In progress	66	11	16.7%	11	16.7%		

#### **Graduation Rates By Race/Ethnicity**

					Gradu	ation	
Major	Fall Term	Race/Ethnicity	# Students	Graduated within 150% Time	Graduation Rate	Graduated within 200% Time	Graduation Rate
	2015	White	7	3	42.9%	3	42.9%
0818-	2017	Hispanic	1	0	0%	0	0%
Audio/Recording	2017	White	3	1	33.3%	1	33.3%
Tech	2018	Hispanic	2	0	0%	0	0%
	2018	Unknown	1	0	0%	0	0%
		Black	21	0	0%	2	9.5%
	2013	Hispanic	8	1	12.5%	1	12.5%
		Two or More	1	0	0%	0	0%
		White	34	10	29.4%	13	38.2%
		Am. Ind.	1	0	0%	0	0%
		Black	14	1	7.1%	2	14.3%
		Hispanic	7	1	14.3%	1	14.3%
		Two or More	3	0	0%	0	0%
2209- Music		White	35	5	14.3%	7	20%
Production		Asian	1	1	100%	1	100%
Technology		Black	13	0	0%	0	0%
(Audio/Recording)	2015	Hispanic	6	0	0%	1	16.7%
	2015	Two or More Races	1	0	0%	0	0%
		Unknown	2	0	0%	0	0%
		White	37	4	10.8%	5	13.5%
		Asian	1	0	0%	0	0%
		Black	16	1	6.3%	1	6.3%
	2016	Hispanic	12	1	8.3%	1	8.3%
		Unknown	3	1	33.3%	1	33.3%
		White	34	8	23.5%	8	23.5%

#### **Graduation Rates By Gender**

					Gradu	ation	
Major	Fall Term	Race/Ethnicity	# Students	Graduated within 150% Time	Graduation Rate	Graduated within 200% Time	Graduation Rate
0818-		Female	1	0	0%	0	0%
Audio/Recording	rding	2017 Male		1	33.3%	1	33.3%
Tech	2018	Male	3	0	0%	0	0%
	2014	Female	8	1	12.5%	1	12.5%
		Male	52	6	11.5%	9	17.3%
2209- Music		Female	7	0	0%	0	0%
Production Technology	2015	Male	52	5	9.6%	7	13.5%
(Audio/Recording)		Unknown	1	0	0%	0	0%
	2016	Female	10	1	10%	1	10%
		Male	56	10	17.9%	10	17.9%

#### **Retention Rates**

Major	Cohort Year	Registered	Exclusions	Adjusted	Retai	ned by DSC	Retained	by Program	Total Retained
-		U		Cohort	Ν	%	N	%	%
	2011	3	0	3	1	33.33%	0	0.00%	33.33%
	2013	1	0	1	0	0.00%	1	100.00%	100.00%
0818- AUDIO/	2014	2	0	2	0	0.00%	1	50.00%	50.00%
RECORDING TECHNOLOGY 2015	45	9	36	13	36.11%	2	5.56%	41.67%	
	2016	3	0	3	1	33.33%	0	0.00%	33.33%
	2017	5	0	5	0	0.00%	1	20.00%	20.00%
	2012	160	10	150	12	7.84%	69	45.75%	53.59%
2209- MUSIC	2013	163	17	146	13	8.90%	64	43.84%	52.74%
TECHNOLOGY/	2014	151	11	140	10	7.14%	69	49.29%	56.43%
AUDIO	2015	113	6	107	1	1.00%	56	52.34%	53.34%
RECORDING	2016	139	18	121	2	2.00%	70	58.00%	60.00%
	2017	118	20	98	0	0.00%	49	50.00%	50.00%

#### College average (67.1%)

Registered - Includes all students enrolled in the fall term of the specified year, with the specified program as their primary major.

Exclusions - Includes students who are deceased or graduated fall of the specified year or the following spring or summer.

Retained by DSC - Students who were still registered at DSC the following fall but with a different primary major.

Retained by Program - Students who were registered the following fall with the same primary major.

#### Fall 2017 to Fall 2018 Retention Rates by Race/Ethnicity

Major	Fall Term	Pagistarad	Exclusions	Adjusted	Retained by Program		
Major		Registered	Exclusions	Cohort	N	%	
0818- AUDIO/	Hispanic	1	0	1	0	0%	
RECORDING TECHNOLOGY	White	4	0	4	1	25%	
	Asian	3	1	2	1	50%	
	Black	22	2	20	8	40%	
2209- MUSIC TECHNOLOGY/	Hispanic	19	1	18	10	55.6%	
AUDIO RECORDING	Two or More Races	1	0	1	1	100%	
	Unknowns	6	1	5	2	40%	
	White	67	15	52	27	51.9%	

#### College average (African American: 49.9%, Hispanic: 66.3%)

Registered - Includes all students enrolled in the fall term of the specified year, with the specified program as their primary major.

Exclusions - Includes students who are deceased or graduated fall of the specified year or the following spring or summer.

Adjusted Cohort - Registered students less exclusions.

Not retained - Students who were not registered the following fall term.

Retained by DSC - Students who were still registered at DSC the following fall but with a different primary major.

Retained by Program - Students who were registered the following fall with the same primary major.

#### Fall 2017 to Fall 2018 Retention Rates by Gender

Major	Fall Term	Registered	Exclusions	Adjusted	Retained by Program		
inajoi				Cohort	N	%	
0818- AUDIO/	Female	1	0	1	0	0%	
RECORDING TECHNOLOGY	Male	4	0	4	1	25%	
2209- MUSIC	Female	11	1	10	8	80%	
TECHNOLOGY/ AUDIO RECORDING	Male	107	19	88	41	46.6%	

	Placement Rates (College average: 95.5%)											
Program Title	Major	2012 DSC%	2/13 FCS%	2013 DSC%	3/14 FCS%	2014 DSC%	4/15 FCS%	2015 DSC%	5/16 FCS%	2016 DSC%	5/17 FCS%	Average Annual Salary
Audio/ Recording Tech.	0818	71%	64%	88%	82%	83%	80%	***%	78%	100%	94%	\$**,***
Music Production Tech. (Audio/ Recording)	2209	45%	59%	45%	62%	89%	78%	63%	72%	69%	62%	\$**,***

Source: Florida Education Training Placement Information Program (FETPIP)

\*Currently Inactive Program

N/A - No placement data for the program.

(\*\*\*\*), (\$\*\*,\*\*\*), or (\*\*\*%) - Number of graduates less than 10 but greater than 0 suppressed

Indicates the College average above the State Averages Indicates the College average same as the State Averages Indicates the College average below the State Averages

#### **Course Success Rates (1 of 5)**

Major and A	ssociated	2015	5-2016	2016	5-2017	2017	7-2018	2018	8-2019	
Cours	ses	Attempted	% Successful	Attempted	% Successful	Attempted	% Successful	Attempted	% Successful	
	MUC2601					22	95%	17	88%	
	MUM1610	100	70%	93	62%	77	64%	71	66%	1
	MUM1622	64	72%	49	67%	51	76%	46	61%	
	MUM1634					61	72%	51	65%	
	MUM2600	58	72%	53	77%	42	86%	37	<mark>84%</mark>	
	MUM2601	36	83%	36	81%	29	83%	29	90%	1
	MUM2603	39	72%	35	77%	25	80%	32	88%	
2209 - MUSIC	MUM2607	32	88%	19	84%	29	100%	15	93%	
TECHNOLOGY/	MUM2609	32	97%	30	97%	25	88%	29	93%	1
AUDIO	MUM2611	35	77%	21	67%	28	79%	11	64%	
RECORDING	MUM2640	33	88%	19	84%	30	97%	15	93%	
	MUM2677	22	68%	12	67%	13	62%	14	79%	1
	MUM2700	38	79%	30	100%	26	77%	31	94%	
	MUM2716					5	80%	6	50%	[
	MUM2728	10	90%	16	100%					
	MUM2730			7	100%					
	MVV2121					4	100%	3	100%	
	Major	499	77%	420	77%	467	<mark>79%</mark>	407	<mark>78%</mark>	

#### **Course Success Rates (2 of 5)**

Dept. and	Associated	2019	5-2016	2016	5-2017	2017	-2018	2018	-2019	
-	urses	Attempted	% Successful	Attempted	% Successful	Attempted	% Successful	Attempted	% Successful	
	ARH1000	1408	84%	1525	<mark>82%</mark>	1335	81%	1482	80%	
	ARH2050	226	75%	225	70%	252	60%	240	<mark>71%</mark>	
	ARH2051	30	97%	32	78%	68	84%	54	<mark>72%</mark>	
	ART1201C	12	75%	28	86%	33	91%	29	<mark>79%</mark>	
	ART1203C			5	100%	10	100%	10	90%	
	ART1300C	96	77%	78	83%	71	85%	63	<mark>86%</mark>	
	ART1301C	17	88%	25	96%	20	90%	9	100%	
	ART1331C					1	0%			
	ART1500C	47	81%	26	<mark>85%</mark>	13	85%	28	<mark>82%</mark>	
	ART1501C	13	100%	6	<mark>83%</mark>	1	100%	9	<mark>89%</mark>	
	ART1754C	40	85%	38	<mark>87%</mark>	25	92%	26	100%	
	ART2400C			4	100%	5	80%	4	<mark>75%</mark>	
MUSIC, ENTERTAIN	ART2540C					11	82%			
MENT &	ART2752C	39	92%	26	77%	37	89%	41	93%	
ARTS	ART2753C	8	100%	9	<mark>89%</mark>	5	100%	10	<mark>80%</mark>	
	ART2755C	12	92%	6	100%	6	100%	6	<mark>83%</mark>	
	DAA1100	12	83%	16	94%	6	83%	12	92%	1
	DAA1200					5	100%			
	DAA1105	1	100%							
	DAA1200	4	100%	8	75%					
	DAA1204	3	100%							
	DAA1205	1	100%							
	DAA1500	4	100%			7	86%	9	<mark>89%</mark>	
	DAA2101	3	100%	6	67%			2	100%	
	DAA2201			7	100%					
	DAA2206	1	100%							
	DAA2501	1	100%							

#### **Course Success Rates (3 of 5)**

Dept. and	Associated	2015	5-2016	2016	5-2017	2017	7-2018	2018	8-2019
	ırses	Attempted	% Successful						
	DAA2640	7	71%	21	<mark>81%</mark>				
	DAN1100	129	<mark>82%</mark>	137	72%	42	67%		
	DAN2740	28	100%						
	MUH2110	14	79%			13	92%		
	MUL1010	475	63%	492	62%	512	62%	417	<mark>82%</mark>
	MUL2380	335	83%	223	78%	174	90%	174	<mark>89%</mark>
	MUN1031	64	98%	76	92%	36	100%	29	97%
	MUN1032	61	93%	47	94%	39	100%	27	100%
	MUN1120	26	92%	28	86%	37	92%	31	97%
	MUN1210	7	100%	12	100%	18	100%	9	100%
	MUN1340	37	97%	20	100%	43	95%	45	100%
MUSIC, ENTERTAIN	MUN1362	2	50%	11	100%			7	100%
MENT &	MUN1420	2	100%						
ARTS	MUN1440	3	100%						
	MUN1480	6	83%	4	100%	5	100%	4	100%
	MUN1710	17	88%	22	91%	21	95%	15	93%
	MUN1711	11	82%	8	88%	10	100%	5	100%
	MUN1720	6	100%	16	100%	11	100%	9	100%
	MUN2420	2	100%						
	MUT1001	40	68%	62	71%	38	<mark>84%</mark>	40	93%
	MUT1121C	13	92%	14	93%	19	95%	15	73%
	MUT1122C	11	91%	12	83%	15	100%	9	100%
	MUT2126C	12	92%	7	86%	9	100%	8	100%
	MUT2127C	10	<mark>80%</mark>	5	100%	8	100%	7	100%
	MVB1311	2	50%	4	100%	5	80%		

#### **Course Success Rates (4 of 5)**

Dept. and	Associated	2015	5-2016	2016	2016-2017		-2018	2018	3-2019
Οοι	urses	Attempted	% Successful	Attempted	% Successful	Attempted	% Successful	Attempted	% Successful
	MVB1312	1	100%					1	100%
	MVB1313	2	50%						
	MVB2321					1	100%	4	100%
	MVB2322	3	100%						
	MVB2323	2	100%	1	0%				
	MVK1111	56	73%	41	80%	40	95%	55	<mark>85%</mark>
	MVK1211	7	100%	8	100%	6	83%	6	100%
	MVK1311	12	100%	8	100%	7	100%	4	100%
	MVK2121	28	71%	14	93%	15	<mark>87%</mark>	12	100%
MUSIC,	MVK2221	3	100%	1	100%			2	100%
ENTERTAII	NMVK2321	4	100%	2	100%			3	100%
MENT &	MVP1211	1	0%						
ARTS	MVP1311	7	<mark>86%</mark>			3	100%	3	100%
	MVP2321							2	100%
	MVS1116	4	0%	15	100%	16	94%		
	MVS1214	1	100%	1	100%	4	100%		
	MVS1216	12	83%	10	90%	9	<mark>89%</mark>	2	100%
	MVS1311	1	0%						
	MVS1312			1	100%			1	100%
	MVS1313			1	100%				
	MVS1314	4	100%	2	100%	6	100%	4	75%
	MVS1316	16	94%	5	100%	7	100%	4	100%

#### **Course Success Rates (5 of 5)**

	Dept. and Associated Courses		5-2016	2016	5-2017	2017	-2018	2018	8-2019
-		Attempted	% Successful	Attempted	% Successful	Attempted	% Successful	Attempted	% Successful
	MVS2226							2	100%
	MVS2321	1	100%	1	100%				
	MVS2324	1	100%						
	MVS2326					1	100%	2	100%
	MVV1111	11	100%			10	100%	3	100%
	MVV1211	4	100%	2	50%	7	86%	4	75%
	MVV1311	28	93%	18	100%	26	96%	25	96%
	MVV2221	1	100%						
	MVV2321	10	100%	5	100%	2	100%	21	95%
	MVW1212	1	100%						
	MVW1213					1	100%	1	100%
MUSIC,	MVW1311			2	100%				
ENTERTAINMENT	MVW1315	1	100%	1	100%	4	75%	3	100%
& ARTS	MVW2325							1	100%
	THE1000	305	75%	411	67%	400	61%	382	67%
	THE1035	16	81%	19	<mark>89%</mark>	26	100%	23	96%
	THE1036	11	91%	8	75%	9	100%	11	100%
	THE2037	4	100%	4	100%				
	THE2038	6	100%			1	100%		
	TPA2200	7	86%			13	92%	19	95%
	TPP2120C	12	100%	16	100%	21	95%	18	100%
	TPP2190	16	100%	22	100%	29	100%	11	91%
	TPP2300	9	89%			13	100%	5	100%
	Department	3,162	81%	3,924	78%	4,110	78%	3,519	81%

Indicates a success rate of 90% or higher

Indicates a success rate between 70% and 89%

Indicates a success rate below 70%

#### **Course Success Rates by Campus – Multiple Campus Only**

Department, Associated Courses and		201	5-2016	2016-2017		201	7-2018	2018-2019		
Всри	Campus			% Successful	Attempted	% Successful	Attempted	% Successful	Attempted	% Successful
		Daytona	553	81%	614	80%	581	72%	572	74%
		Deland	160	89%	126	90%	75	96%	144	<mark>81%</mark>
	ARH1000	Deltona	140	85%	128	78%	105	88%	123	<mark>84%</mark>
		Flagler/Palm Cst	206	83%	240	76%	247	83%	262	<mark>81%</mark>
		New Smyrna Beach	38	84%	38	84%			28	<mark>89%</mark>
		Daytona	57	<mark>79%</mark>	49	92%	46	<mark>85%</mark>	37	<mark>89%</mark>
	ART1300C	Deltona			11	91%	22	82%	26	<mark>81%</mark>
	AK11300C	Deland	17	76%	12	58%	3	100%		
		Flagler/Palm Cst	7	86%	6	50%				
	ART1301C	Daytona					16	100%		
	ARTISUIC	Deland					4	50%		
		Daytona	20	85%					23	<mark>83%</mark>
_	ART1500C	Deltona							5	80%
Music,		Flagler/Palm Cst	22	86%						
Entertain ment &		New Smyrna Beach	5	40%						
Arts		Daytona	106	68%	132	74%	221	71%	156	75%
4113		Deltona							24	92%
	MUL1010	Deland	71	83%	70	<mark>84%</mark>			48	<mark>81%</mark>
		Flagler/Palm Cst	51	96%	34	53%			98	92%
		New Smyrna Beach	5	40%	12	58%	28	86%	15	<mark>87%</mark>
		Daytona	205	84%	129	80%	80	90%	90	90%
		Deland	17	100%						
	MUL2380	Deltona	61	85%	39	87%	73	92%	57	<mark>84%</mark>
		Flagler/Palm Cst							27	93%
		Daytona	33	76%						
		Deland							14	43%
	THE1000	Deltona	27	89%	47	53%			10	70%
		News-Journal Center			40	80%	40	63%	34	82%
		New Smyrna Beach	17	47%	34	85%	10	40%		

Indicates a success rate of 90% or higher Indicates a success rate between 70% and 89% Indicates a success rate below 70%

Excludes fully online courses.

#### **Overall Course Success Rates by Campus**

Department, Associated Courses and Campus	Total Enrolled	2017-2018 Success Rate	Total Enrolled	2018-2019 Success Rate	
Daytona	1,498	82%	1,374	83%	
Deltona	200	89%	245	84%	
DeLand	82	94%	206	78%	
Flagler	268	82%	387	<mark>84%</mark>	
ŊJC	265	91%	217	94%	
New Smyrna	38	74%	43	88%	
Online	1,292	67%	1,047	<mark>76%</mark>	
Grand Total	3,643	<mark>78%</mark>	3,519	<mark>81%</mark>	

#### **Course Success Rates by Instructional Method – Multiple Methods Only**

Department,	Department, Associated Courses		2015	5-2016	2016	5-2017	2017-2018		2018-2019		
and Instructional Method		Attempted	% Successful								
		Hybrid	102	79%	377	78%	494	78%	689	76%	
	ARH1000	Lecture	995	84%	769	81%	514	78%	440	81%	
		Online	311	86%	379	88%	327	91%	353	88%	
		Lecture	233	78%	213	77%	221	71%	185	89%	<b> </b>
	MUL1010	Hybrid			34	53%	28	86%	156	75%	
Music,		Online	242	49%	244	50%	263	52%	76	79%	<b> </b> ↑
Entertainment & Arts	MUL2380	Lecture	283	86%	155	80%	73	89%	66	88%	
		Hybrid			13	100%	101	90%	108	89%	
		Online	52	67%	55	67%					
		Hybrid	44	73%	81	67%	39	59%	58	71%	
	THE1000	Lecture	33	76%	40	80%	11	55%			
		Online	228	75%	290	66%	350	61%	324	67%	
		Hybrid		82%		81%		83%		82%	
DSC		Lecture		80%		81%		83%		83%	
		Online		78%		76%		78%		80%	

#### **Overall Course Success Rates by Instructional Method**

Department, Associated Courses and Campus	Total Enrolled	2017-2018 Success Rate	Total Enrolled	2018-2019 Success Rate
IS	7	71%	5	80%
Online	1,292	67%	1,047	76%
Lecture	1,672	85%	1,427	87%
Hybrid	672	<mark>79%</mark>	1,040	79%
Grand Total	3,643	78%	3,995	<mark>81%</mark>

#### Course Success - Multiple Sessions or Sub-sessions Only (1 of 5) 36

Maior. As	Major, Associated Courses and Sub-			201	5-2016	201	5-2017	2017-2018		2018-2019		Γ
• •	session			Attempted	% Successful							
			A term	53	92%	115	87%	92	79%	138	89%	
		FA	B term	53	<mark>85%</mark>	91	78%	160	<mark>84%</mark>	237	78%	
			Full term	517	<mark>85%</mark>	528	<mark>81%</mark>	324	<mark>80%</mark>	247	<mark>79%</mark>	
	ARH1000		A term	52	83%	122	93%	192	88%	242	83%	
		SP	B term	155	78%	151	67%	89	<mark>82%</mark>	183	78%	
			Full term	461	82%	279	79%	266	74%	198	78%	
		SU	Full term	117	94%	239	91%	212	84%	237	81%	
		FA	B term	40	68%	43	63%	56	50%	49	67%	<b>IT</b>
		ГА	Full term	65	85%	65	69%	56	61%	43	84%	
	ARH2050	SP	B term	49	67%	39	56%	53	58%	53	72%	
		Jr	Full term	40	80%	39	85%	54	72%	58	69%	
		SU	Full term	32	69%	39	77%	33	58%	37	65%	
	ARH2051	FA	Full term					29	76%	23	70%	
	AKH2051	SP	Full term					39	90%	31	74%	
	ART1201C		Full term	3	100%	13	<mark>85%</mark>	19	95%	18	83%	
	ANTIZUIC	SP	Full term	27	96%	15	87%	14	86%	11	73%	
	ART1300C	FA	Full term	25	68%	37	78%	37	78%	31	<mark>84%</mark>	
	ANTISUUC	SP	Full term	56	84%	41	88%	34	91%	32	88%	
Music, Entortainmo	ART1500C -	FA	Full term	34	79%	13	92%	1	100%	15	80%	
nt & Arts		SP	Full term	13	85%	13	77%	12	83%	13	85%	
III & AIIIS	ADT1501C -	FA	Full term	4	100%	2	100%			3	100%	
		SP	Full term	9	100%	4	75%			6	83%	
		FA	Full term	19	<mark>89%</mark>	15	<mark>87%</mark>	16	88%	10	100%	
	ART1754C	SP	Full term	21	81%	23	<mark>87%</mark>	9	100%	12	100%	
		SU	Full term							4	100%	
			Full term	19	89%	13	92%	17	88%	17	100%	♠
	ART2752C	SP	Full term	20	95%	13	62%	20	90%	16	82%	
		SU	Full term							8	100%	
		FA	Full term	3	100%	3	67%	2	100%	3	33%	
	ART2753C	SP	Full term	5	100%	6	100%	3	100%	6	100%	
		SU	Full term							1	100%	
		FA	Full term	5	80%	4	100%	1	100%	1	100%	
	ART2755C	SP	Full term	7	100%	2	100%	5	100%	2	50%	
		SU	Full term							1	100%	
		FA	A term					9	56%			
	DAA1100	ГA	Full term	5	60%	9	<mark>89%</mark>	10	100%	5	80%	
	DAATIOU	SP	Full term	7	100%	7	100%			7	100%	
		SU	Full term					23	57%			

### Course Success - Multiple Sessions or Sub-sessions Only (2 of 5) 37

Major, A	ssociated Co	urses	and Sub-	2015	5-2016	2016	5-2017	2017	7-2018	2018	-2019
	session	า		Attempted	% Successful	Attempted	% Successful	Attempted	% Successful	Attempted	% Successful
	DAA1200	FA	Full term			6	<mark>83%</mark>				
	DAA1200	SP	Full term			2	50%				
	DAA2101	FA	Full term	1	100%						
	DAA2101	SP	Full term	2	100%						
	DAA2201	FA	Full term			2	100%				
		SP	Full term			5	100%				
	DAA2640	FA	Full term	4	75%	3	100%				
		SP	Full term	3	67%	18	78%				
	DAN1100	FA	B term			11	73%				
		17	Full term	48	90%	38	68%				
		SP	Full term	41	66%	64	73%				
		SU	Full term	40	90%	24	75%				
			A term	51	47%	49	53%	47	60%	55	93%
		FA	B term	49	41%	55	55%	61	48%	41	93%
Musia			Full term	114	84%	133	74%	124	68%	75	77%
Music, Entertainm	MUL1010		A term	51	55%	50	48%	34	56%	80	83%
ent & Arts	-	SP	B term	57	51%	67	49%	57	63%	47	81%
			Full term	100	72%	93	73%	115	72%	68	72%
		SU	Full term	53	60%	45	51%	74	51%	51	<mark>80%</mark>
			A term							21	90%
		FA	B term			55	67%	21	95%	19	<b>79%</b>
			Full term	140	<mark>84%</mark>	64	83%	55	91%	32	88%
	MUL2380		A term			13	100%	13	85%	12	100%
		SP	B term	52	67%			67	90%	56	<mark>89%</mark>
			Full term	63	<mark>81%</mark>	64	78%	18	83%	16	75%
		SU	Full term	80	91%	27	78%			18	100%
		FA	Full term	29	100%	35	91%	16	100%	13	92%
	MUN1031	SP	Full term	31	97%	32	91%	16	100%	14	100%
		SU	Full term	4	100%	9	100%	4	100%	2	100%
		FA	Full term	24	92%	22	95%	20	100%	9	100%
	MUN1032	SP	Full term	30	93%	20	90%	17	100%	15	100%
		SU	Full term	7	100%	5	100%	2	100%	3	100%

Indicates a success rate of 90% or higher Indicates a success rate between 70% and 89% Indicates a success rate below 70%

Source: IR Program Assessment Data

### **Course Success - Multiple Sessions or Sub-sessions Only (3 of 5)**

Maior Ass	ociated Courses and Sub-session	2015	5-2016	2016	-2017	2017	-2018	2018	-2019	1
	ociated Courses and Sub-session	Attempted	% Successful	Attempted	% Successful	Attempted	% Successful	Attempted	% Successful	
	MUN1120 FA Full term	12	92%	17	82%	20	95%	18	94%	
	SP Full term	14	93%	11	91%	17	88%	13	100%	ľ
	MUN1210 FA Full term	4	100%	8	100%	10	100%	4	100%	
	SP Full term	3	100%	4	100%	8	100%	5	100%	
	MUN1340 FA Full term	19	100%	8	100%	23	100%	20	100%	
	SP Full term	18	94%	12	100%	20	90%	25	100%	1
	MUN1440 FA Full term	2	100%							L
	SP Full term	1	100%							
	MUN1480 FA Full term	3	100%	2	100%	3	100%	2	100%	
	SP Full term	3	67%	2	100%	2	100%	2	100%	
	FA Full term	8	<mark>88%</mark>	8	75%	9	100%	6	83%	L
	MUN1710 SP Full term	4	75%	4	100%	9	89%	6	100%	11
	SU Full term	5	100%	10	100%	3	100%	3	100%	L
	FA Full term	4	75%	5	80%	4	100%	3	100%	1
	MUN1711 SP Full term	4	75%	1	100%	4	100%	2	100%	L
Music,	SU Full term	3	100%	2	100%	2	100%			1
Entertainm		3	100%	8	100%	8	100%	3	100%	1
ent & Arts	MUN1720 SP Full term	3	100%	8	100%	3	100%	6	100%	
	FA Full term	18	78%	24	75%	18	94%	21	95%	11
	MUT1001 SP Full term	22	59%	38	68%	20	75%	19	89%	
	FA Full term	1	100%	2	100%	4	75%			1
	MVB1311 SP Full term	1	0%	2	100%	1	100%			
	FA Full term	1	100%							1
	MVB1313 SP Full term	1	0%							
	FA Full term							2	100%	1
	MVB2123 SP Full term							2	100%	
	EA Full term	1	100%							1
	MVB2322 SP Full term	2	100%							
	FA Full term	1	100%							1
	MVB2323 SP Full term	1	100%							
	EA Full term	32	78%	30	80%	27	96%	28	86%	
	MVK1111 SP Full term	24	67%	11	82%	13	92%	27	85%	

### **Course Success - Multiple Sessions or Sub-sessions Only (4 of 5)**

Major, A	Associated Co	ourse	s and Sub-	201	5-2016	201	6-2017	201	7-2018	2018-2019		1
	sessio	n		Attempted	% Successful	Attempted	% Successful	Attempted	% Successful	Attempted	% Successfu	I.
	NAV/V1211	FA	Full term	4	100%	1	100%	3	67%	2	100%	14
	MVK1211	SP	Full term	3	100%	7	100%	3	100%	4	100%	
	MVK1311	FA	Full term	7	100%	4	100%	4	100%	2	100%	
		SP	Full term	5	100%	4	100%	3	100%	2	100%	
	MVK2121	FA	Full term	11	55%	6	100%	3	100%	3	100%	
		SP	Full term	17	82%	8	88%	12	83%	9	100%	1
	N/////	FA	Full term	1	100%					1	100%	
	MVK2221	SP	Full term	2	100%					1	100%	
	MVK2321	FA	Full term	2	100%	1	100%			1	100%	
		SP	Full term	2	100%	1	100%			2	100%	
	MVP1311 <mark>FA</mark> SP	FA	Full term	5	80%					2	100%	
		SP	Full term	2	100%					1	100%	
Music, Entortain	MVS1116	FA	Full term			10	100%	8	88%			
ment &	SP		Full term			5	100%	8	100%			
Arts	MVS1214	FA	Full term					1	100%			
	101031214	SP	Full term					3	100%			
		FA	Full term	3	33%	2	100%	4	100%			
	MVS1216	SP	Full term	3	100%	2	100%	5	80%			
		SU	Full term	6	100%	6	83%					
	MVS1314	FA	Full term	2	100%			3	100%	3	67%	
	101031314	SP	Full term	2	100%			3	100%	1	100%	
	MVS1316	FA	Full term	10	90%	3	100%	3	100%	3	100%	
	101031310	SP	Full term	6	100%	2	100%	4	100%	1	100%	
	MVV1111	FA	Full term	4	100%			6	100%			
		SP	Full term	7	100%			4	100%			
	MVS	FA	Full term							1	100%	
		SP	Full term							1	100%	

Source: IR Program Assessment Data

### **Course Success - Multiple Sessions or Sub-sessions Only (5 of 5)**

Major, As	sociated Cou	urses and Sub-	2015	5-2016	2016	5-2017	2017	-2018	2018	-2019
	session			% Successful	Attempted	% Successful	Attempted	% Successful	Attempted	% Successful
	MVV1211	FA Full term	1	100%			2	100%	2	50%
		SP Full term	3	100%			5	80%	2	100%
		FA Full term	14	100%	10	100%	13	100%	12	100%
	MVV1311	SP Full term	14	86%	8	100%	13	92%	10	90%
		SU Full term							3	100%
	MVV2321	FA Full term	6	100%	2	100%	1	100%	11	91%
	101002521	SP Full term	4	100%	3	100%	1	100%	10	100%
	MVW1311	FA Full term			1	100%				
	1010 00 1311	SP Full term			1	100%				
	11111111111111111	FA Full term					2	100%	2	100%
		SP Full term					2	50%	1	100%
		FA A term			38	82%	62	34%	34	50%
		B term	66	64%	43	65%	44	50%		
		Full term	77	82%	43	63%	69	70%	96	69%
Music,	THE1000	A term			41	51%	54	72%	35	57%
Entertainm		SP B term	48	73%	41	63%	49	53%	37	84%
ent & Arts		Full term	73	73%	110	68%	65	74%	107	70%
		SU Full term	41	88%	95	73%	57	67%	73	66%
	THE1036	FA Full term	7	86%						
		SP Full term		100%						
	THE2037	FA Full term		100%						
		SP Full term	1	100%						
	THE2038	FA Full term	4	100%						
		SP Full term	2	100%						
		A term			4	100%			5	100%
		FA B term	4	100%	9	100%	18	100%		
		Full term	5	100%						
	TPP2190	A term	_		2	100%	8	100%		
		SP B term	3	100%	7	100%	3	100%	6	83%
		Full term	2	100%						
		SU Full term	2	100%						

#### Course Success Rates by Course and Race/Ethnicity (1 of 4)

Course and	2017-18	# Students	2018-19
Race/Ethnicity	Success Rate	Enrolled	Success Rate
ARH1000		1482	80%
American Indian/Alas	50%	6	<mark>83%</mark>
Asian	78%	36	<mark>86%</mark>
Black	72%	187	73%
Hispanic/Latino	82%	294	76%
Native Hawaiian/Paci		2	0%
Two or More Races	80%	56	71%
Unknown		30	<mark>87%</mark>
White	83%	871	<mark>84%</mark>
ARH2050		240	71%
Asian	100%	5	100%
Black	42%	21	62%
Hispanic/Latino	54%	36	64%
Two or More Races	38%	16	56%
Unknown		7	71%
White	67%	155	75%
ARH2051		54	72%
Asian	100%	1	100%
Black	75%	3	33%
Hispanic/Latino	100%	10	70%
Unknown		2	50%
White	81%	38	76%
ART1201C		29	<b>79%</b>
Asian		2	100%
Black	67%	2	100%
Hispanic/Latino	80%	7	71%
Unknown		1	100%
White	95%	17	76%
ART1203C		10	90%
Asian	100%	2	100%
Black		1	0%
Hispanic/Latino	100%	1	100%
Unknown		2	100%
White	100%	4	100%

Course and	2017-18	# Students	2018-19
Race/Ethnicity	Success Rate	Enrolled	Success Rate
ART1300C		63	86%
Asian	100%	1	100%
Black	75%	7	57%
Hispanic/Latino	87%	13	100%
Two or More Races	100%	3	67%
Unknown		1	100%
White	83%	38	87%
ART1301C		9	100%
Hispanic/Latino	100%	2	100%
Two or More Races	100%	1	100%
Unknown		1	100%
White	83%	5	100%
ART1500C		28	82%
Asian		1	100%
Black		2	50%
Hispanic/Latino	100%	5	100%
Two or More Races		2	0%
Unknown		1	100%
White	78%	17	88%
ART1501C		9	<mark>89%</mark>
Asian		1	100%
Two or More Races		3	100%
White	100%	5	80%
ART1754C		26	100%
American Indian/Alas		1	100%
Asian		1	100%
Black	100%	1	100%
Hispanic/Latino	100%	3	100%
Two or More Races	100%	1	100%
Unknown		1	100%
White	88%	18	100%
ART2400C		4	75%
Hispanic/Latino	100%	3	100%
White	100%	1	0%

Indicates a success rate of 90% or higher Indicates a success rate between 70% and 89% Indicates a success rate below 70%

### Course Success Rates by Course and Race/Ethnicity (2 of 4)

Course and Ress /Ethnisit	2017-18	# Students	2018-19		Course and	Course and 2017-18	Course and 2017-18 # Students
Course and Race/Ethnicity	Success Rate	Enrolled	Success Rate		Race/Ethnicity	Race/Ethnicity Success Rate	Race/Ethnicity Success Rate Enrolled
ART2752C		41	93%		MUL2380	MUL2380	MUL2380 174
American Indian/Alas		1	100%		Asian	Asian	Asian 3
Asian		1	100%		Black	Black 84%	Black 29
Black	50%	3	100%		Hispanic/Latino	Hispanic/Latino 90%	Hispanic/Latino 90% 35
Hispanic/Latino	100%	7	100%		Two or More Races	Two or More Races 82%	Two or More Races 82% 5
Two or More Races		2	100%		Unknown	Unknown	Unknown 8
Unknown		1	100%		White	White 91%	White 91% 94
White	94%	26	88%		MUN1031	MUN1031	MUN1031 29
ART2753C		10	80%		Asian	Asian 100%	Asian 100% 1
American Indian/Alas		1	100%		Black	Black 100%	Black 100% 4
Hispanic/Latino		2	100%		Hispanic/Latino	Hispanic/Latino 100%	Hispanic/Latino 100% 7
White	100%	7	71%		Two or More Races	Two or More Races	Two or More Races 1
ART2755C		6	83%		Unknown	Unknown	Unknown 2
Black	100%	2	50%		White	White 100%	White 100% 14
White	100%	4	100%		MUN1032	MUN1032	MUN1032 27
DAA1100		12	92%		Asian		
Black		3	67%		Black	Black 100%	Black 100% 4
Hispanic/Latino	100%	2	100%		Hispanic/Latino	Hispanic/Latino 100%	Hispanic/Latino 100% 2
White	75%	7	100%		Native		1
DAA1500		9	89%		Hawaiian/Paci		Hawaiian/Paci
Black		1	100%		White		
Hispanic/Latino		2	50%		MUN1120		
Unknown		2	100%		Black		
White	83%	4	100%	l	Hispanic/Latino		
DAA2101		2	100%		Two or More Races		
Hispanic/Latino		1	100%		White		
White		1	100%	Ì	MUN1210		
MUL1010		417	82%		Asian		
American Indian/Alas	100%	1	100%		Two or More Races		
Asian	70%	13	100%		White		
Black	47%	59	69%		MUN1340	MUN1340	MUN1340 45
Hispanic/Latino	69%	75	84%		Asian	Asian 100%	Asian 100% 2
Two or More Races	54%	14	50%		Black	Black 100%	Black 100% 6
Unknown		15	<mark>87%</mark>		Hispanic/Latino	Hispanic/Latino 100%	Hispanic/Latino 100% 5
White	64%	240	85%		Two or More Races	Two or More Races 100%	Two or More Races 100% 4
success rate of 90% or higher					White	White 91%	White 91% 28

Indicates a success rate of 90% or higher

Indicates a success rate between 70% and 89%

Indicates a success rate below 70%

### Course Success Rates by Course and Race/Ethnicity (3 of 4)

Course and Race/Ethnicity	2017-18 Success Rate	# Students Enrolled	2018-19 Success Rate
MUN1362		7	100%
Asian		1	100%
Hispanic/Latino		1	100%
White		5	100%
MUN1480		4	100%
White	100%	4	100%
MUN1710		15	93%
Black	100%	1	100%
Unknown		1	100%
White	100%	13	92%
MUN1711		5	100%
White	100%	5	100%
MUN1720		9	100%
Black	100%	2	100%
Hispanic/Latino		2	100%
White	100%	5	100%
MUT1001		40	93%
Asian	100%	1	100%
Black	75%	3	100%
Hispanic/Latino	<mark>88%</mark>	11	91%
Two or More Races	50%	3	100%
Unknown		1	100%
White	<mark>89%</mark>	21	90%
MUT1121C		15	73%
Black	100%	2	100%
Hispanic/Latino	100%	1	100%
Two or More Races		1	100%
White	88%	11	64%
MUT1122C		9	100%
Black	100%	2	100%
Hispanic/Latino	100%	1	100%
Two or More Races		1	100%
White	100%	5	100%

Indicates a success rate of 90% or higher Indicates a success rate between 70% and 89%

Indicates a success rate below 70%

Course and	2017-18	# Students	2018-19
Race/Ethnicity	Success Rate	Enrolled	Success Rate
MUT2126C		8	100%
Asian		1	100%
Black		1	100%
White	100%	6	100%
MUT2127C		7	100%
Asian		1	100%
Black		1	100%
White	100%	5	100%
MVB1312		1	100%
White		1	100%
MVB2321		4	100%
White	100%	4	100%
MVK1111		55	<mark>85%</mark>
Black	100%	11	<mark>82%</mark>
Hispanic/Latino	100%	9	<mark>89%</mark>
Native		1	100%
Hawaiian/Paci		1	100%
Two or More Races	100%	4	50%
White	92%	30	90%
MVK1211		6	100%
Hispanic/Latino		1	100%
White	75%	5	100%
MVK1311		4	100%
Black		2	100%
White	100%	2	100%
MVK2121		12	100%
Asian		1	100%
Black	100%	1	100%
Hispanic/Latino	100%	1	100%
White	89%	9	100%
MVK2221		2	100%
White		2	100%
MVK2321		3	100%
Asian		2	100%
White		1	100%

### Course Success Rates by Course and Race/Ethnicity (4 of 4)

Course and	2017-18	# Students	2018-19
Race/Ethnicity	Success Rate	Enrolled	Success Rate
MVP1311		3	100%
Black		2	100%
White	100%	1	100%
MVP2321		2	100%
White		2	100%
MVS1216		2	100%
White	88%	2	100%
MVS1312		1	100%
Unknown		1	100%
MVS1314		4	75%
White	100%	4	75%
MVS1316		4	100%
White	100%	4	100%
MVS2226		2	100%
White		2	100%
MVS2326		2	100%
White		2	100%
MVV1111		3	100%
White	100%	3	100%
MVV1211		4	75%
Black		2	50%
White	83%	2	100%
MVV1311		25	96%
Black	100%	5	100%
Hispanic/Latino	88%	1	100%
Two or More		2	50%
Races	100%		
White	100%	17	100%
MVV2321		21	95%
Black	100%	2	100%
Hispanic/Latino	100%	8	88%
Unknown		2	100%
White		9	100%
MVW1213		1	100%
Two or More Races		1	100%
MVW1315		3	100%
Hispanic/Latino		2	100%
hispanic/Latino		۷.	100%

Course and	2017-18	# Students	2018-19
Race/Ethnicity	Success Rate	Enrolled	Success Rate
MVW2325		1	100%
White		1	100%
THE1000		382	67%
Asian	71%	7	57%
Black	46%	60	55%
Hispanic/Latino	46%	68	62%
Native		4	00/
Hawaiian/Paci		1	0%
Two or More Races	67%	9	67%
Unknown		12	50%
White	68%	225	74%
THE1035		23	96%
Black	100%	3	100%
Hispanic/Latino	100%	4	75%
Two or More Races	100%	2	100%
White	100%	14	100%
THE1036		11	100%
Hispanic/Latino	100%	3	100%
Unknown		1	100%
White	100%	7	100%
TPA2200		19	95%
Black	100%	1	100%
Hispanic/Latino	50%	4	100%
White	100%	14	93%
TPP2120C		18	100%
Black	100%	1	100%
Hispanic/Latino	100%	3	100%
Two or More Races	67%	1	100%
White	100%	13	100%
TPP2190		11	91%
Hispanic/Latino	100%	1	100%
Two or More Races	100%	1	100%
White	100%	9	89%
TPP2300		5	100%
Hispanic/Latino	100%	2	100%
White	100%	3	100%
Grand Total	78%	3995	

Source: IR Program Assessment Data

44

#### **Course Success Rates for Guaranteed Sections**

Course	2017-2018		Outerall	2018	-2019	Overall	
Course	Attempted	% Successful	Overall	Attempted	% Successful	Overall	
ARH1000	178	81%	81%	291	77%	80%	
MUL1010	28	86%	62%	159	89%	82%	1
MUL2380	61	92%	90%	47	83%	89%	
THE1000	10	40%	61%				
Total	277	83%		497	81%		

#### **Course Success Rates for Dual Enrolled Students**

Course	2017-2018			2018-2019		
	Attempted	% Successful	Overall	Attempted	% Successful	Overall
ARH1000	117	95%	81%	226	95%	80%
ARH2050	9	89%	60%	26	96%	71%
ARH2051	2	0%	84%	7	86%	72%
ART1201C				2	100%	<mark>79%</mark>
ART1300C	2	100%	85%	6	100%	90%
ART1301C				1	100%	100%
ART1754C				3	100%	100%
DAA1100				2	100%	92%
ART2752C	2	100%	89%	1	100%	93%
DAA1500	2	100%	86%	1	100%	<mark>89%</mark>
DAN1100	3	100%	67%			
MUL1010	25	68%	62%	61	98%	82%
MUL2380	20	80%	90%	25	100%	<mark>89%</mark>
MUT1121C	1	100%	95%			
MUT1122C	1	100%	100%			
THE1000	23	83%	61%	44	84%	67%
TPA2200				1	0%	95%
Total	209	88%		407	94%	

## **Civitas – Programs**





## **Civitas – illume Courses**





# 2019-2020 Academic Affairs Assessment Day – Program Guides

A Review of Program Guide and Course Catalog Information

### **Program Guides - Overview**

- Given Assessment Day results, are there any changes <u>needed to</u> or <u>desired for</u> the Program Guide?
- Please Review:
  - Program Information
  - General Education Course Selections (if applicable)
  - Program Course Catalog Information
  - Program of Study

## **Program Guides – Information Review**

- Mission statement
  - Does it accurately state the purpose and goals of the program?
- Description

–Does it clearly portray the nature of the program and any unique characteristics (i.e. embedded certificates, industry certifications, program accreditations, etc.)?

## Program Guides – General Ed. Review

- General Education Courses (if applicable)
  - Are the selection of courses aligned with the academic knowledge students need to be successful in the related field(s)/occupations?
    - Must be a minimum of 15 credit hours for A.S. programs (F.A.C. <u>6A-10.024</u>)
    - Must include ENC1101 and a Math Core course
  - Do the selection of courses allow for seamless transition to the Baccalaureate level (if applicable)?

### Program Guides – Course Reqs. Review

- Program Specific Course Requirements
  - –Are the courses relevant to the academic and technical skills required in the related field(s)/occupation(s)?
  - Are there any required courses offered by another department? If so, consult with that department on upcoming changes (if any).
  - –Are there any courses that have not been offered in over 5 years?

## Program Guides – Course Info. Review

- Program Specific Course Catalog Information
  - -Is the course description accurate?
  - -Are the course prefix, number and/or title relevant?
  - -Are the term offerings up-to-date?
  - Are the prerequisite and corequisite course assignments appropriate to what students need to know to be successful in the requisite (required) course?

## Program Guide – Program of Study Review

### Program of Study

- Is the sequence of courses structured from foundational to advanced content, as appropriate?
- -Does the sequence align with course, term offerings?
- Does the sequence align with course, prerequisite/corequisite assignments?
- –Are there any special notes/information missing, incorrect or desired?