ASSESSMENT DAY

College of Arts and Sciences School of Mathematics November 8, 2019 Strengths

Challenges

Recommendations

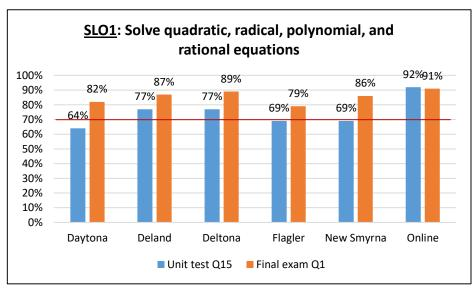
Academic Assessment

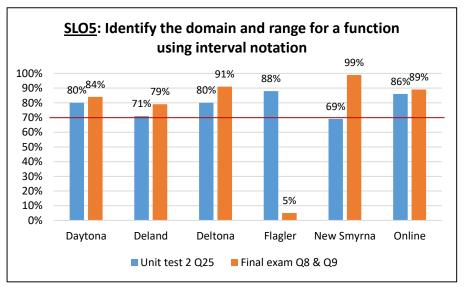
	LEVEL	FOCUS	CONDUCTED BY	FREQUENCY
Academic Success Committee	Program	Quality of assessment practices	Committee of peers	Years 1 & 2
Instructional Program Review	Program / Cluster	 Enrollment, retention, completion Industry certifications and job placement Program budget and staffing Advisory committees Curriculum changes 	Committee of peers	Year 3
Assessment Day	Course/ Program	 Enrollment by demographics Graduation and retention Average class size Course success rate Placement rate SLOs, PLOs and ILOs 	Program Chair and Faculty	Years 1, 2, 3

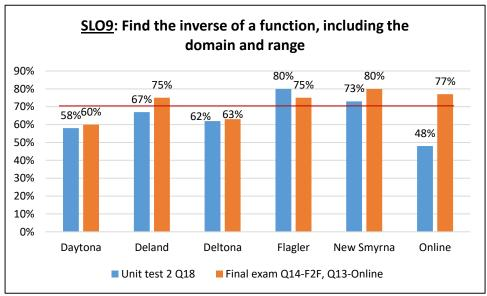
Last Assessment Day – Action Items

School of Mathematics (11/30/2018):

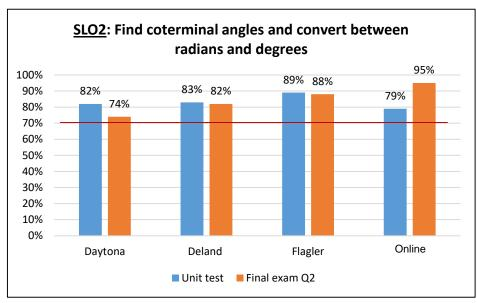
- Faculty participation and curriculum alignment
- Cross training
- Submit hospitality request at budget time
- SLS contextualized assignment coordinated with office hours visit
- Proctoring (able to, funds?) exams for online courses
- Review the communication e-mails regarding dropped students

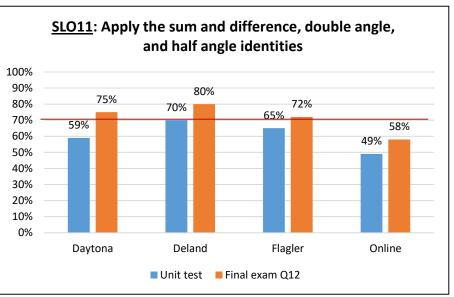







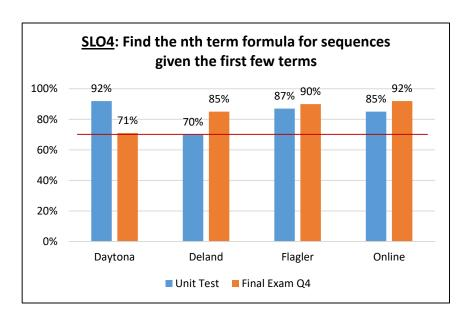
Success Rate 2018-2019: 69%

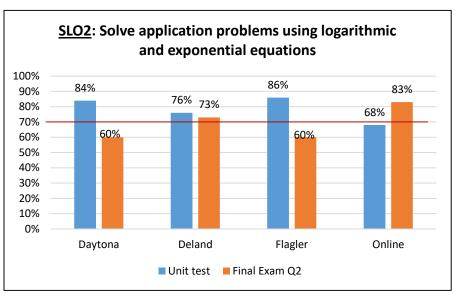


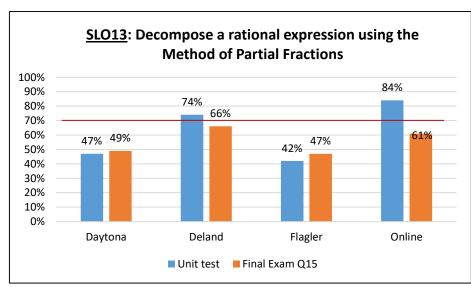




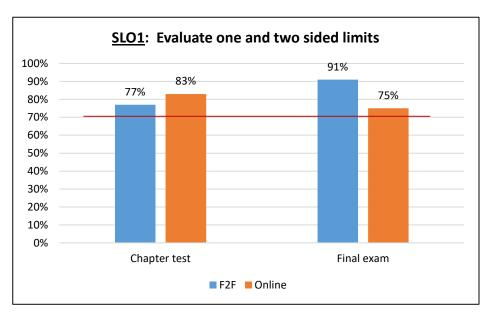
Success Rate 2018-2019: 65%

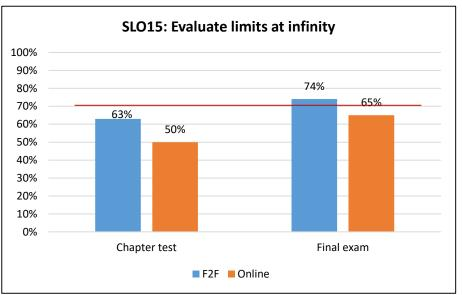


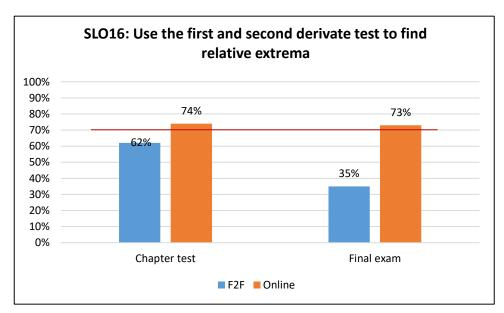






Success Rate 2018-2019: 75%

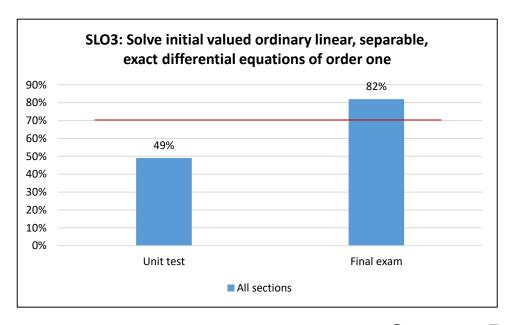




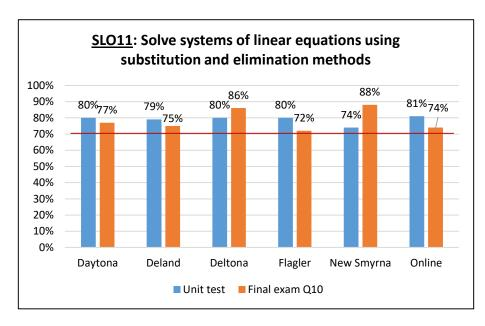


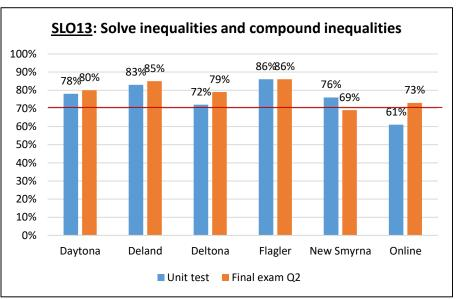


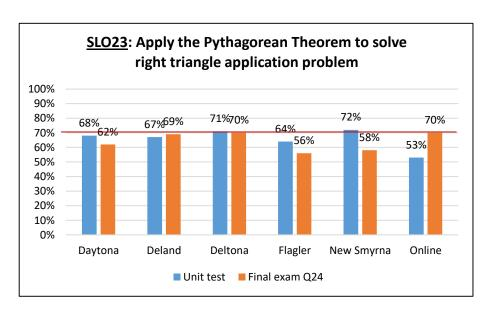




Success Rate 2018-2019: 70%

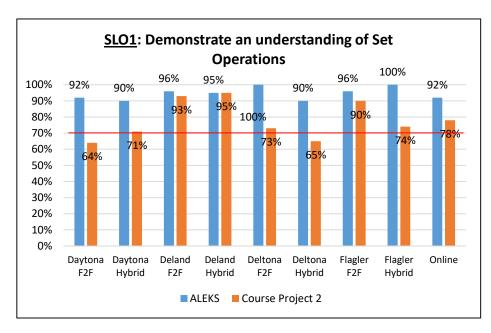


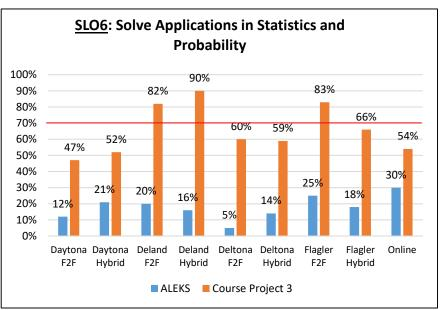


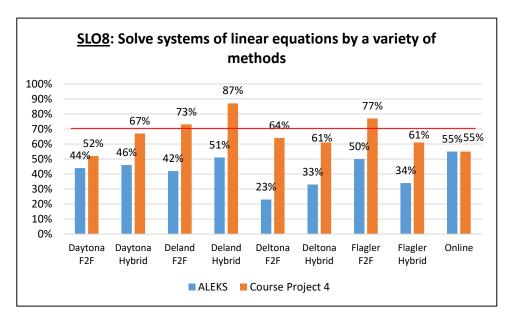


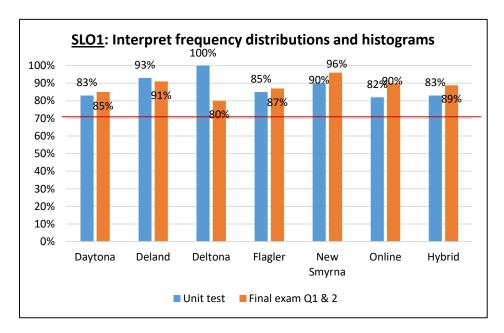
Success Rate 2018-2019: 70%

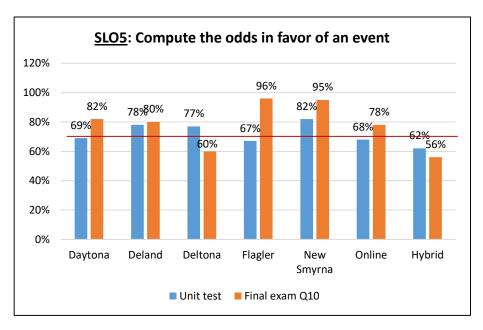
Course Assessment Data - MGF2106

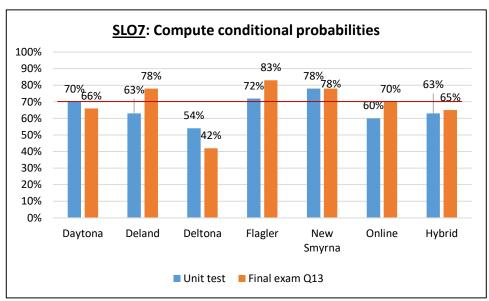


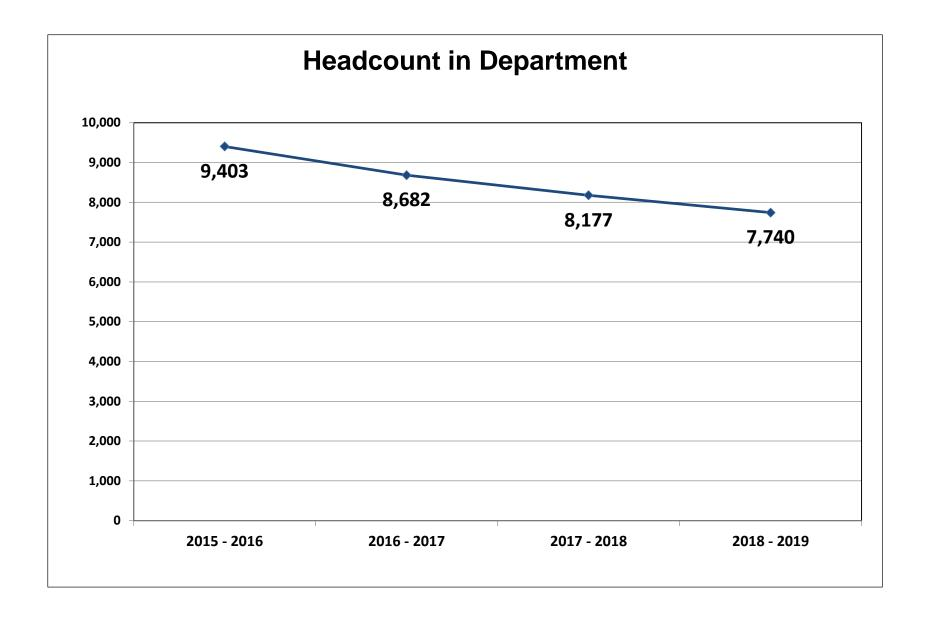












Dual Enrollment count for 2018-2019: 842

Course Success Rates

Course	2015	-2016	2016	-2017	2017	-2018	2018	-2019
Course	Attempted	% Successful	Attempted	% Successful	Attempted	% Successful	Attempted	% Successfu
MAT0018C	493	76%	393	69%	306	70%	261	73%
MAT0022	9	78%						
MAT0028C	1219	68%	799	65%	548	70%	506	67%
MAT0055L*			187	46%	138	64%	59	59%
MAT0056L	83	94%	67	96%	110	91%	71	92%
MAT1033	1780	70%	1,729	67%	1,643	65%	1434	70%
MAT1033A	294	63%	194	57%	141	65%	67	66%
MAC1105	2787	68%	2,466	69%	2,389	72%	2426	69%
MAC1114	666	69%	709	65%	806	68%	701	65%
MAC1140	660	74%	659	69%	732	72%	677	75%
STA2023	2,105	77%	2,116	75%	1,914	81%	1924	75%
MGF2106	2,402	77%	2,176	76%	1,944	70%	1846	74%
MGF2107	496	76%	603	65%	574	66%	461	72%
MAC2233	98	79%	86	72%	91	66%	118	68%
MAC2311C	260	69%	316	67%	287	71%	302	68%
MAC2312C	137	68%	142	72%	124	67%	116	70%
MAC2313C	73	64%	68	59%	75	72%	46	52%
MAP2302C	41	85%	44	89%	34	97%	30	70%
MAS3105	10	70%	5	100%	5	100%	4	100%
MAS3301	1	100%	4	75%	6	50%	6	83%
MAP3401	13	62%						
MAS4203	5	20%	10	90%	6	50%	5	100%
MHF4404	10	80%			8	88%	4	100%
MTG4212	5	100%	7	100%	3	100%	4	100%
STA4024	4	75%	5	80%	6	83%	2	100%
Total	13,945	72.01%	12,785	70%	11,890	71%	11,070	71%

Course Success Rates by Campus – Multiple Campuses Only (1 of 2)

Course	Compus	2015	5-2016	2016	5-2017	2017	7-2018	2018	-2019
Course	Campus	Attempted	% Successful						
	Daytona	1022	66%	880	68%	764	70%	753	64%
	Deland	358	80%	309	79%	287	86%	260	79%
MAC1105	Deltona	161	73%	148	68%	131	77%	111	63%
	Flagler/Palm Cst	269	66%	273	71%	265	69%	255	78%
	New Smyrna Beach	168	89%	134	87%	96	80%	104	78%
	Daytona	244	63%	301	61%	298	59%	237	54%
MAC1114	Deland	114	66%	101	62%	126	78%	100	75%
	Flagler/Palm Cst	39	56%	33	48%	49	55%	40	38%
	Daytona	311	69%	314	68%	289	71%	257	70%
MAC1140	Deland	116	75%	100	71%	120	70%	87	79%
	Flagler/Palm Cst	23	70%	43	65%	38	58%	48	67%
NAA C2244 C	Daytona							208	66%
MAC2311C	Deland							20	50%
	Daytona	273	73%	197	63%	168	66%	136	76%
	Deland	42	81%	57	81%	31	81%	26	69%
MAT0018C	Deltona	89	76%	70	77%	46	70%	43	67%
	Flagler/Palm Cst	48	81%	47	72%	49	76%	36	72%
	New Smyrna Beach	41	85%	22	55%	12	75%	20	70%
	Daytona	609	68%	317	60%	238	63%	201	64%
	Deland	150	65%	161	75%	88	67%	79	67%
MAT0028C	Deltona	185	66%	148	65%	115	77%	123	64%
	Flagler/Palm Cst	193	67%	126	75%	75	80%	69	80%
	New Smyrna Beach	82	70%	47	51%	32	75%	34	74%

Course Success Rates by Campus – Multiple Campuses Only (2 of 2)

			_	_	_	_			_
Course	Compus	2015	-2016	2016	-2017	2017	-2018	2018	-2019
Course	Campus	Attempted	% Successful						
	Daytona			113	42%	84	61%	34	50%
MAT0055L	Deland			34	47%	14	86%	13	77%
WAIUUSSL	Flagler/Palm Cst			26	42%	20	70%	12	67%
	New Smyrna Beach			14	86%	20	60%		
	Daytona	41	95%	25	100%	70	91%	43	91%
	Deland	8	88%	2	100%	15	73%	14	93%
MAT0056L	Deltona	14	93%			11	100%	4	100%
	Flagler/Palm Cst	11	100%			4	100%	7	100%
	New Smyrna Beach	9	89%	1	100%	10	100%	3	67%
	Daytona	611	69%	601	66%	522	64%	462	65%
	Deland	237	77%	163	71%	168	71%	123	76%
MAT1033	Deltona	108	74%	133	66%	143	63%	105	67%
	Flagler/Palm Cst	171	61%	193	55%	149	48%	132	78%
	New Smyrna Beach	92	82%	57	93%	49	88%	41	71%
	Daytona	168	59%	119	53%	85	61%	36	50%
	Deland	37	70%	35	49%	16	88%	16	100%
MAT1033A	Deltona	16	81%						
	Flagler/Palm Cst	39	56%	26	69%	20	70%	15	67%
	New Smyrna Beach	34	74%	14	93%	20	60%		
	Daytona	829	77%	767	73%	685	69%	598	73%
	Deland	149	85%	170	82%	144	75%	142	77%
MGF2106	Deltona	77	77%	113	78%	105	72%	71	73%
	Flagler/Palm Cst	70	73%	45	76%	61	77%	85	74%
	New Smyrna Beach	81	86%	70	79%	63	83%	64	80%
1050405	Daytona	130	84%	201	70%	140	74%	111	68%
MGF2107	Flagler/Palm Cst	27	74%	44	70%	49	65%	41	83%
	Daytona	615	77%	630	77%	570	85%	544	78%
	Deland	261	90%	252	82%	243	87%	200	84%
STA2023	Deltona	86	73%	70	86%	53	96%	37	76%
	Flagler/Palm Cst	98	78%	101	79%	108	81%	111	77%
	New Smyrna Beach	129	91%	112	94%	102	90%	58	91%

School Course Success Rate by Campus – Overall

Compus	2016	6-2017	2017	7-2018	2018-2019		
Campus	Attempted	% Successful	Attempted	% Successful	Attempted	% Successful	
Daytona	5,025	68%	4,425	70%	3875	68%	
Deland	1,384	75%	1,252	79%	1,080	78%	
Deltona	682	71%	604	75%	494	67%	
Flagler/Palm Cst	957	68%	887	68%	851	75%	
New Smyrna Beach	471	83%	404	82%	324	79%	
Online			4,318	70%	4,446	72%	
Total	8,519*	70%	11,890	71%	11,070	71%	

^{*} Online success rate not included in the total

Course Success Rate By Instructional Method – Multiple Methods Only

		2015	2016	201/	2017	2017	2010	2010	2010
Course	IM		5-2016		6-2017		-2018		-2019
						<u>_</u>	% Successful		
	Hybrid	75	71%	153	69%	140	75%	113	65%
MAC1105	Lecture	1,903	71%	1,591	72%	1403	74%	1370	70%
	Online	809	62%	722	62%	846	68%	943	67%
	Hybrid	33	42%						
MAC1114	Lecture	364	65%	435	60%	473	64%	377	58%
	Online	269	78%	274	72%	333	74%	324	74%
NA A C1 1 4 O	Lecture	450	70%	457	68%	447	69%	392	72%
MAC1140	Online	210	80%	202	73%	285	76%	285	79%
	Lecture	41	83%	36	72%	35	69%	38	66%
MAC2233	Online	57	75%	50	72%	56	64%	80	69%
	Lecture			239	67%	210	67%	228	64%
MAC2311C	Online			77	68%	77	81%	74	77%
	Lecture	1,219	71%	1,147	66%	1031	64%	863	69%
MAT1033	Online	561	68%	582	67%	612	67%	571	71%
	Hybrid	325	74%	725	73%	701	67%	592	72%
MGF2106	Lecture	881	80%	440	79%	357	79%	368	76%
	Online	1,196	75%	1,011	76%	886	69%	886	74%
	Hybrid					23	61%	31	84%
MGF2107	Lecture	157	82%	245	70%	166	73%	121	69%
	Online	339	73%	358	61%	385	63%	309	72%
	Hybrid			102	72%	196	84%	211	71%
STA2023	Lecture	1,189	81%	1,063	81%	880	86%	739	82%
	Online	916	71%	951	69%	838	74%	974	71%
	Hybrid		82%		81%		83%		82%
DSC	Lecture		80%		81%		83%		83%
	Online		78%		76%		78%		80%

School Course Success Rate by Instructional Method – Overall

	2016	5-2017	2017	7-2018	2018-2019		
Campus	Attempted	% Successful	Attempted	% Successful	Attempted	% Successful	
Online	4,266	69%	4,318	70%	4,446	72%	
Lecture	7,539	70%	6512	72%	5,677	71%	
Hybrid	980	72%	1,060	71%	947	71%	
Total	12,785	70%	11,890	71%	11,070	71%	

Course Success Rates- Multiple Sessions or Sub-sessions Only (1 of 3)

				-	_		_			
Course	Sossion	Sub-session	2015	5-2016	2016	5-2017	201	7-2018	2018	-2019
Course	Session	Sub-session	Attempted	% Successful						
		A term	49	84%	106	73%	141	75%	48	71%
	FA	B term	52	44%	89	56%	136	63%	121	66%
		Full term	1,165	71%	977	72%	913	74%	903	70%
MAC1105		A term	133	77%	109	81%	74	73%	97	77%
	SP	B term	73	56%	63	59%	68	66%	76	54%
		Full term	949	62%	819	66%	730	70%	802	66%
	SU	Full term	366	74%	303	69%	327	76%	379	72%
	FA	Full term	246	70%	267	63%	304	67%	278	64%
MAC1114	SP	Full term	279	68%	304	62%	362	66%	273	63%
	SU	Full term	141	71%	138	75%	140	76%	150	72%
	FA	Full term	237	75%	283	69%	302	74%	251	70%
MAC1140	SP	Full term	298	69%	259	68%	300	70%	292	77%
	SU	Full term	125	82%	117	76%	130	72%	134	78%
	FA	Full term	36	72%	32	78%	25	72%	40	55%
MAC2233	SP	Full term	39	85%	27	67%	40	53%	45	78%
	SU	Full term	23	78%	27	70%	26	81%	33	70%
	FA	Full term	118	74%	131	60%	111	63%	113	61%
MAC2311C	SP	Full term	100	60%	112	76%	126	75%	130	69%
	SU	Full term	42	79%	73	68%	50	76%	59	76%
	FA	Full term	40	70%	55	76%	49	59%	42	69%
MAC2312C	SP	Full term	69	62%	53	58%	51	63%	54	69%
	SU	Full term	28	79%	34	85%	24	92%	20	75%
	FA	Full term	30	73%	20	50%	30	70%	19	37%
MAC2313C	SP	Full term	20	40%	28	57%	32	72%	13	69%
	SU	Full term	23	74%	20	70%	13	77%	14	57%
	FA	Full term	20	80%	23	87%	23	100%	9	56%
MAP2302C	SP	Full term	21	90%	21	90%	11	91%	8	75%
	SU	Full term							13	77%

Course Success Rates- Multiple Sessions or Sub-sessions Only (2 of 3)

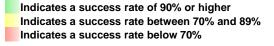
Course	Sociar	n Subsession	201	5-2016	201	6-2017	201	7-2018	2018	-2019
Course	Session	1 Subsession	Attempted	% Successful	Attempted	% Successful	Attempted	% Successful	Attempted	% Successfu
		A term	129	80%	111	68%	78	65%	57	68%
	FA	B term	26	73%	18	83%	17	65%	17	76%
		Full term	107	73%	71	66%	66	70%	68	76%
MAT0018C		A term	58	81%	44	70%	25	92%	25	80%
	SP	B term	30	67%	20	65%	13	38%	8	88%
		Full term	81	69%	64	67%	57	70%	60	67%
	SU	Full term	62	84%	65	69%	50	76%	26	73%
		A term	199	73%	97	69%	55	73%	33	67%
	FA	B term	226	69%	130	61%	86	65%	87	63%
		Full term	257	67%	203	63%	142	63%	130	65%
MAT0028C		A term	65	71%	26	69%	31	68%	28	75%
	SP	B term	110	72%	68	63%	43	72%	46	61%
		Full term	210	66%	137	64%	102	73%	121	69%
	SU	Full term	152	57%	138	74%	89	78%	61	77%
	FA	Full term			131	60%	107	68%	46	65%
MAT0055L	SP	Full term			56	14%	31	52%	13	38%
	FA	Full term	47	96%	39	92%	61	85%	33	88%
MAT0056L	SP	Full term	35	91%	19	100%	31	97%	22	100%
	SU	Full term	1	100%	9	100%	18	100%	16	88%
		A term	27	85%	87	83%	99	76%	94	77%
	FA	B term	106	62%	145	63%	128	64%	40	55%
		Full term	853	73%	692	66%	704	62%	690	71%
MAT1033		A term	35	69%	79	77%	52	85%	45	78%
		B term	57	67%	47	53%	38	68%	41	76%
		Full term	487	64%	478	62%	455	61%	383	64%
	SU	Full term	215	73%	201	76%	167	75%	141	78%

Course Success Rates- Multiple Sessions or Sub-sessions Only (3 of 3)

Course	Cossion	Sub-session	2019	5-2016	2016	5-2017	2017	-2018	2018	-2019
Course	Session	Sub-session	Attempted	% Successful						
MAT1033A	FA	Full term	217	65%	138	59%	109	69%	54	72%
IVIAI 1055A	SP	Full term	77	56%	56	52%	32	53%	13	38%
		A term	30	90%	30	80%	26	88%	29	86%
	FA	B term	275	73%	179	71%	128	76%	145	70%
		Full term	819	79%	907	76%	758	69%	719	71%
MGF2106		A term	36	89%	639	73%	47	74%	76	88%
	SP	B term	146	75%	50	76%	125	65%	68	65%
	32	Full term	829	74%	105	70%	612	67%	541	75%
	SU	Full term	267	82%	266	84%	248	79%	268	80%
	ГΛ	B term					45	76%	40	78%
	FA	Full term	208	81%	260	63%	192	70%	160	67%
MGF2107	SP	B term					41	59%	43	74%
	2h	Full term	203	70%	231	65%	198	58%	150	73%
	SU	Full term	85	75%	69	75%	98	70%	68	76%
		A term			88	80%	105	79%	77	84%
	FA	B term	112	82%	72	61%	40	65%	57	67%
		Full term	705	77%	624	72%	640	81%	647	73%
STA2023		A term	104	87%	97	93%	94	88%	37	73%
	SP	B term	51	57%	93	66%	82	76%	135	79%
		Full term	752	74%	732	76%	616	80%	587	76%
	SU	Full term	381	80%	410	78%	337	82%	384	77%

School Course Success Rate by Session or Sub-session – Overall

		2016	-2017	2017	7-2018	2018	3-2019	
Session	Sub-session	Attempted	% Successful	Attempted	% Successful	Attempted	% Successful	
	A term	519	74%	504	75%	338	76%	
Fall	B Term	667	63%	580	68%	507	67%	
	Full term	4,833	70%	4,548	71%	4,213	70%	
	A term	405	80%	323	80%	308	80%	
Spring	B Term	439	63%	410	67%	417	70%	
	Full term	4,045	68%	3,805	69%	,3517	70%	
Summer	All term	1,877	76%	1,720	77%	1,770	76%	
	Total	12,785	70%	11,890	71%	11,070	71%	



Course Success Rate By Race/Ethnicity (1 of 3)

Course and	2017-18	# Students	2018-19
Race/Ethnicity	Success Rate	Enrolled	Success Rate
MAC1105		2,426	69%
American Indian/Alas	60%	2	50%
Asian	84%	61	72%
Black	58%	271	56%
Hispanic/Latino	68%	435	66%
Native Hawaiian/Paci	50%	1	100%
Two or More Races	73%	96	67%
Unknown	75%	60	75%
White	75%	1,500	72%
MAC1114		701	65%
American Indian/Alas	50%	1	0%
Asian	62%	23	70%
Black	56%	60	47%
Hispanic/Latino	66%	126	67%
Two or More Races	60%	35	54%
Unknown	85%	10	70%
White	71%	446	68%
MAC1140		677	75%
American Indian/Alas		1	100%
Asian	86%	25	80%
Black	54%	51	65%
Hispanic/Latino	73%	115	71%
Native Hawaiian/Paci		1	0%
Two or More Races	65%	22	82%
Unknown	85%	11	82%
White	73%	451	76%
MAC2233		118	68%
Asian	67%	9	78%
Black	0%	12	58%
Hispanic/Latino	61%	10	80%
Two or More Races	50%	1	0%
Unknown	100%	2	100%
White	71%	84	67%

		-		
Course and	2017-18	# Students	2018-19	
Race/Ethnicity	Success Rate	Enrolled	Success Rate	
MAC2311C		302	68%	
Asian	69%	15	80%	
Black	47%	22	59%	
Hispanic/Latino	65%	66	64%	
Two or More Races	90%	15	67%	
Unknown	67%	4	100%	
White	73%	180	68%	
MAC2312C		116	70%	
Asian	75%	6	50%	
Black	57%	9	44%	
Hispanic/Latino	81%	18	83%	
Two or More Races	50%	5	80%	
Unknown	100%	4	25%	
White	63%	74	73%	
MAC2313C		46	52%	
Asian	56%	2	100%	
Black	100%	4	50%	
Hispanic/Latino	70%	10	30%	
Two or More Races	33%	1	0%	
White	79%	29	59%	
MAP2302C		30	70%	
Asian	100%	1	100%	
Black	100%	3	100%	
Hispanic/Latino	100%	5	60%	
White	100%	21	67%	
MAS3105		4	100%	
Black		1	100%	
White	100%	3	100%	
MAS3301		6	83%	
Hispanic/Latino	50%	2	100%	
White	50%	4	75%	
MAS4203		5	100%	
Hispanic/Latino	0%	2	100%	
White	75%	3	100%	

Course Success Rate By Race/Ethnicity (2 of 3)

Course and	2017-18	# Students	2018-19	
Race/Ethnicity	Success Rate	Enrolled	Success Rate	
MAT0018C		261	73%	
Asian	100%	4	75%	
Black	52%	47	74%	
Hispanic/Latino	80%	59	66%	
Two or More Races	64%	12	75%	
Unknown	80%	4	75%	
White	72%	135	75%	
MAT0028C		506	67%	
American Indian/Alas	100%	1	0%	
Asian	79%	7	71%	
Black	63%	78	68%	
Hispanic/Latino	71%	128	63%	
Native Hawaiian/Paci	100%	1	100%	
Two or More Races	65%	20	75%	
Unknown	70%	10	80%	
White	70%	261	68%	
MAT0055L		59	59%	
Black	39%	10	50%	
Hispanic/Latino	77%	20	60%	
Two or More Races	60%	2	0%	
Unknown	50%	1	100%	
White	68%	26	65%	
MAT0056L		71	92%	
Black	91%	15	100%	
Hispanic/Latino	91%	14	93%	
Two or More Races	75%	3	33%	
Unknown	100%	1	100%	
White	91%	38	92%	

Course and	2017-18	# Students	2018-19
Race/Ethnicity	Success Rate	Enrolled	Success Rate
MAT1033		1,434	70%
American Indian/Alas	100%	4	50%
Asian	73%	30	67%
Black	47%	211	58%
Hispanic/Latino	66%	277	71%
Native Hawaiian/Paci	100%	6	50%
Two or More Races	55%	61	56%
Unknown	81%	33	73%
White	70%	812	74%
MAT1033A		67	66%
American Indian/Alas	0%	1	100%
Black	39%	10	50%
Hispanic/Latino	77%	24	63%
Two or More Races	60%	3	33%
Unknown	50%	1	100%
White	69%	28	75%
MGF2106		1,846	74%
American Indian/Alas	100%	1	0%
Asian	78%	14	93%
Black	56%	306	60%
Hispanic/Latino	70%	381	72%
Native Hawaiian/Paci	100%	3	100%
Two or More Races	68%	77	66%
Unknown	56%	29	76%
White	75%	1,035	79%
MGF2107		461	72%
American Indian/Alas	100%	2	50%
Asian	50%	3	100%
Black	56%	82	67%
Hispanic/Latino	79%	77	61%
Native Hawaiian/Paci		1	100%
Two or More Races	59%	17	88%
Unknown	58%	2	50%
White	66%	277	75%

Indicates a success rate of 90% or higher Indicates a success rate between 70% and 89% Indicates a success rate below 70%

Course Success Rate By Race/Ethnicity (3 of 3)

Commend Book /Fills 121	2017-18	# Students	2018-19
Course and Race/Ethnicity	Success Rate	Enrolled	Success Rate
MHF4404		4	100%
Hispanic/Latino	100%	2	100%
White	80%	2	100%
MTG4212		4	100%
Hispanic/Latino	100%	2	100%
White	100%	2	100%
STA2023		1,924	75%
American Indian/Alas	100%	3	67%
Asian	88%	57	77%
Black	71%	210	67%
Hispanic/Latino	77%	322	68%
Native Hawaiian/Paci	60%	1	100%
Two or More Races	79%	79	75%
Unknown	76%	54	85%
White	84%	1,198	78%
STA4024		2	100%
Hispanic/Latino		1	100%
White	83%	1	100%
Grand Total		11,070	71%

Overall Success Rate By Race/Ethnicity

Course and Race/Ethnicity	# Students Enrolled	Success Rate
American Indian/Alas	16	50%
Asian	257	75%
Black	1,402	61%
Hispanic/Latino	2,096	68%
Native Hawaiian/Paci	14	71%
Two or More Races	449	67%
Unknown	226	77%
White	6,610	74%
Grand Total	11,070	71%

Course Success Rates for Guaranteed Sections

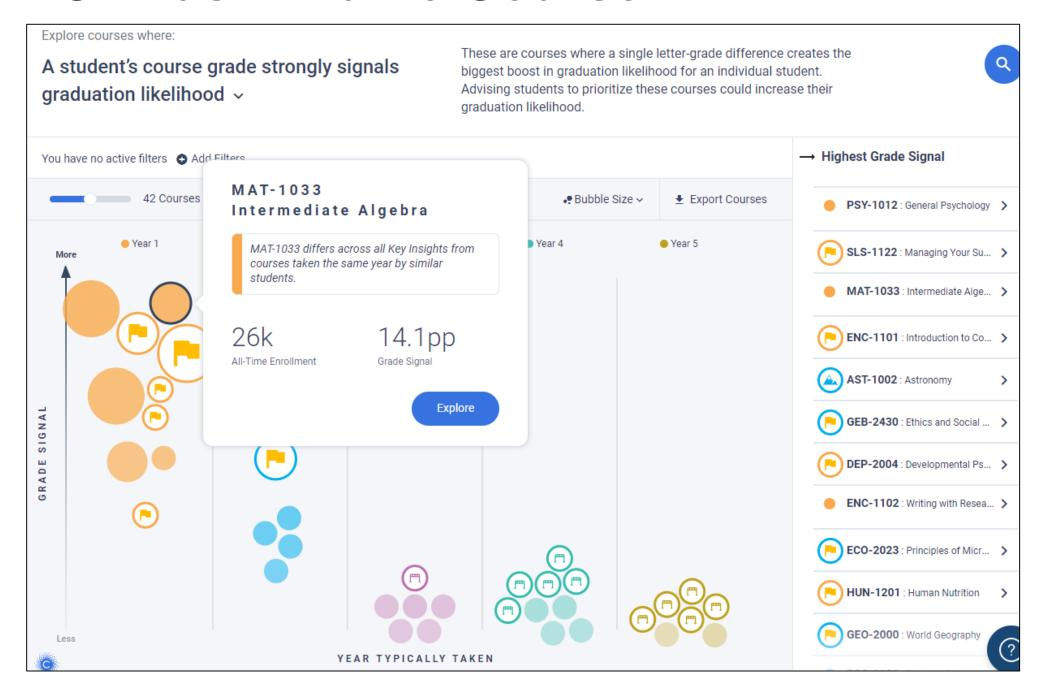
Course		5-2017 % Successful	16-17 Overall	2017-2018 Attempted % Successful		17-18 Overall Attempted % Successful			18-19 Overall
MAC1105	60	85%	69%	76	86%	72%			
MAT1033	80	66%	67%	89	64%	65%			
MGF2106	117	69%	76%	124	76%	70%	123	77%	74%
STA2023	63	97%	75%	136	89%	81%	92	89%	75%
Total	320	77%		425	79%		215	82%	

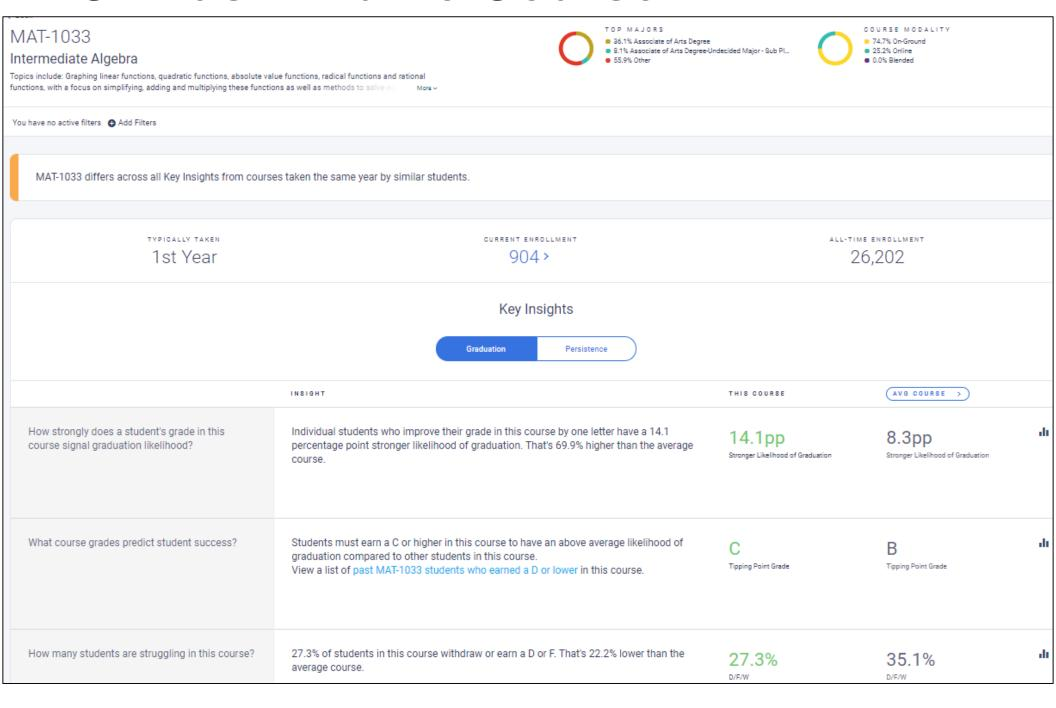
Course Success Rates for Dual Enrolled Students

Course	2017-2018		2017-2018	2018	2018-2019	
Course	Attempted	% Successful	Overall	Attempted	% Successful	Overall
MAC1105	391	91%	72%	495	89%	69%
MAC1114	66	85%	68%	118	78%	65%
MAC1140	70	91%	72%	125	90%	75%
MAC2233	3	67%	66%	9	89%	68%
MAC2311C	13	85%	71%	29	86%	68%
MAC2312C	4	75%	67%	10	90%	70%
MAC2313C	2	50%	72%	5	60%	52%
MAP2302C	1	100%	97%	2	100%	70%
MAS3105				1	100%	100%
MAT1033	199	90%	65%	212	92%	70%
MGF2106	21	95%	70%	59	95%	74%
MGF2107	6	83%	66%	9	100%	72%
STA2023	129	96%	81%	216	93%	75%
Grand Total	905	91%		1290	90%	

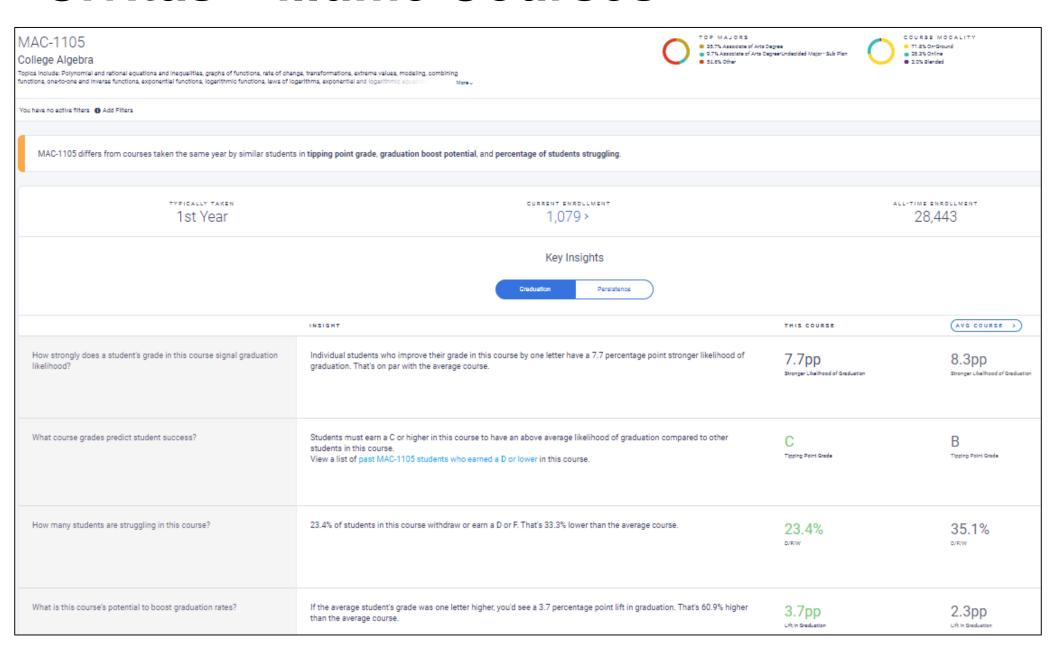
Special Data Request Success Rates for Dual Enrolled Students by Campus

Course	2018-2019			
Course	Attempted	% Successful		
Daytona	348	88%		
Deltona	39	97%		
DeLand	180	93%		
Flagler	189	88%		
New Smyrna Beach	62	97%		
Online	472	89%		
Grand Total	1,290	90%		









Explore courses where: These are courses where a single letter-grade difference creates the A student's course grade strongly signals biggest boost in graduation likelihood for an individual student. Advising students to prioritize these courses could increase their graduation likelihood > graduation likelihood. → Highest Grade Signal You have no active fi MGF-2106 Survey in Mathematics Bubble Size > PSY-1012: General Psychology > MGF-2106 differs from courses taken the same year by similar students in tipping point grade. Year 4 Year 5 graduation boost potential, and percentage of SLS-1122: Managing Your Su... > students struggling. MAT-1033 : Intermediate Alge... > 13k 7.8pp ENC-1101: Introduction to Co... > All-Time Enrollment AST-1002: Astronomy Explore SIGNAL GEB-2430 : Ethics and Social ... > DEP-2004: Developmental Ps... > ENC-1102: Writing with Resea... > ECO-2023 : Principles of Micr... > HUN-1201: Human Nutrition GEO-2000: World Geography

