ASSESSMENT DAY

College of Arts and Sciences School of Photography March 6, 2019 Strengths

Challenges

Recommendations

Academic Assessment

	LEVEL	FOCUS	CONDUCTED BY	FREQUENCY
Academic Success Committee	Program	Quality of assessment practices	Committee of peers	Years 1 & 2
Instructional Program Review	Program / Cluster	 Enrollment, retention, completion Industry certifications and job placement Program budget and staffing Advisory committees Curriculum changes 	Committee of peers	Year 3
Assessment Day	Course/ Program	 Enrollment by demographics Graduation and retention Average class size Course success rate Placement rate SLOs, PLOs and ILOs 	Program Chair and Faculty	Years 1, 2, 3

Programs

223100 - Interactive Media Production

207500 - Photographic Technology

Last Assessment Day – Action Items

Last Assessment Day: 11/30/2017

School of Photography:

- Search committee to hire faculty for Interactive Media (this was also mentioned in the IPR report);
- Finish revising curriculum for Interactive Media;
- Start reviewing the Photography curriculum;
- Create curriculum map;
- Look at foundation courses and capstone course;
- Set Prereq for DIG2500;
- Tutors for Adobe Illustrator and Design through Perkins;
- Identify opportunities for training;
- Participate in a Cross training once per semester;
- Look at new ways to bring students together;
- Explore honor student's programs;
- Look into the FNs & Ws;

For Institutional Effectiveness:

- Send 2014 cohort list for Graduation;
- Send list of 16-17 Photography graduates

Photographic Technology #2075 Program Learning Outcomes

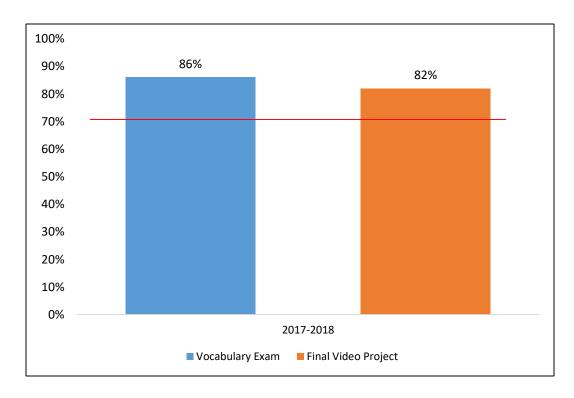
<u>**PLO1**</u>: Competency in the creative process and critical thinking to effectively resolve technical and aesthetic issues within the field of photography.

<u>PLO2:</u> Effectively communicate with clients and peers as individuals or groups/creative teams within the field of photography.

<u>PLO3:</u> Demonstrate the ability to apply knowledge of multi-cultural concerns and aesthetic concepts as it relates to the use of photography to address ethical, legal, societal and cultural concerns;

<u>PLO4:</u> Demonstrate an understanding of information and technical literacy; in the use of the Internet for information gathering and research; effectively utilize digital editing software.

Assessment Data 2017-2018 Photographic Technology #2075



PLO2: Effectively communicate with clients and peers as individuals or groups/creative teams within the field of photography. *Target: 70% of students achieving 70% or higher.*

Interactive Media Production #2231 Program Learning Outcomes

Graduates of the program will be able to:

<u>PO1</u>: Identify the information needs of various audiences across various media.

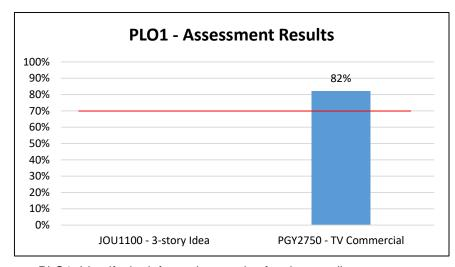
<u>PO2</u>: Demonstrate the ability to gather and evaluate appropriate information and assets to create multi-media projects.

<u>PO3</u>: Demonstrate proficiency in writing and reportage, still photography, video, audio and web creation, design and analytics.

<u>PO4</u>: Create finished multi-media communications projects incorporating still photographs, video, audio, web design and publishing, reportage, feature and technical writing.

PO5: Demonstrate professional interpersonal and business communications skills.

Assessment Data 2017-2018 Interactive Media Production #2231




PLO1: Identify the information needs of various audiences across various media. *Target: 70% of students achieving 70% or higher*

	PLO2 - Assessr	nent Results	
100% —			
90% —			82%
80% —			
70%			
60% —			
50% —			
40% —			
30% —			
20% —			
10% —			
0% —			
	JOU1100 - 3-story Idea	PGY2750 - 1	TV Commercial

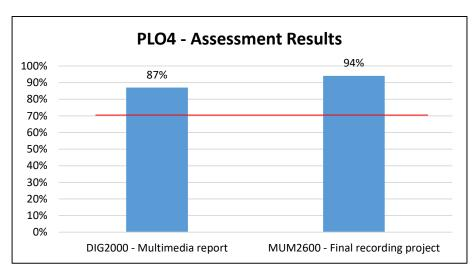
PO2: Demonstrate the ability to gather and evaluate appropriate information and assets to create multi-media projects. *Target: 70% of students achieving 70% or higher*

Spring 2018	Pre-test	Post-test
Minimum	5	5
Maximum	17	20
Biggest gain	7	7

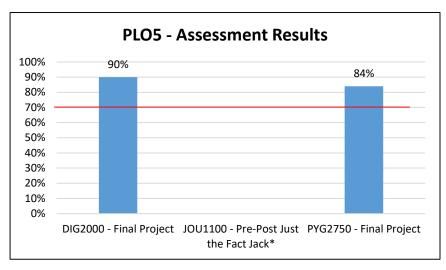


PLO3: Demonstrate proficiency in writing and reportage, still photography, video, audio and web creation, design and analytics. *Target: 70% of students achieving 70% or higher*

Assessment Data 2017-2018 Interactive Media Production #2231



PLO4: Create finished multi-media communications projects incorporating still photographs, video, audio, web design and publishing, reportage, feature and technical writing. *Target: 70% of students achieving 70% or higher*



PO5: Demonstrate professional interpersonal and business communications skills. *Target: 70% of students achieving 70% or higher*

Spring 2018	Pre-test	Post-test
Minimum	5	5
Maximum	17	20
Biggest gain	7	7

Assessment Data 2017-2018 Program vs. Institutional Learning Outcomes

Program	Critical/ Creative Thinking	Communication	Cultural Literacy	Information and Technical Literacy
2075 - Photographic Technology	No report	82%-87%	No report	No report
2231 - Interactive Media Production	87%-94%	84%-88%	82%-94%	87%-94%

Assessment Data 2016-2017 Program vs. Institutional Learning Outcomes

Program	Critical/ Creative Thinking	Communication	Cultural Literacy	Information and Technical Literacy
2075 - Photographic Technology	82%	No report	No report	No report
2231 - Interactive Media Production	87%-94%	70%-74%	80%-94%	87%-94%

Source: School of Education Assessment Reports

Course Success Rates

Major and A	ssociated	2014	l-2015	2015	5-2016	2016	5-2017	2017	7-2018
Courses		Attempted	% Successful						
	PGY1100	67	87%	81	85%	46	83%	38	84%
	PGY1101	60	80%	80	80%	75	79%	66	83%
	PGY1115	50	92%	52	96%	49	88%	59	90%
	PGY1201	55	100%	63	97%	58	98%	47	85%
	PGY1800	78	85%	76	82%	80	88%	72	89%
	PGY1802					86	85%	64	89%
	PGY2000	66	94%	62	82%	62	84%	51	86%
	PGY2107	52	100%	42	95%	46	93%	51	98%
	PGY2210	48	98%	50	94%	48	90%	49	84%
2075-	PGY2216	9	100%						
Photographic	PGY2226								
Technology	PGY2270	36	83%	45	93%	29	90%	46	91%
	PGY2273	29	90%	23	91%	32	94%	51	92%
	PGY2470	13	100%	24	100%	14	100%	9	100%
	PGY2650	47	89%	53	92%	50	96%	48	88%
	PGY2750	53	96%	44	93%	54	85%	64	88%
	PGY2801	54	85%	47	85%	11	82%		
	PGY2806	55	98%	63	92%	59	92%	45	87%
	PGY2905	7	100%						
	PGY2935	27	93%	39	95%	25	96%	8	100%
	PGY2949	1	100%	1	100%				
2231- Interactive	DIG2000	2	100%	47	87%	54	80%	42	76%
interactive Media	DIG2500	3	100%	18	100%	33	67%	34	68%
Production	GRA1543	14	43%	27	52%	16	69%	19	89%

Course Success Rates – Multiple Instructional Method Only

Major and A		Campus	2017 Attempted	7-2018 % Successful
2231 Interactive	D.01/2004	Daytona	15	60%
Interactive Media Production	PGY2801	Online	14	71%

2017-2018

Course Success Rates – Multiple Instructional Method Only

2015-2016

2016-2017

2014-2015

iviajor and	iviajor and Associated			2013		2013 2010		, 201,	2017 2010	
Cou	ırses	IM	Attempted	% Successful						
	DCV111F	DIS					2	100%	2	50%
	PGY1115	Lecture					47	87%	57	91%
2075-	PGY2270	DIS					1	100%		
Photograph		Lecture					28	89%		
ic	PGY2470	DIS					1	100%	4	100%
Technology	PG12470	Lecture					13	100%	5	100%
	PGY2935	DIS			17	100%				
		Lecture			22	91%				
2231	PGY2801	Hybrid			27	93%				
Interactive		Online			20	80%				
Media Production	NANAC1000	Online							14	71%
rioduction	INIINICTOOO	Lecture							15	60%
		Hybrid		84%		82%		81%		82%
DSC		Lecture		78%		80%		81%		83%
		Online		76%		78%		76%		78%

Major and Associated

School Course Success Rate by Instructional Method – Overall

Duaguaga	60,000,000	2017-2018		
Program	Campus	Attempted	2018 % Successful 94% 88% 69% 81% 76%	
2075 - Photographic	IS	17	94%	
Technology	Lecture	751	88%	
	Online	48	69%	
2231 - Interactive Media Production	Lecture	74	81%	
	Hybrid	42	76%	
	Total	932	86%	

Course Success - Multiple Sessions or Sub-sessions Only (1 of 2)

Major, Ass	sociated Co	ours	es and	2014	1-2015	2015	-2016	2016	5-2017	2017	7-2018
Sub-session		Attempted	% Successful								
		FA	B term			13	77%				
	PGY1100	FA	Full term	29	93%	25	88%	10	70%	19	84%
PG111		SP	Full term	25	76%	13	69%	18	78%	19	84%
		SU	Full term	13	92%	30	93%	18	94%		
	PGY1101	FA	Full term	40	88%	47	89%	53	79%	44	89%
	PGTII	SP	Full term	20	65%	33	67%	22	77%	22	73%
		FA	Full term					2	100%	2	50%
	PGY1115	SP	Full term	1	100%						
		SU	Full term	49	92%			47	87%	57	91%
	PGY1201	FA	Full term	16	100%	23	100%	18	100%	18	83%
	PG11201	SP	Full term	39	100%	40	95%	40	98%	29	86%
	PGY1800	FA	Full term	50	88%	50	82%	59	88%	47	89%
2075- Photographic	PG11800	SP	Full term	28	79%	26	81%	21	86%	25	88%
Technology	PGY1802	FA	Full term					62	84%	41	93%
0,	PG11802	SP	Full term					24	88%	23	83%
		FA	Full term	28	93%	23	83%	19	74%	15	67%
	PGY2000	SP	Full term	33	97%	39	82%	43	88%	34	94%
		SU	Full term	5	80%					2	100%
	PGY2107	FA	Full term	23	100%	15	100%	20	95%	20	95%
	FG12107	SP	Full term	29	100%	27	93%	26	92%	31	100%
	PGY2210	FA	Full term	29	97%	31	90%	32	97%	36	86%
		SP	Full term	19	100%	19	100%	16	75%	13	77%
		FA	Full term					28	89%		
	1 312270	SU	Full term					1	100%		
	PGY2273	FA	Full term	16	94%	9	100%	13	100%	29	93%
	FU122/3	SP	Full term	13	85%	14	86%	19	89%	22	91%

Major, A	ssociated C	ourse	es and	2014	-2015	2015	5-2016	2016	5-2017	2017	-2018
Sub-session Sub-session		Attempted	% Successful								
		FA	Full term			9	100%	3	100%	4	100%
	PGY2470	SP	Full term	13	100%	15	100%	10	100%	5	100%
		SU	Full term					1	100%		
		FA	Full term	29	90%	31	94%	32	97%	28	82%
	PGY2650	SP	Full term	18	89%	22	91%	18	94%	20	95%
		SU	Full term								
DCV2750	PGY2750	FA	Full term	24	96%	11	100%	24	92%	25	80%
	PG12/50	SP	Full term	29	97%	33	91%	30	80%	39	92%
2075		FA	Full term	24	83%	31	90%				
2075- Photographic	PGY2801	SP	Full term	13	85%	16	75%				
Photographic Technology		SU	Full term	17	88%			11	82%		
•	DCV2906	FA	Full term	17	100%	25	92%	24	96%	17	94%
PGY2806	PG12806	SP	Full term	38	97%	38	92%	35	89%	28	82%
		FA	B term	1	100%						
	PGY2905	ГА	Full term	3	100%						
	PG12905	SP	Full term	1	100%						
		SU	Full term	2	100%						
		FA	Full term	7	100%	6	100%	7	100%	5	100%
	PGY2935	SP	Full term	17	88%	28	93%	15	93%	1	100%
		SU	Full term	3	100%	5	100%	3	100%	2	100%
		FA	Full term			27	93%	25	80%	19	68%
	DIG2000	SP	Full term			20	80%	17	71%	16	81%
		SU	Full term					12	92%	7	86%
	DICSEGO	FA	Full term					18	67%	19	63%
2231-	DIG2500	SP	Full term					15	67%	15	73%
nteractive	CDA1543	FA	Full term	14	43%	16	44%			19	89%
Media Prod.	GRA1543	SP	Full term			11	64%	16	69%		
	10111100									16	88%
	JOU1100									15	80%
	NANAC4 000									15	60%
	MMC1000									14	71%

School Course Success Rate By Sub-session

	Session and Sub-session		2017-2018	
Program			Attempted % Successfu	
	FA	Full term	350	87%
2075 - Photographic Technology	SP	Full term	311	88%
	SU	Full term	107	92%
	FA	Full term	69	70%
2231 - Interactive Media Production	SP	Full term	88	81%
	SU	Full term	7	86%
Тс	otal		932	86%

Course Success Rates by IM and Sessions/Sub-sessions (1 of 3)

Course, IM and	2017-2018	
Session/Sub-session	Attempted	% Successful
2075 - Photographic Tech.	768	88%
PGY1100	38	84%
Lecture	38	84%
Fall 2017	19	84%
Full term	19	84%
Spring 2018	19	84%
Full term	19	84%
PGY1101	66	83%
Lecture	66	83%
Fall 2017	44	89%
Full term	44	89%
Spring 2018	22	73%
Full term	22	73%
PGY1115	59	90%
IS	2	50%
Fall 2017	2	50%
Full term	2	50%
Lecture	57	91%
Summer 2017	57	91%
PGY1201	47	85%
Lecture	47	85%
Fall 2017	18	83%
Full term	18	83%
Spring 2018	29	86%
Full term	29	86%
PGY1800	72	89%
Lecture	72	89%
Fall 2017	47	89%
Full term	47	89%
Spring 2018	25	88%
Full term	25	88%

Course, IM and	2017-2018	
Session/Sub-session	Attempted	% Successful
2075 - Photographic Tech.	768	88%
PGY1802	64	89%
Lecture	64	89%
Fall 2017	41	93%
Full term	41	93%
Spring 2018	23	83%
Full term	23	83%
PGY2000	51	86%
IS	3	100%
Summer 2017	2	100%
Spring 2018	1	100%
B term	1	100%
Lecture	48	85%
Fall 2017	15	67%
Full term	15	67%
Spring 2018	33	94%
Full term	33	94%
PGY2107	51	98%
Lecture	51	98%
Fall 2017	20	95%
Full term	20	95%
Spring 2018	31	100%
Full term	31	100%
PGY2210	49	84%
Lecture	49	84%
Fall 2017	36	86%
Full term	36	86%
Spring 2018	13	77%
Full term	13	77%
PGY2270	46	91%
Lecture	46	91%
Summer 2017	46	91%

Course Success Rates by IM and Sessions/Sub-sessions (2 of 3)

Course, IM and	2017-2018	
Session/Sub-session	Attempted	% Successful
2075 - Photographic Tech.	768	88%
PGY2273	51	92%
Lecture	51	92%
Fall 2017	29	93%
Full term	29	93%
Spring 2018	22	91%
Full term	22	91%
PGY2470	9	100%
IS	4	100%
Fall 2017	4	100%
Full term	4	100%
Lecture	5	100%
Spring 2018	5	100%
Full term	5	100%
PGY2650	48	88%
Lecture	48	88%
Fall 2017	28	82%
Full term	28	82%
Spring 2018	20	95%
Full term	20	95%
PGY2750	64	88%
Lecture	64	88%
Fall 2017	25	80%
Full term	25	80%
Spring 2018	39	92%
Full term	39	92%
PGY2806	45	87%
Lecture	45	87%
Fall 2017	17	94%
Full term	17	94%
Spring 2018	28	82%
Full term	28	82%

	2017-2018		
Course, IM and Session/Sub-session	Attempted	% Successful	
2075 - Photographic Tech.	768	88%	
PGY2935	8	100%	
IS	8	100%	
Summer 2017	2	100%	
Fall 2017	5	100%	
Full term	5	100%	
Spring 2018	1	100%	
Full term	1	100%	
2231 - Interactive Media Production	164	76%	
DIG2000	42	76%	
Hybrid	42	76%	
Summer 2017	7	86%	
Fall 2017	19	68%	
Full term	19	68%	
Spring 2018	16	81%	
Full term	16	81%	
DIG2500	34	68%	
Online	34	68%	
Fall 2017	19	63%	
Full term	19	63%	
Spring 2018	15	73%	
Full term	15	73%	
GRA1543	19	89%	
Lecture	19	89%	
Spring 2018	19	89%	
Full term	19	89%	
JOU1100	31	84%	
Lecture	31	84%	
Fall 2017	16	88%	
Full term	16	88%	
Spring 2018	15	80%	
Full term	15	80%	

Course Success Rates by IM and Sessions/Sub-sessions (3 of 3)

Course IM and Cossion (Sub-cossion	2017-2018	
Course, IM and Session/Sub-session	Attempted	% Successful
2231 - Interactive Media Production	164	76%
MMC1000	29	66%
Online	14	71%
Spring 2018	14	71%
Full term	14	71%
Lecture	15	60%
Fall 2017	15	60%
Full term	15	60%
RTV2104	9	89%
Lecture	9	89%
Spring 2018	9	89%
Full term	9	89%
Grand Total	932	86%

Course Success Rates for Dual Enrolled Students

Course	2017-2018		Overell
Course	Attempted	% Successful	Overall
DIG2000	1	100%	76%
JOU1100	1	100%	84%
MMC1000	1	100%	66%
Total	3	100%	

Course Success Rates by Race/Ethnicity (1 of 2)

Course, Race/Ethnicity	# Students Enrolled	Success Rate
2075 - Photographic Tech.	743	88%
PGY1100	38	84%
Black	1	100%
Hispanic	2	100%
Two or More Races	1	0%
White	34	85%
PGY1101	64	83%
Asian	1	100%
Black	7	71%
Hawaii/Pac	1	100%
Hispanic	4	75%
Two or More Races	5	100%
White	46	83%
PGY1115	58	90%
Black	2	100%
Hispanic	7	100%
Two or More Races	5	60%
White	44	91%
PGY1201	44	84%
Black	4	75%
Hawaii/Pac	1	100%
Hispanic	3	100%
Two or More Races	3	67%
White	33	85%
PGY1800	69	88%
Asian	1	100%
Black	7	57%
Hawaii/Pac	1	100%
Hispanic	11	82%
Two or More Races	3	100%
White	46	93%

Course, Race/Ethnicity	# Students Enrolled	Success Rate
2075 - Photographic Tech.	743	88%
PGY1802	61	89%
Asian	2	50%
Black	5	80%
Hawaii/Pac	1	100%
Hispanic	6	83%
Two or More Races	5	100%
White	42	90%
PGY2000	47	85%
Black	6	67%
Hawaii/Pac	1	100%
Hispanic	3	100%
Two or More Races	1	0%
White	36	89%
PGY2107	50	98%
Asian	1	100%
Black	4	100%
Hispanic	9	100%
Two or More Races	3	100%
White	33	97%
PGY2210	48	83%
Black	2	100%
Hispanic	5	100%
Two or More Races	2	50%
White	39	82%
PGY2270	45	91%
Black	1	100%
Hispanic	3	100%
Two or More Races	2	50%
White	39	92%
PGY2273	49	92%
Black	2	100%
Hispanic	8	100%
Two or More Races	2	100%
White	37	89%

Course Success Rates by Race/Ethnicity (2 of 2)

Course, Race/Ethnicity	# Students Enrolled	Success Rate
2075 - Photographic Tech.	743	88%
PGY2470	9	100%
Black	2	100%
White	7	100%
PGY2650	47	87%
Black	2	100%
Hispanic	5	100%
Two or More Races	1	100%
White	39	85%
PGY2750	64	88%
Black	4	100%
Hispanic	11	91%
Two or More Races	6	100%
White	43	84%
PGY2806	42	88%
Black	5	80%
Hawaii/Pac	1	100%
Hispanic	2	100%
Two or More Races	2	50%
White	32	91%
PGY2935	8	100%
Asian	1	100%
Black	1	100%
White	6	100%

Course, Race/Ethnicity	# Students Enrolled	Success Rate
2231 - Interactive Media Production	162	77%
DIG2000	42	76%
Am. Ind	1	100%
Black	10	60%
Hispanic	3	67%
Two or More Races	3	100%
White	25	80%
DIG2500	34	68%
Black	8	63%
Hispanic	4	75%
Two or More Races	1	100%
White	21	67%
GRA1543	18	94%
Black	2	100%
Hispanic	3	100%
Two or More Races	1	100%
White	12	92%
JOU1100	31	84%
Am. Ind	1	100%
Black	5	80%
Hispanic	3	67%
White	22	86%
MMC1000	28	68%
Am. Ind	1	100%
Asian	1	0%
Black	8	38%
Hispanic	3	100%
Two or More Races	1	100%
White	14	79%
RTV2104	9	89%
Two or More Races	1	100%
White	8	88%
Grand Total	905	86%

Overall Course Success Rates by Race/Ethnicity

Course, Race/Ethnicity	# Students Enrolled	Success Rate
2075 - Photographic Technology	743	88%
Asian	6	83%
Black	55	82%
Hawaii/Pac	6	100%
Hispanic	79	94%
Two or More Races	41	80%
White	556	88%
2231 - Interactive Media Production	162	77%
Am. Ind	3	100%
Asian	1	0%
Black	33	61%
Hispanic	16	81%
Two or More Races	7	100%
White	102	80%
Grand Total	905	86%

Course, Campus, Race/Ethnicity # Students Enrolled Success Rame 2075 - Photographic Tech. 743 88% PGY1100 38 84% DAYT 38 84% Black 1 100% Hispanic 2 100% Two or More Races 1 0% White 34 85% PGY1101 64 83% Asian 1 100% Black 7 71% Hawaii/Pac 1 100% Hispanic 4 75% Two or More Races 5 100% White 46 83% PGY1115 58 90% DAYT 58 90% Black 2 100% Hispanic 7 100%	% % % % % % % % % % % % % % % % % % %
2075 - Photographic Tech. 743 88% PGY1100 38 84% DAYT 38 84% Black 1 100% Hispanic 2 100% Two or More Races 1 0% White 34 85% PGY1101 64 83% DAYT 64 83% Asian 1 100% Black 7 71% Hawaii/Pac 1 100% Hispanic 4 75% Two or More Races 5 100% White 46 83% PGY1115 58 90% DAYT 58 90% Black 2 100%	% % % % % %
PGY1100 38 84% DAYT 38 84% Black 1 100% Hispanic 2 100% Two or More Races 1 0% White 34 85% PGY1101 64 83% DAYT 64 83% Asian 1 100% Black 7 71% Hawaii/Pac 1 100% Hispanic 4 75% Two or More Races 5 100% White 46 83% PGY1115 58 90% DAYT 58 90% Black 2 100%	% % % % % %
DAYT 38 84% Black 1 100% Hispanic 2 100% Two or More Races 1 0% White 34 85% PGY1101 64 83% DAYT 64 83% Asian 1 100% Black 7 71% Hawaii/Pac 1 100% Hispanic 4 75% Two or More Races 5 100% White 46 83% PGY1115 58 90% DAYT 58 90% Black 2 100%	% % % % % %
Black 1 100% Hispanic 2 100% Two or More Races 1 0% White 34 85% PGY1101 64 83% DAYT 64 83% Asian 1 100% Black 7 71% Hawaii/Pac 1 100% Hispanic 4 75% Two or More Races 5 100% White 46 83% PGY1115 58 90% DAYT 58 90% Black 2 100%	% % % % %
Hispanic 2 100% Two or More Races 1 0% White 34 85% PGY1101 64 83% DAYT 64 83% Asian 1 100% Black 7 71% Hawaii/Pac 1 100% Hispanic 4 75% Two or More Races 5 100% White 46 83% PGY1115 58 90% DAYT 58 90% Black 2 100%	% % % % %
Two or More Races 1 0% White 34 85% PGY1101 64 83% DAYT 64 83% Asian 1 100% Black 7 71% Hawaii/Pac 1 100% Hispanic 4 75% Two or More Races 5 100% White 46 83% PGY1115 58 90% DAYT 58 90% Black 2 100%	% % % %
White 34 85% PGY1101 64 83% DAYT 64 83% Asian 1 100% Black 7 71% Hawaii/Pac 1 100% Hispanic 4 75% Two or More Races 5 100% White 46 83% PGY1115 58 90% DAYT 58 90% Black 2 100%	% % % %
PGY1101 64 83% DAYT 64 83% Asian 1 100% Black 7 71% Hawaii/Pac 1 100% Hispanic 4 75% Two or More Races 5 100% White 46 83% PGY1115 58 90% DAYT 58 90% Black 2 100%	% % %
DAYT 64 83% Asian 1 100% Black 7 71% Hawaii/Pac 1 100% Hispanic 4 75% Two or More Races 5 100% White 46 83% PGY1115 58 90% DAYT 58 90% Black 2 100%	<mark>%</mark> %
Asian 1 100% Black 7 71% Hawaii/Pac 1 100% Hispanic 4 75% Two or More Races 5 100% White 46 83% PGY1115 58 90% DAYT 58 90% Black 2 100%	%
Black 7 71% Hawaii/Pac 1 100% Hispanic 4 75% Two or More Races 5 100% White 46 83% PGY1115 58 90% DAYT 58 90% Black 2 100%	
Hawaii/Pac 1 100% Hispanic 4 75% Two or More Races 5 100% White 46 83% PGY1115 58 90% DAYT 58 90% Black 2 100%	11.
Hispanic 4 75% Two or More Races 5 100% White 46 83% PGY1115 58 90% DAYT 58 90% Black 2 100%	
Two or More Races 5 100% White 46 83% PGY1115 58 90% DAYT 58 90% Black 2 100%	
White 46 83% PGY1115 58 90% DAYT 58 90% Black 2 100%	
PGY1115 58 90% DAYT 58 90% Black 2 100%	-
DAYT 58 90% Black 2 100%	
Black 2 100%	
riispanic / 100%	
Two or More Races 5 60%	
White 44 91%	
PGY1201 44 84%	
DAYT 44 84%	
Black 4 75%	
Hawaii/Pac 1 100%	
Hispanic 3 100%	
Two or More Races 3 67%	
White 33 85%	
PGY1800 69 88%	
DAYT 69 88%	
Asian 1 100%	
Black 7 57%	
Hawaii/Pac 1 100%	
Hispanic 11 82%	-
Two or More Races 3 100%	%
White 46 93%	

Course, Campus,	# Students Enrolled	Success Rate
Race/Ethnicity	# Students Emoned	Success Rate
2075 - Photographic Tech.	743	88%
PGY1802	61	89%
DAYT	61	89%
Asian	2	50%
Black	5	80%
Hawaii/Pac	1	100%
Hispanic	6	83%
Two or More Races	5	100%
White	42	90%
PGY2000	47	85%
DAYT	47	85%
Black	6	67%
Hawaii/Pac	1	100%
Hispanic	3	100%
Two or More Races	1	0%
White	36	89%
PGY2107	50	98%
DAYT	50	98%
Asian	1	100%
Black	4	100%
Hispanic	9	100%
Two or More Races	3	100%
White	33	97%
PGY2210	48	83%
DAYT	48	83%
Black	2	100%
Hispanic	5	100%
Two or More Races	2	50%
White	39	82%
PGY2270	45	91%
DAYT	45	91%
Black	1	100%
Hispanic	3	100%
Two or More Races	2	50%
White	39	92%

Course Success Rates by Campus and Race/Ethnicity (2 of 3)

Course, Campus,	# Students Enrolled	Success Rate		
Race/Ethnicity	" Stadents Emoned	Success nate		
2075 - Photographic Tech.	743	88%		
PGY2273	49	92%		
DAYT	49	92%		
Black	2	100%		
Hispanic	8	100%		
Two or More Races	2	100%		
White	37	89%		
PGY2470	9	100%		
DAYT	9	100%		
Black	2	100%		
White	7	100%		
PGY2650	47	87%		
DAYT	47	87%		
Black	2	100%		
Hispanic	5	100%		
Two or More Races	1	100%		
White	39	85%		
PGY2750	64	88%		
DAYT	64	88%		
Black	4	100%		
Hispanic	11	91%		
Two or More Races	6	100%		
White	43	84%		
PGY2806	42	88%		
DAYT	42	88%		
Black	5	80%		
Hawaii/Pac	1	100%		
Hispanic	2	100%		
Two or More Races	2	50%		
White	32	91%		
PGY2935	8	100%		
DAYT	8	100%		
Asian	1	100%		
Black	1	100%		
White	6	100%		

Course, Campus, Race/Ethnicity	# Students Enrolled	Success Rate
2231 - Interactive Media Production	162	77%
DIG2000	42	76%
DAYT	42	76%
Am. Ind	1	100%
Black	10	60%
Hispanic	3	67%
Two or More Races	3	100%
White	25	80%
DIG2500	34	68%
DAYT	19	63%
Black	6	50%
Hispanic	3	67%
White	10	70%
ONLN	15	73%
Black	2	100%
Hispanic	1	100%
Two or More Races	1	100%
White	11	64%
GRA1543	18	94%
DAYT	18	94%
Black	2	100%
Hispanic	3	100%
Two or More Races	1	100%
White	12	92%
JOU1100	31	84%
DAYT	31	84%
Am. Ind	1	100%
Black	5	80%
Hispanic	3	67%
White	22	86%

Course Success Rates by Campus and Race/Ethnicity (3 of 3)

Course, Campus, Race/Ethnicity	# Students Enrolled	Success Rate
2231 - Interactive Media Production	162	77%
MMC1000	28	68%
DAYT	15	60%
Asian	1	0%
Black	5	20%
Hispanic	3	100%
White	6	83%
Online	13	77%
Am. Ind	1	100%
Black	3	67%
Two or More Races	1	100%
White	8	75%
RTV2104	9	89%
DAYT	9	89%
Two or More Races	1	100%
White	8	88%
Grand Tota	905	86%

Course Success Rates by IM and Race/Ethnicity (1 of 3)

Course, IM, Race/Ethnicity	# Students Enrolled	Success Rate
2075 - Photographic Tech.	743	88%
PGY1100	38	84%
Lecture	38	84%
Black	1	100%
Hispanic	2	100%
Two or More Races	1	0%
White	34	85%
PGY1101	64	83%
Lecture	64	83%
Asian	1	100%
Black	7	71%
Hawaii/Pac	1	100%
Hispanic	4	75%
Two or More Races	5	100%
White	46	83%
PGY1115	58	90%
IS	2	50%
Two or More Races	1	0%
White	1	100%
Lecture	56	91%
Black	2	100%
Hispanic	7	100%
Two or More Races	4	75%
White	43	91%
PGY1201	44	84%
Lecture	44	84%
Black	4	75%
Hawaii/Pac	1	100%
Hispanic	3	100%
Two or More Races	3	67%
White	33	85%

Course, IM, Campus, Race/Ethnicity	# Students Enrolled	Success Rate
2075 - Photographic Tech.	743	88%
PGY1800	69	88%
Lecture	69	88%
Asian	1	100%
Black	7	57%
Hawaii/Pac	1	100%
Hispanic	11	82%
Two or More Races	3	100%
White	46	93%
PGY1802	61	89%
Lecture	61	89%
Asian	2	50%
Black	5	80%
Hawaii/Pac	1	100%
Hispanic	6	83%
Two or More Races	5	100%
White	42	90%
PGY2000	47	85%
IS	2	100%
White	2	100%
Lecture	45	84%
Black	6	67%
Hawaii/Pac	1	100%
Hispanic	3	100%
Two or More Races	1	0%
White	34	88%
PGY2107	50	98%
Lecture	50	98%
Asian	1	100%
Black	4	100%
Hispanic	9	100%
Two or More Races	3	100%
White	33	97%

Course Success Rates by IM and Race/Ethnicity (2 of 3)

Course, IM, Race/Ethnicity	# Students Enrolled	Success Rate
2075 - Photographic Tech.	743	88%
PGY2210	48	83%
Lecture	48	83%
Black	2	100%
Hispanic	5	100%
Two or More Races	2	50%
White	39	82%
PGY2270	45	91%
Lecture	45	91%
Black	1	100%
Hispanic	3	100%
Two or More Races	2	50%
White	39	92%
PGY2273	49	92%
Lecture	49	92%
Black	2	100%
Hispanic	8	100%
Two or More Races	2	100%
White	37	89%
PGY2470	9	100%
IS	4	100%
Black	1	100%
White	3	100%
Lecture	5	100%
Black	1	100%
White	4	100%
PGY2650	47	87%
Lecture	47	87%
Black	2	100%
Hispanic	5	100%
Two or More Races	1	100%
White	39	85%

Course, IM, Campus, Race/Ethnicity	# Students Enrolled	Success Rate
2075 - Photographic Tech.	743	88%
PGY2750	64	88%
Lecture	64	88%
Black	4	100%
Hispanic	11	91%
Two or More Races	6	100%
White	43	84%
PGY2806	42	88%
Lecture	42	88%
Black	5	80%
Hawaii/Pac	1	100%
Hispanic	2	100%
Two or More Races	2	50%
White	32	91%
PGY2935	8	100%
IS	8	100%
Asian	1	100%
Black	1	100%
White	6	100%
2231 - Interactive Media Production	162	77%
DIG2000	42	76%
Hybrid	42	76%
Am. Ind	1	100%
Black	10	60%
Hispanic	3	67%
Two or More Races	3	100%
White	25	80%
DIG2500	34	68%
Online	34	68%
Black	8	63%
Hispanic	4	75%
Two or More Races	1	100%
White	21	67%

Course Success Rates by IM and Race/Ethnicity (3 of 3)

Course, IM, Race/Ethnicity	# Students Enrolled	Success Rate
2231 - Interactive Media Production	162	77%
GRA1543	18	94%
Lecture	18	94%
Black	2	100%
Hispanic	3	100%
Two or More Races	1	100%
White	12	92%
JOU1100	31	84%
Lecture	31	84%
Am. Ind	1	100%
Black	5	80%
Hispanic	3	67%
White	22	86%
MMC1000	28	68%
Online	13	77%
Am. Ind	1	100%
Black	3	67%
Two or More Races	1	100%
White	8	75%
Lecture	15	60%
Asian	1	0%
Black	5	20%
Hispanic	3	100%
White	6	83%
RTV2104	9	89%
Lecture	9	89%
Two or More Races	1	100%
White	8	88%
Grand Total	905	86%

Grade Distribution

Major and As	ssociated		Summer 2017							
Cours	ses	Α	В	С	P,S,SP	D	F	FN	W	W1
	PGY1115	24	17	11	0	1	0	3	1	0
2075-	PGY2000	2	0	0	0	0	0	0	0	0
Photographic Technology	PGY2270	26	9	7	0	0	0	4	0	0
	PGY2935	2	0	0	0	0	0	0	0	0
2231- Interactive Media Production	DIG2000	5	1	0	0	0	1	0	0	0
	Total	59(51.8%)	27(23.7%)	18(15.8%)	0(0%)	1(0.9%)	1(0.9%)	7(6.1%)	1(0.9%)	0(0%)

Grade Distribution

Major and A	ssociated					Fall 2017				
Cours	ses	Α	В	С	P,S,SP	D	F	FN	W	W1
	PGY1100	16	0	0	0	0	0	0	1	2
	PGY1101	17	11	9	2	2	0	0	1	2
	PGY1115	1	0	0	0	0	1	0	0	0
	PGY1201	10	4	1	0	2	0	0	1	0
	PGY1800	36	6	0	0	2	0	0	2	1
	PGY1802	14	21	3	0	0	1	0	2	0
	PGY2000	3	6	1	0	2	2	0	0	1
2075-	PGY2107	11	4	4	0	0	0	0	0	1
Photographic Technology	PGY2210	15	13	3	0	2	1	0	1	1
l comiology	PGY2273	15	6	6	0	1	1	0	0	0
	PGY2470	4	0	0	0	0	0	0	0	0
	PGY2650	14	1	8	0	0	4	0	1	0
	PGY2750	5	11	4	0	2	1	0	1	1
	PGY2806	3	9	3	1	0	0	1	0	0
Ι.	PGY2935	0	5	0	0	0	0	0	0	0
	Total	164(46.9%)	97(27.7%)	42(12%)	3(0.9%)	13(3.7%)	11(3.1%)	1(0.3%)	10(2.9%)	9(2.6%)
	DIG2000	9	4	0	0	0	1	3	2	0
2231-	DIG2500	5	6	1	0	0	0	4	3	0
Interactive Media	JOU1100	8	5	1	0	0	1	0	1	0
Production	MMC1000	7	1	1	0	0	4	0	2	0
	Total	29(42%)	16(23.1%)	3(4.3%)	0(0%)	0(0%)	6(8.7%)	7(10.1%)	8(11.6%)	0(0%)
Fall 2017	7Total	193(46.1%)	113(27%)	45(10.7%)	3(0.7%)	13(3.1%)	17(4.1%)	8(1.9%)	18(4.3%)	9(2.1%)

Grade Distribution

Major and Associated		Spring 2019								
Courses		Α	В	С	P,S,SP	D	F	FN	W	W1
2075- Photographic Technology	PGY1100	15	1	0	0	0	0	1	2	0
	PGY1101	8	5	3	0	2	1	0	1	2
	PGY1201	10	4	11	0	1	1	0	2	0
	PGY1800	18	3	1	0	0	1	2	0	0
	PGY1802	10	7	2	0	0	0	0	2	2
	PGY2000	17	10	5	0	0	1	0	1	0
	PGY2107	17	10	4	0	0	0	0	0	0
	PGY2210	8	2	0	0	0	1	0	2	0
	PGY2273	12	6	2	0	0	0	0	0	2
	PGY2470	5	0	0	0	0	0	0	0	0
	PGY2650	5	11	3	0	0	0	0	1	0
	PGY2750	12	15	9	0	0	0	0	3	0
	PGY2806	9	7	6	1	0	1	0	4	0
	PGY2935	1	0	0	0	0	0	0	0	0
	Total	147(47.3%)	81(26%)	46(14.8%)	1(0.3%)	3(1%)	6(1.9%)	3(1%)	18(5.8%)	6(1.9%)
	DIG2000	8	5	0	0	0	1	0	0	2
2231- Interactive Media Production	DIG2500	8	2	1	0	0	0	0	0	4
	GRA1543	15	2	0	0	0	0	0	2	0
	JOU1100	3	7	2	0	0	1	0	1	1
	MMC1000	2	5	3	0	1	2	0	1	0
	RTV2104	4	2	2	0	0	0	0	1	0
	Total		23(26.1%)	8(9.1%)	0(0%)	1(1.1%)	4(4.5%)	0(0%)	5(5.7%)	7(8%)
Grand Total		439(47.1%)	244(26.2%)	117(12.6%)	4(0.4%)	18(1.9%)	28(3%)	18(1.9%)	42(4.5%)	22(2.4%)

Average Class Size by Course

Major and Associated		2014-2015		2015-2016		2016-2017		2017-2018	
Courses (All courses offered in only 1 IM)		Sections	Avg. Size						
	PGY1100	5	13	6	14	5	9	3	13
	PGY1101	5	12	5	16	6	13	5	13
	PGY1115	3	16	3	17	3	16	5	12
	PGY1201	3	18	5	13	5	12	4	12
	PGY1800	5	16	5	15	6	13	6	12
	PGY1802					6	14	5	13
	PGY2000	4	15	4	16	4	16	5	10
2075	PGY2107	4	13	3	14	4	12	4	13
2075-	PGY2210	3	16	4	13	4	12	4	12
Photographic Technology	PGY2216	1	9						
	PGY2270	2	18	2	23	2	14	2	23
	PGY2273	2	15	2	12	2	16	4	13
	PGY2470	1	13	2	12	2	7	2	5
	PGY2650	3	15	4	13	4	13	4	12
	PGY2750	4	13	3	15	4	14	5	13
	PGY2801	5	11	5	9	1	11		
	PGY2806	4	14	5	13	5	12	3	15
	PGY2935	2	12	2	11	3	8	3	3
2231- Interactive Media Production	DIG2000			3	16	3	18	3	14
	DIG2500			1	18	2	17	2	17
	GRA1543	1	14	2	14	1	16	1	19
	JOU1100							2	16
	MMC1000							2	15
	RTV2104							1	9

Average Class Size by Multiple Instructional Methods Only

Drawaw	0	Instructional	2017-2018			
Program	Courses	Method	Sections	Avg. Size		
2231 - Interactive Media Production	MMC1000	Online	1	14		
		Lecture	1	15		
		Course Total	2	15		

Overall Average Class Size by Instructional Methods

Duaguam	Instructional	2017	7-2018
Program	Method	Sections	Avg. Size
2075 -	ıs	7	2
Photographic Technology	Lecture	57	13
recimology	Total	64	12
	Online	3	16
2231 - Interactive	Lecture	5	15
Media Production	Hybrid	3	14
	Total	11	15

College Total

Instructional Method	2017-2018 Avg. Size
Hybrid	22
Lecture	21
Online	29

Average Class Size By Campus

	204=	2040
Courses, IM and Campus		-2018
	Sections	Avg. Size
2075 - Photographic Tech.	64	12
PGY1100	3	13
DAYT	3	13
PGY1101	5	13
DAYT	5	13
PGY1115	5	12
DAYT	5	12
PGY1201	4	12
DAYT	4	12
PGY1800	6	12
DAYT	6	12
PGY1802	5	13
DAYT	5	13
PGY2000	5	10
DAYT	5	10
PGY2107	4	13
DAYT	4	13
PGY2210	4	12
DAYT	4	12
PGY2270	2	23
DAYT	2	23
PGY2273	4	13
DAYT	4	13
PGY2470	2	5
DAYT	2	5
PGY2650	4	12
DAYT	4	12
PGY2750	5	13
DAYT	5	13
PGY2806	3	15
DAYT	3	15
PGY2935	3	3
DAYT	3	3

Courses IIM and Courses	2017	'-2018
Courses, IM and Campus	Sections	Avg. Size
2231 - Interactive Media Production	11	15
DIG2000	3	14
DAYT	3	14
DIG2500	2	17
DAYT	1	19
ONLN	1	15
GRA1543	1	19
DAYT	1	19
JOU1100	2	16
DAYT	2	16
MMC1000	2	15
DAYT	1	15
ONLN	1	14
RTV2104	1	9
DAYT	1	9
Grand Total	75	12

Performance Funding - Graduation Rates

Major	Term	# Students	Graduated within 150% Time	Graduation Rate	Graduated within 200% Time	Graduation Rate
	FA13	67	26	38.8%	28	41.8%
2075- Photographic Technology	FA14 – 200% in Progress	52	25	48.1%	26	50.0%
iceic.og,	FA15 – In Progress	50	18	36.0%	18	36.0%
	FA13	21	1	4.8%	2	9.5%
2231 - Interactive Media Production	FA14 – 200% in Progress	17	2	11.8%	2	11.8%
	FA15 – In Progress	20	1	5.0%	1	5.0%

Performance Funding - Graduation Rates

Major	Term	Race/Ethnicity	# Students	Graduated within 150% Time	Graduation Rate	Graduated within 200% Time	Graduation Rate
		Asian	2	1	50.0%	1	50.0%
		Black	8	2	25.0%	2	25.0%
	FA13	Hispanic	10	1	10.0%	1	10.0%
		Two or More Races	1	0	0.0%	0	0.0%
		White	45	22	48.9%	23	51.1%
2075-		Black	4	2	50.0%	2	50.0%
Photographic	FA14 – 200% in	Hispanic	8	5	62.5%	5	62.5%
Technology	Progress	Two or More Races	3	1	33.3%	1	33.3%
		White	37	17	45.9%	17	45.9%
	FA15 – In Progress	Black	5	3	60.0%	3	60.0%
		Hispanic	3	1	33.3%	1	33.3%
		Two or More Races	1	0	0.0%	0	0.0%
		White	38	13	34.2%	13	34.2%
		Am. Ind	1	0	0.0%	0	0.0%
	FA12	Black	3	0	0.0%	0	0.0%
	FA13	Hispanic	1	0	0.0%	0	0.0%
		White	16	1	6.3%	2%	12.5%
2224		Black	4	0	0.0%	0	0.0%
2231 - Interactive Media Production	FA14 – 200% in	Hispanic	3	0	0.0%	0	0.0%
ivieula Production	Progress	Two or More Races	1	0	0.0%	0	0.0%
		White	9	2	22.2%	2	22.2%
		Black	3	0	0.0%	0	0.0%
	FA15 – In Progress	Hispanic	2	0	0.0%	0	0.0%
	5 33	White	15	1	6.7%	1	6.7%

Performance Funding - Retention Rates

Major	Cohort	Registered	H Exclusions //ajactoa	Retained by DSC		Retained by Program		Total Retained	
a,e:	Year	itogictoroa.		Cohort	N	%	N	%	%
	2013	165	42	123	7	5.69%	62	50.41%	56.10%
2075-	2014	128	46	82	9	10.98%	49	59.76%	70.73%
PHOTOGRAPHIC TECHNOLOGY	2015	138	34	104	2	1.92%	59	56.73%	58.65%
	2016	140	31	109	2	2.00%	67	61.00%	63.00%
2231-	2013	25	1	24	1	11.54%	6	23.08%	34.62%
INTERACTIVE	2014	35	2	33	6	18.18%	9	27.27%	45.45%
MEDIA PRODUCTION	2015	43	1	42	4	9.52%	19	45.24%	54.76%
	2016	41	5	36	2	6.00%	22	61.00%	67.00%

College average (67.1%)

Registered - Includes all students enrolled in the fall term of the specified year, with the specified program as their primary major. Exclusions - Includes students who are deceased or graduated fall of the specified year or the following spring or summer. Retained by DSC - Students who were still registered at DSC the following fall but with a different primary major. Retained by Program - Students who were registered the following fall with the same primary major.

2016-2017 Retention Rates by Race/Ethnicity

Major	Fall Term	Registered	Exclusions	Adjusted	Retained by Program	
iviajoi	Tan term	negistered	EXCIDSIONS	Cohort	N	%
	Asian	13	3	10	6	40%
	Hawaii/Pac.	1	0	1	0	100%
PHOTOGRAPHIC TECHNOLOGY	Hispanic	17	4	13	4	69%
recimologi	Two or More Races	7	0	7	2	71%
	White	97	24	73	25**	63%
	Am. Ind.	1	0	1	0	100%
2231- INTERACTIVE	Asian	1	0	1	0	100%
•	Black	6	0	6	3*	33%
	Hispanic	6	0	6	2	67%
	Two or More Races	2	0	2	1	50%
	White	24	5	19	5*	68%

^{*}one student retained by DSC; **two students retained by DSC

College average (African American: 49.9%, Hispanic: 66.3%)

Registered - Includes all students enrolled in the fall term of the specified year, with the specified program as their primary major.

Exclusions - Includes students who are deceased or graduated fall of the specified year or the following spring or summer.

Adjusted Cohort - Registered students less exclusions.

Not retained - Students who were not registered the following fall term.

Retained by DSC - Students who were still registered at DSC the following fall but with a different primary major.

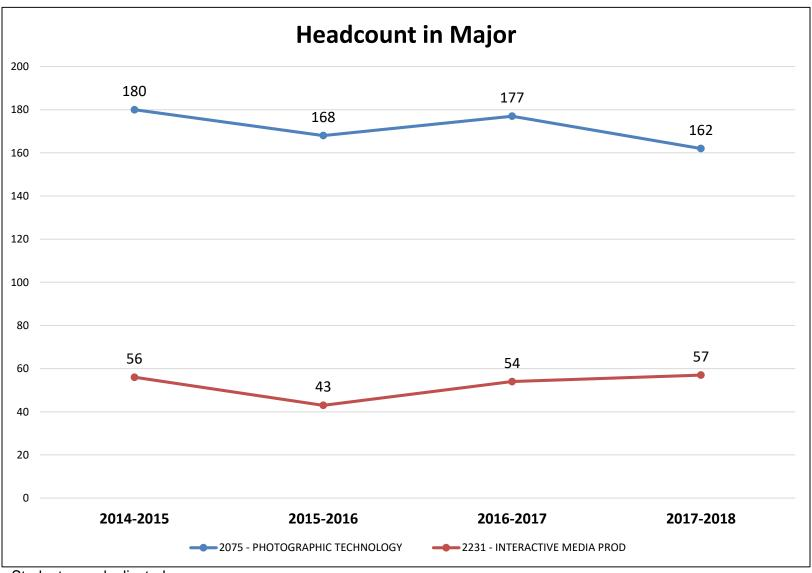
Retained by Program - Students who were registered the following fall with the same primary major.

Source: IR Program Assessment Data

	Performance Funding - Placement Rates (College average: 95.5%)											
	2011/12 2012/13 2013/14 2014/15 2015/16 Average											
Program Title	Major	DSC%	FCS%	DSC%	FCS%	DSC%	FCS%	DSC%	FCS%	DSC%	FCS%	Annual Salary
Photographic Technology										\$21,688		
Interactive Media Tech	Interactive 2231 New Program 100% 100% 100% 100% \$** ***									\$ **,***		

Indicates the College average above the State Averages
Indicates the College average same as the State Averages
Indicates the College average below the State Averages

Source: IR Program Assessment Data

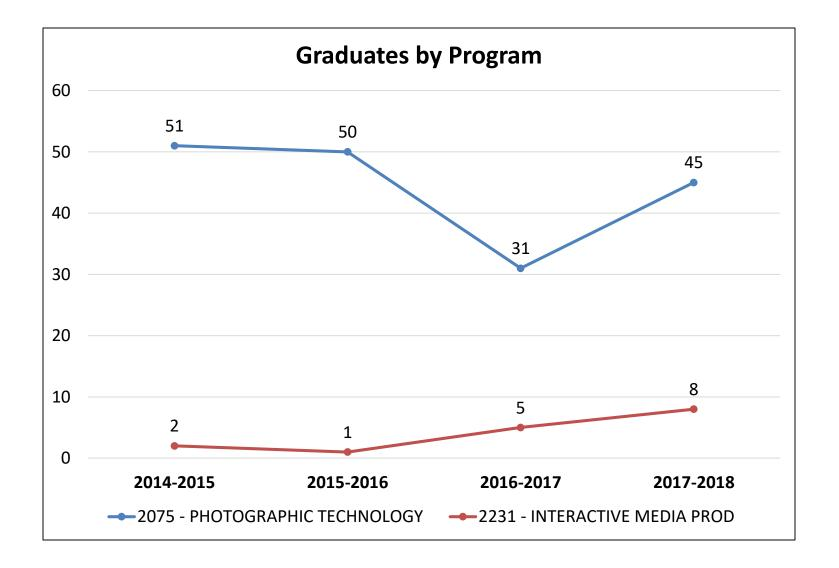


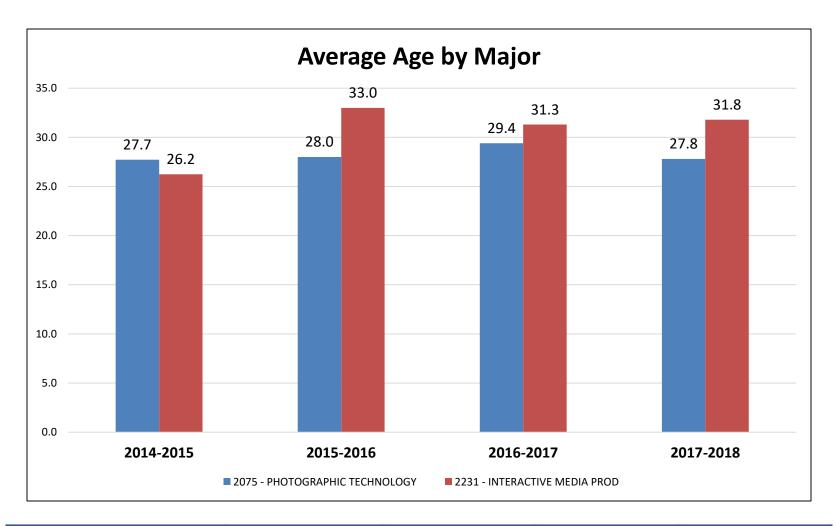
Students are duplicated across programs.

College Enrollment Decreased: 0.7%(14/15); 1.15% (15/16); 3.7%(16/17); 0.7%(17/18)

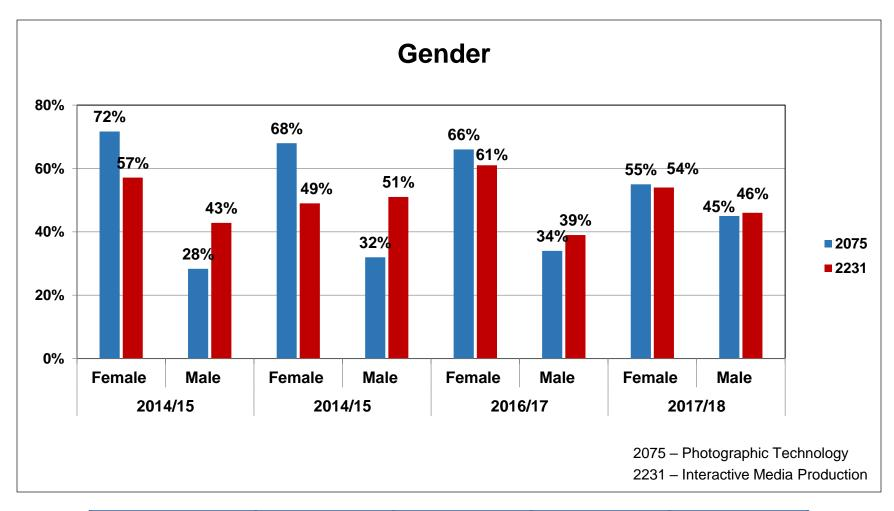
In 2017-2018, 314 students took courses in this department Dual Enrollment count for 2017-2018: 2

Source: IR Program Assessment Data



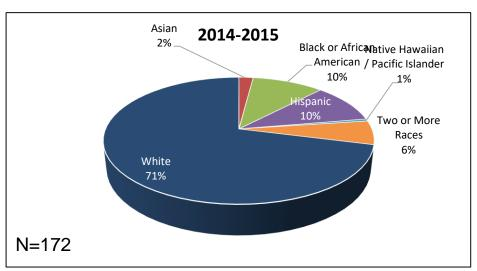


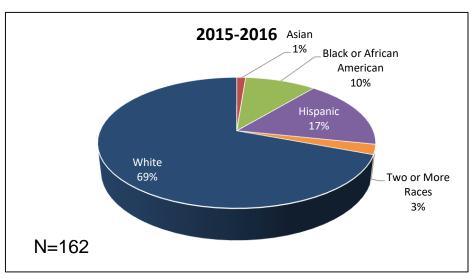
Major	2014-2015	2015-2016	2016-2017	2017-2018
All Programs	27.4	29	29.9	27.6
Daytona State College	26.4	26	27.0	27.2

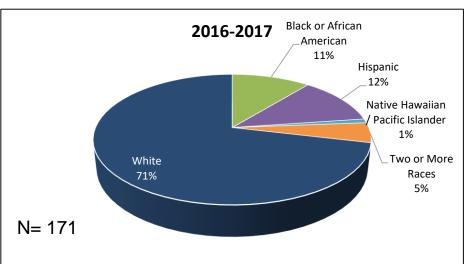


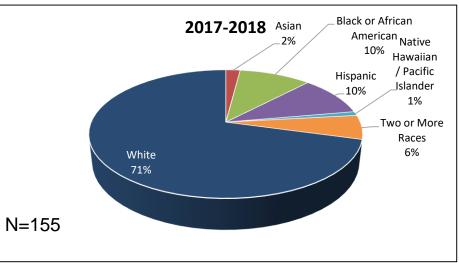
Major	2014-2015		2015-2016		2016-2017		2017-2018	
Iviajoi	Female	Male	Female	Male	Female	Male	Female	Male
Daytona State College	60%	40%	60%	40%	60%	40%	59%	38%

Race / Ethnicity by Program 2075 – Photographic Technology



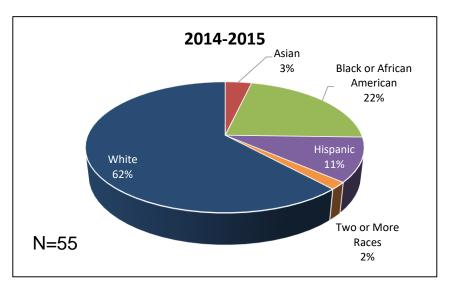


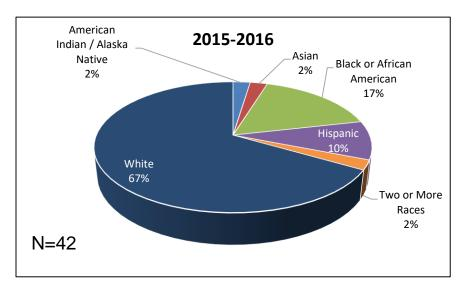


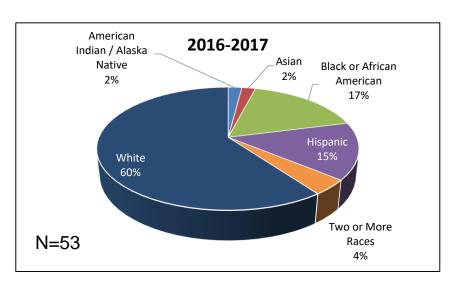


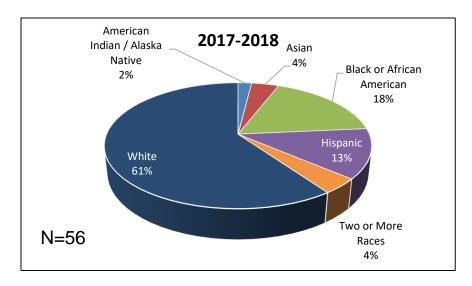
DSC Averages 2017-2018									
Black or African Amer Hispanic 2 or More Races White									
14%	19%	3%	59%						

Race / Ethnicity by Program 2231 – Interactive Media Production



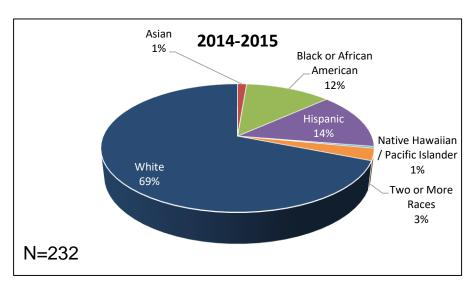


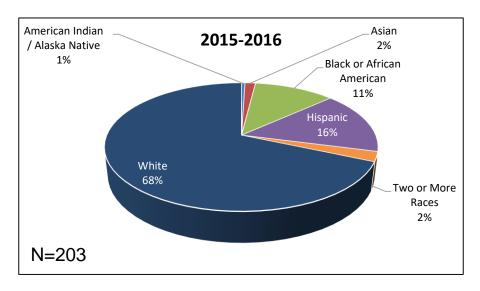


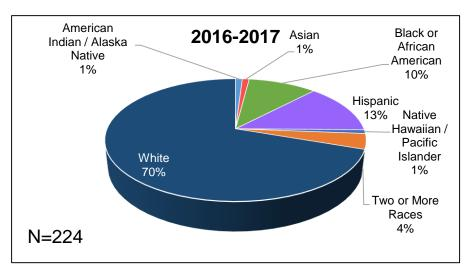


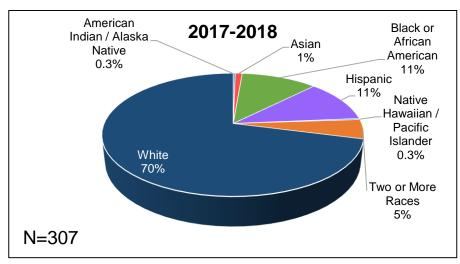
DSC Averages 2017-2018				
Black or African Amer	Hispanic	2 or More Races	White	
14%	19%	3%	59%	

Race / Ethnicity by Program School of Photography









DSC Averages 2017-2018				
Black or African Amer	Hispanic	2 or More Races	White	
14%	19%	3%	59%	