ASSESSMENT DAY

College of Health and Public Services School of Emergency Services October 28, 2016

Academic Assessment

	LEVEL	FOCUS	CONDUCTED BY	FREQUENCY
Academic Success Committee	Program	Quality of assessment practices	Committee of peers	Years 1 & 2
Instructional Program Review	Program / Cluster	 Enrollment, retention, completion Industry certifications and job placement Program budget and staffing Advisory committees Curriculum changes 	Committee of peers	Year 3
Assessment Day	Course/ Program	 Enrollment by demographics Graduation and retention Average class size Course success rate Placement rate SLOs, PLOs and ILOs 	Program Chair and Faculty	Years 1, 2, 3

Programs

- 1050 Correctional Officer Recruit Training (Limited Access Program)
- 2039 Criminal Justice Technology Bridge (Limited Access Program)
- 2208 Emergency Medical Services (Limited Access Program)
- <u>0960 Emergency Medical Technician (Limited Access Program)</u>
- <u>1056 Fire Fighter (Limited Access Program)</u>
- <u>2056 Fire Science Technology</u>
- 1051 Florida Law Enforcement Academy (Limited Access Program)
- <u>0957 Paramedic (Limited Access Program)</u>

Courses (1 of 2)

CCJ1010 Introduction to Criminology	CCJ1020 Introduction to Criminal Justice	CCJ1080 Introduction to Criminal Forensic Studies
CCJ2647 Organized Crime	CCJ2650 Drugs, Alcohol and Crime	CCJ2930
CJC1000 Introduction to Corrections	CJE1670 Crime Scene Investigation	CJE2304 Introduction to Police Supervision
CJJ2002 Juvenile Delinquency	CJK0001 Introduction to Law Enforcement	CJK0012 Law Enforcement Legal
CJK0013 Law Enforcement Interactions in a Diverse Community	CJK0014 Law Enforcement Interviewing and Report Writing	CJK0017 Law Enforcement Communications
CJK0020 CMS Law Enforcement Vehicle Operations	CJK0031 CMS First Aid for Criminal Justice Officers	CJK0040 CMS Criminal Justice Firearms
CJK0051 Criminal Justice Defensive Tactics	CJK0064 Law Enforcement Fundamentals of Patrol	CJK0065 Law Enforcement Calls for Service
CJK0077 Criminal Investigations	CJK0078 Law Enforcement Crime Scene to Courtroom	CJK0084 Law Enforcement DUI Traffic Stops
CJK0087 Law Enforcement Traffic Stops	CJK0088 Law Enforcement Traffic Crash Investigations	CJK0092 Law Enforcement Criminal Incidents
CJK0096 Law Enforcement Officer Physical Fitness Training	CJK0300 Introduction to Corrections	CJK0305 CJSTC Communications
CJK0310 Officer Safety	CJK0315 Facility and Equipment	CJK0320 Intake and Release
CJK0325 Supervising in a Correctional Facility	CJK0330 Supervising Special Populations	CJK0335 Responding to Incidents and Emergencies
CJK0340 Officer Wellness and Physical Abilities	CJK0422 Dart Stun Gun Firing	CJL2072 Civil Rights and Liability in Criminal Justice
CJT2100 Criminal Investigation	EMS1119C Emergency Medical Technician I and Lab	EMS1335 Emergency Vehicle Operators Course

Courses (2 of 2)

EMS1431 Emergency Medical Technician Clinical/Field Experience EMS2605C Paramedic III and Lab EMS2667 Paramedic Clinical II FFP1510 Construction Codes and **Material Rating** FFP1799 Time Management for Fire Service FFP2120 Building Construction

FFP2521 Blueprint Reading and Plans **Evaluation**

FFP2706 Public Information Officer

FFP2741 Fire Service Course Design

FFP2811 Firefighting Strategy and Tactics II

EMS2603C Paramedic I and Lab

EMS2659 Paramedic Field Internship

FFP0010 Firefighter I

FFP1520 Fire Prevention Programs

FFP1810 Firefighting Strategy and Tactics I

FFP2401 Hazardous Materials I

FFP2540 Private Fire Protection

Systems

FFP2720 Fire Department Leadership

FFP2770 Ethical and Legal Issues for the Fire Service

FFP2949 Cooperative Education Experience in Fire Science

EMS2604C Paramedic II and Lab

EMS2666 Paramedic Clinical I

FFP0020 Firefighter II

FFP1700 Management of Municipal Fire Protection

FFP2111 Fire Chemistry

FFP2402 Hazardous Materials II

FFP2604 Fire Detection and

Investigation

FFP2740 Fire Service Instructor

FFP2801 Introduction to Command

Last Assessment Day – Action Items

Assessment Meeting: 10/30/2015

- More career fairs;
- 2. Math or English faculty to orientation;
- Track students that have not come back;
- Recommend students to advising when needed;
- 5. Develop pathways;
- Encourage AS degree completion;
- 7. Schedule/Shift friendly with Gen Ed classes.

Correctional Officer Recruit Training – 1050 Program Learning Outcomes

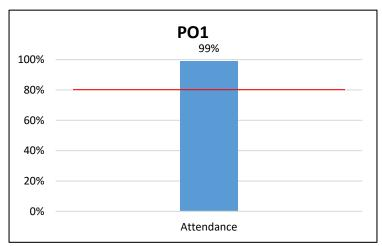
Graduates of the program will be able to:

PO1: Meet attendance standards as mandated by the Florida Department of Law Enforcement.

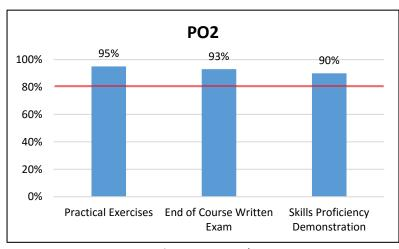
PO2: Demonstrate accomplishment of competencies/skills as required by the Florida Department of Law Enforcement.

<u>PO3</u>: Demonstrate mastery of didactic curriculum as required by the Florida Department of Law Enforcement.

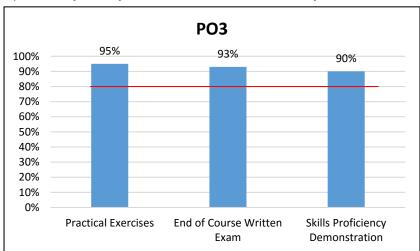
Correctional Officer Recruit Training – 1050 Assessment Results 2015-2016



Meet attendance standards as mandated by the Florida Department of Law Enforcement. *Target: 80% of the students will meet the attendance* standards mandated by the Florida Department of Law Enforcement



Demonstrate accomplishment of competencies/skills as required by the Florida Department of Law Enforcement. *Target:80% of the students will achieve a minimum of 80% on state licensing exam, practical exercises, and written exams.*



Demonstrate mastery of didactic curriculum as required by the Florida Department of Law Enforcement. *Target:* 80% of the students will achieve a minimum of 80% on state licensing exam, practical exercises, and written exams.

Criminal Justice Technology Bridge – 2039 Program Learning Outcomes

Graduates of the program will be able to:

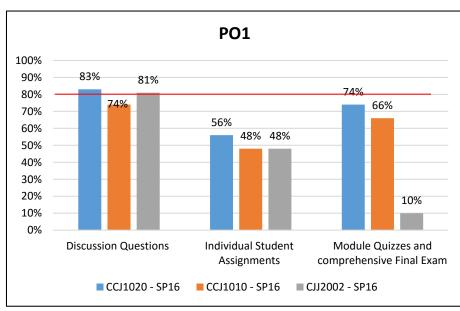
<u>PO1</u>: Demonstrate skills necessary for successful employment in a criminal justice agency and/or promotion within their existing agency.

<u>PO2</u>: Identify the roles, duties and responsibilities of each type of criminal justice agency including law enforcement, the courts and corrections.

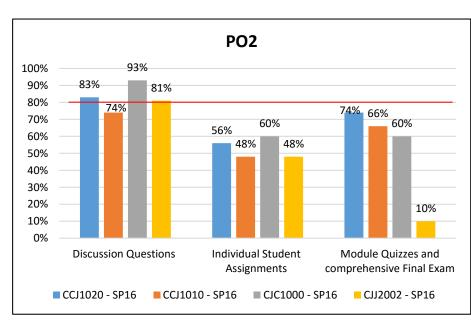
<u>PO3</u>: Respond to the problems and demands placed upon communities that are experiencing high crime rates, violence, and related social problems.

<u>**PO4**</u>: Exhibit competence in both written and oral communication both within the agency, the court system and the citizens in the community to build effective community partnerships that includes business and educational organizations.

Criminal Justice Technology Bridge – 2039 Assessment Results 2015-2016

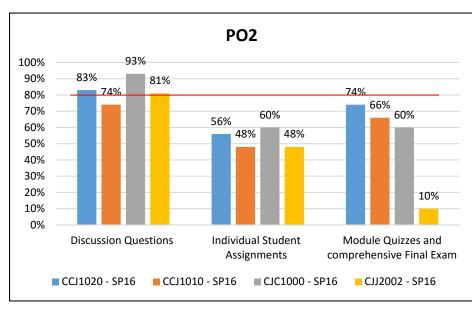


Demonstrate skills necessary for successful employment in a criminal justice agency and/or promotion within their existing agency. *Target:80% of students achievement 80% or higher in all assessment measures.*



Identify the roles, duties and responsibilities of each type of criminal justice agency including law enforcement, the courts and corrections. *Target:80%* of students achievement 80% or higher in all assessment measures.

Criminal Justice Technology Bridge – 2039 Assessment Results 2015-2016



Respond to the problems and demands placed upon communities that are experiencing high crime rates, violence, and related social problems.

Target:80% of students achievement 80% or higher in all assessment measures.

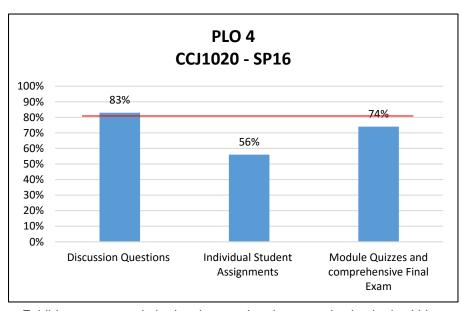


Exhibit competence in both written and oral communication both within the agency, the court system and the citizens in the community to build effective community partnerships that includes business and educational organizations. Target:80% of students achievement 80% or higher in all assessment measures.

Emergency Medical Services – 2208, Paramedic – 0957, Emergency Medical Technician - 0960 Program Learning Outcomes

EMS AS Learning Outcomes

Graduates of the program will be able to:

<u>PO1</u>: Demonstrate completion of all benchmarks referenced in the National EMS Education Standards for the 0960 Emergency Medical Technician Program (http://www.ems.gov/EducationStandards.htm)

PO2: Obtain Florida certification as an EMT

PO3: Demonstrate completion of all benchmarks as referenced in the National EMS Education Standards required for the 0957 Paramedic

Program (http://www.ems.gov/EducationStandards.htm)

PO4: Obtain Florida certification as a Paramedic.

Paramedic Learning Outcomes

<u>PO1:</u> Meet or exceed psychomotor skill set benchmarks as listed in the National EMS Educational Standards for Paramedics

(http://www.ems.gov/EducationStandards.htm)

<u>PO2:</u> Meet or exceed didactic benchmarks as listed in the National EMS Educational Standards for Paramedics

(http://www.ems.gov/EducationStandards.htm)

<u>PO3:</u> Use effective communication and technical resources to communicate to patients/families/differing cultures across the lifespan as evaluated in clinical documentation.

<u>**PO4:**</u> Demonstrate effective communication and teamwork with other crew members and other public safety providers as evaluated in clinical documentation.

EMT Learning Outcomes

Graduates of the program will be able to:

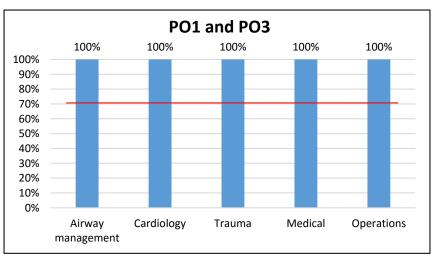
<u>PO1:</u> Meet or exceed psychomotor skill set benchmarks as listed in the National EMS Educational Standards for Emergency Medical Technicians (http://www.ems.gov/EducationStandards.htm)

<u>PO2:</u> Meet or exceed didactic benchmarks as listed in the National EMS Educational Standards for Emergency Medical Technicians (http://www.ems.gov/EducationStandards.htm)

<u>PO3:</u> Use effective communication and technical resources to communicate to patients/families/differing cultures across the lifespan as evaluated in clinical documentation.

<u>PO4:</u> Demonstrate effective communication and teamwork with other crew members and other public safety providers as evaluated in clinical documentation.

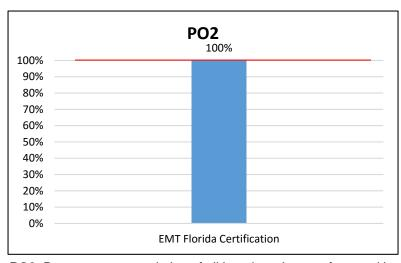
Emergency Medical Services – 2208, Paramedic – 0957, Emergency Medical Technician - 0960 Assessment Results 2015-2016



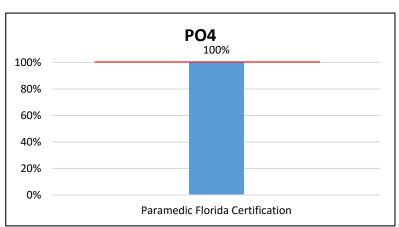
PO1: Demonstrate completion of all benchmarks referenced in the National EMS Education Standards for the 0960 Emergency Medical Technician Program

PO2: Obtain Florida certification as an EMT

Target: 90% of the students achieving 70% or higher in all the 5 different areas.

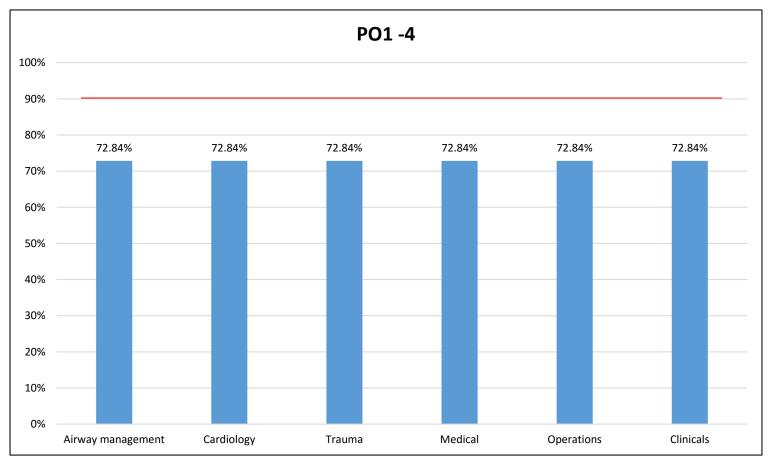


PO3: Demonstrate completion of all benchmarks as referenced in the National EMS Education Standards required for the 0957 Paramedic Program. *Target: 100% pass rate on the state licensing exam – EMT*



PO4: Obtain Florida certification as a Paramedic. Target:100% pass rate on the state licensing exam – Paramedic

Paramedic – 0957 Assessment Results 2015-2016



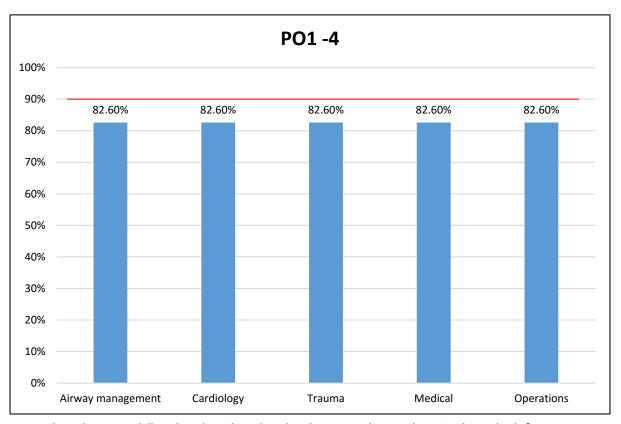
<u>PO1:</u> Meet or exceed psychomotor skill set benchmarks as listed in the National EMS Educational Standards for Emergency Medical Technicians

<u>PO2:</u> Meet or exceed didactic benchmarks as listed in the National EMS Educational Standards for Emergency Medical Technicians <u>PO3:</u> Use effective communication and technical resources to communicate to patients/families/differing cultures across the lifespan as evaluated in clinical documentation.

PO4: Demonstrate effective communication and teamwork with other crew members and other public safety providers as evaluated in clinical documentation.

Target: 90% of the students achieving 70% or higher in all the 6 different areas.

Emergency Medical Technician - 0960 Assessment Results 2015-2016



PO1: Meet or exceed psychomotor skill set benchmarks as listed in the National EMS Educational Standards for Emergency Medical Technicians

<u>PO2:</u> Meet or exceed didactic benchmarks as listed in the National EMS Educational Standards for Emergency Medical Technicians <u>PO3:</u> Use effective communication and technical resources to communicate to patients/families/differing cultures across the lifespan as evaluated in clinical documentation.

PO4: Demonstrate effective communication and teamwork with other crew members and other public safety providers as evaluated in clinical documentation.

Target: 90% of the students achieving 70% or higher in all the 6 different areas.

Fire Fighter – 1056 Program Learning Outcomes

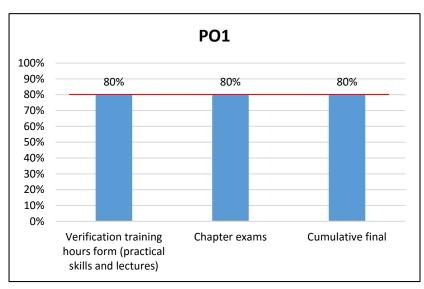
Graduates of the program will be able to:

<u>PO1</u>: Meet attendance standards mandated by the Florida State Fire College.

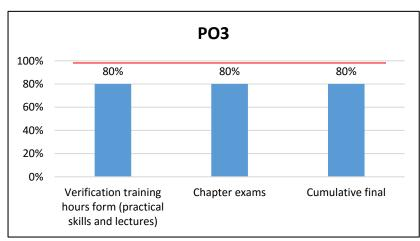
PO2: Demonstrate accomplishment of competencies/skills as required by the Florida State Fire College.

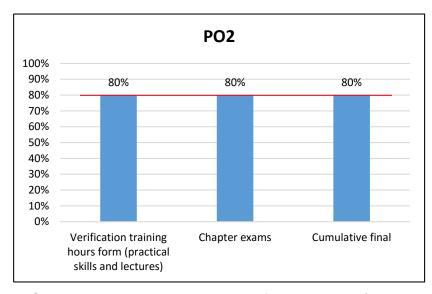
<u>PO3</u>: Demonstrate mastery of didactic curriculum as required by the Florida State Fire College.

Fire Fighter – 1056 Assessment Results 2015-2016



PO1: Meet attendance standards mandated by the Florida State Fire College. *Target:80% of students meet attendance standards as set forth in F.A.C. 80% of students achieving 70% or higher in the chapter exams and cumulative final*





PO2: Demonstrate accomplishment of competencies/skills as required by the Florida State Fire College. *Target:80% of students meet attendance standards as set forth in F.A.C. 80% of students achieving 70% or higher in the chapter exams and cumulative final*

PO3: Demonstrate mastery of didactic curriculum as required by the Florida State Fire College. *Target:80%* of students meet attendance standards as set forth in F.A.C. 80% of students achieving 70% or higher in the chapter exams and cumulative final.

Fire Science Technology - 2056 Program Learning Outcomes

Graduates of the program will be able to:

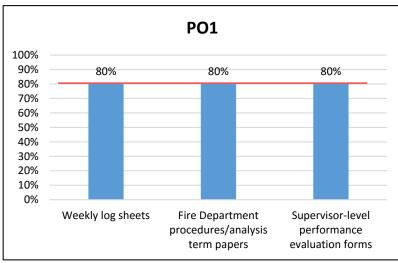
PO1: Demonstrate skills necessary for successful employment in a fire service agency and/or promotion within their existing agency.

<u>PO2</u>: Identify the roles, duties, and responsibilities for each type of fire service agency.

<u>PO3</u>: Respond to the problems placed on communities that are experiencing high arson rates, fire/medical emergencies, and related social problems.

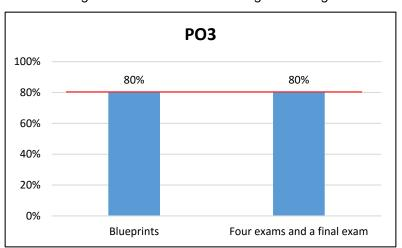
<u>**PO4**</u>: Exhibit competence in both written and oral communication both within the fire service agency, the state certification agency, and the citizens in the community to build effective community partnerships that include business and educational organizations.

Fire Science Technology - 2056 Assessment Results 2015-2016

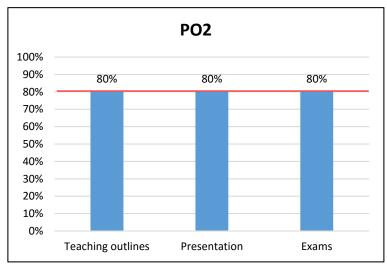


PO1: Demonstrate skills necessary for successful employment in a fire service agency and/or promotion within their existing agency.

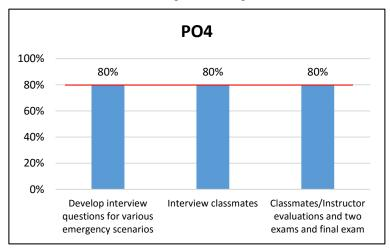
Target: 80% of students achieving 70% or higher



PO3: Respond to the problems placed on communities that are experiencing high arson rates, fire/medical emergencies, and related social problems. *Target: 80% of students achieving 70% or higher*



PO2: Identify the roles, duties, and responsibilities for each type of fire service agency. *Target: 80% of students achieving 70% or higher*



PO4: Exhibit competence in both written and oral communication both within the fire service agency, the state certification agency, and the citizens in the community to build effective community partnerships that include business and educational organizations. *Target: 80% of students achieving 70% or higher*

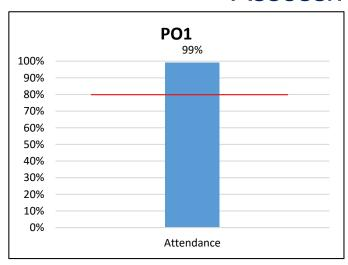
Florida Law Enforcement Academy - 1051 Program Learning Outcomes

PO1: Meet attendance standards as mandated by the Florida Department of Law Enforcement.

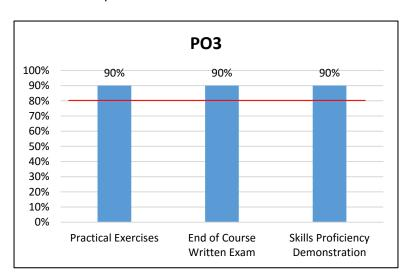
<u>PO2</u>: Demonstrate accomplishment of competencies/skills as required by the Florida Department of Law Enforcement.

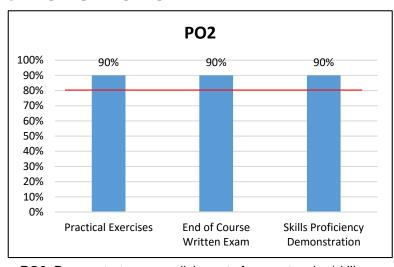
<u>PO3</u>: Demonstrate mastery of didactic curriculum as required by the Florida Department of Law Enforcement.

Florida Law Enforcement Academy - 1051 Assessment Results 2015-2016



PO1: Meet attendance standards as mandated by the Florida Department of Law Enforcement. Target:80% of the students will meet the attendance standards mandated by the Florida Department of Law Enforcement





<u>PO2</u>: Demonstrate accomplishment of competencies/skills as required by the Florida Department of Law Enforcement. *Target:80%* of the students will achieve a minimum of 80% on exams, practical exercises, and skills demonstration.

PO3: Demonstrate mastery of didactic curriculum as required by the Florida Department of Law Enforcement. *Target:80% of the students will achieve a minimum of 80% on exams, practical exercises, and skills demonstration.*

Assessment Data 2014-2015 and 2015-2016: Programs and Institutional Learning Outcomes

Program	Critic Crea Thinl	tive	Communication Cultural Literacy			Information and Technical Literacy		
	2014/15	2015/16	2014/15	2015/16	2014/15	2015/16	2014/15	2015/16
Correctional Officer Recruit Training (Limited Access Program) - 1050	90%	86%-93%	90%	86%-93%	90%	86%-93%	90%	86%-93%
Criminal Justice Technology Bridge (Limited Access Program) - 2039	65.9%	10%-93%	65.9%	48%-93%	60.03%	48%-93%	62.3%	10%-93%
Emergency Medical Services (Limited Access Program) - 2208	90%-92.5%	84.92%	90%-92.5%	84.92%	90%-92.5%	84.92%	90%-92.5%	84.92%
Emergency Medical Technician (Limited Access Program) - 0960	90%-92.5%	84.92%	90%-92.5%	84.92%	90%-92.5%	84.92%	90%-92.5%	84.92%
Fire Fighter (Limited Access Program) - 1056	80%	80%	80%	80%	80%	80%	80%	80%
Fire Science Technology - 2056	80%	80%	80%	80%	80%	80%	80%	80%
Florida Law Enforcement Academy (Limited Access Program) - 1051	90%	90%-96%	90%	90%-96%	90%	90%-96%	90%	90%-96%
Paramedic (Limited Access Program) - 0957	90%-92.5%	84.92%	90%-92.5%	84.92%	90%-92.5%	84.92%	90%-92.5%	84.92%

NR: No Report

Course Success Rates (1 of 3)

		2012	2-2013	2013	-2014	2014	-2015	2015	-2016
Major and Ass	ociated Courses	Attempted	% Successful						
	EMS2603	39	90%	42	95%	43	93%	52	90%
	EMS2604	45	93%	39	90%	31	100%	61	74%
0957 -	EMS2605	45	96%	34	94%	24	96%	48	96%
Paramedic	EMS2666	39	92%	42	93%	43	93%	52	92%
	EMS2667	45	93%	39	87%	31	97%	61	77%
	Total	213	93%	196	92%	172	95%	435	86%
	EMS1119	142	88%	138	95%	157	84%	149	87%
	EMS1335	139	90%	136	97%	157	88%	148	91%
0960 - EMT	EMS1401L	142	88%	140	93%	157	83%	50	92%
	EMS1431	142	87%	140	92%	156	85%	149	89%
	Total	565	88%	554	94%	627	85%	595	89%
	CJK0100	10	100%						
	CJK0101	10	100%						
	CJK0102	10	100%						
	CJK0270	11	100%						
	CJK0285	11	91%						
	CJK0286	11	100%						
	CJK0300	32	100%	35	100%	39	100%	45	100%
1050 -	CJK0305	32	88%	36	92%	40	98%	45	100%
Correctional	CJK0310	31	100%	36	94%	39	97%	45	100%
Officer Recruit	CJK0315	30	97%	35	100%	39	100%	45	100%
	CJK0320	28	100%	35	100%	39	100%	45	100%
	CJK0325	28	100%	34	97%	39	97%	44	100%
	CJK0330	28	100%	34	100%	39	100%	44	98%
	CJK0335	28	100%	36	97%	39	95%	43	100%
	CJK0340	27	93%	30	90%	36	94%	44	95%
	CJK0480	11	91%						
	Total	338	97%	311	97%	349	98%	400	99%

Course Success Rates (2 of 3)

		_				<u> </u>			
Major and A	Associated	2012	2-2013	2013	3-2014	2014	-2015	2015	5-2016
Cour		Attempted	% Successful						
	CJK0001					135	99%	175	100%
	CJK0007	173	96%	174	94%	26	100%		
	CJK0008	174	95%	170	96%	26	100%		
	CJK0011	175	98%	193	98%	25	92%		
	CJK0012					132	99%	174	95%
	CJK0013					132	98%	145	98%
	CJK0014					89	100%	212	95%
	CJK0017	138	95%	195	99%	26	96%		
	CJK0020	174	90%	172	92%	198	92%	120	97%
	CJK0031	176	99%	177	98%	235	98%	223	96%
	CJK0040	218	84%	196	91%	236	90%	196	92%
	CJK0051	177	97%	184	96%	251	97%	190	98%
	CJK0061	198	97%	155	99%	57	98%		
	CJK0062	171	99%	151	99%	84	99%		
1051 - Law	CJK0064					91	100%	155	99%
Enforcement	CJK0065					90	100%	153	98%
Recruit	CJK0071	168	97%	151	99%	81	100%		
	CJK0076	172	99%	149	99%	83	99%		
	CJK0077					59	100%	185	96%
	CJK0078					58	98%	182	99%
	CJK0082	172	99%	148	100%	107	100%		
	CJK0083	167	98%	150	99%	82	100%		
	CJK0084					90	100%	153	97%
	CJK0086	168	98%	148	100%	81	100%		
	CJK0087					59	98%	155	99%
	CJK0088					90	100%	124	97%
	CJK0092					89	100%	152	98%
	CJK0096	167	92%	169	94%	157	94%	173	79%
	CJK0280	11	91%						
	CJK0422	230	100%	98	100%	165	100%	184	99%
	Total	3029	96%	2780	97%	3034	98%	3051	96%

Course Success Rates (3 of 3)

Major and As	sociated	2012	2-2013	2013	-2014	20	14-2015	2015	-2016
Cours		Attempted	% Successful						
1056 - Fire	FFP0010	53	89%	59	97%	75	93%	64	100%
Fighter	FFP0020	50	98%	62	100%	72	100%	67	99%
i ignitei	Total	103	93%	121	98%	147	97%	131	99%
	CCJ1010	158	83%	133	81%	83	64%	76	67%
	CCJ1020	195	77%	155	67%	109	72%	104	74%
	CCJ2647	25	96%	68	74%	68	79%	12	92%
2020 Onimain al	CCJ2650							29	62%
2039 - Criminal Justice	CCJ2949	20	100%	10	90%			37	65%
Technology	CJC1000	92	74%	87	71%	54	72%	56	82%
Bridge	CJE1670	42	95%	27	81%	73	70%	69	84%
Driage	CJE2304					14	79%	19	79%
	CJJ2002	78	90%	86	87%	73	70%	73	62%
	CJT2100	24	83%	76	80%	68	62%	49	78%
	Total	634	82%	642	76%	542	70%	524	73%
	FFP1510							5	100%
	FFP1520							7	100%
	FFP1799	4	50%	2	50%			4	100%
	FFP1810							6	100%
	FFP2120							7	100%
20FC Fire	FFP2521							4	100%
2056- Fire Science	FFP2540							7	100%
Technology	FFP2720							4	100%
Comiology	FFP2740							7	100%
	FFP2741							6	100%
	FFP2770							5	100%
	FFP2811							2	100%
	FFP2949	2	100%	2	100%			6	100%
	Total	6	67%	4	75%			70	100%
2208- EMS	EMS2659	45	96%	34	94%	24	92%	48	92%

Course Success Rates by Campus – Multiple Campus Only

Maior. Ass	ociated Cour	ses and	2012	2-2013	2013	3-2014	2014	I-2015	2015	i-2016
,0.1,1.100	Campus		Attempted	% Successful						
1050 - Corrections	C IVO22E	ATC	14	100%	36	97%	39	95%	43	100%
Officer Recruit	CJK0335	Daytona	14	100%						

Course Success Rates in the Major by Instructional Method

Major and Instruction	al Mathad	201	5-2016
Major and Instruction	ai wethou	Attempted	% Successful
	Clinical	113	84%
0957 - Paramedic	Hybrid	142	87%
0957 - Farametric	Lab	161	86%
	Web (1-29%)	19	74%
	Clinical	149	89%
0960 - EMT	Lab	149	87%
	Lecture	297	89%
1050 - Corrections	Lecture	400	99%
1051 - Law Enforcement Recruit	Lecture	3020	96%
(CJK0077)		31	100%
1056 - Fire Fighter	Lecture	131	99%
2039 - Criminal Justice Tech. Bridge	Online	524	73%
	Со-ор	6	100%
2056	DIS	22	100%
	Lecture	42	100%
2208	Clinical	48	92%
Total		5254	92%

	IM	2012-13	2013-14	2014-15	2015-16
	Hybrid	82%	81%	83%	81%
DSC	Lecture	77%	77%	78%	80%
	Online	76%	75%	76%	78%

Course Success Rates by Multiple Session/Sub-session Only (1 of 8)

Major,	Associated C	ourses and	201	2-2013	20 ⁻	13-2014	20	14-2015	2015	-2016
	Sub-session	on	Attempted	% Successful	Attempted	% Successful	Attempted	% Successful	Attempted	% Successful
		FA Full term	13	92%	9	100%	19	89%	19	100%
	EMS2603	SP Full term	15	87%	19	89%	24	96%	15	73%
		SU Full term	11	91%	14	100%			18	94%
		FA Full term	11	100%	13	77%			19	74%
	EMS2604	SP Full term	10	80%	10	90%	15	100%	16	69%
		SU Full term	24	96%	16	100%	16	100%	26	77%
		FA Full term	24	100%	16	88%	16	94%	21	100%
)957 - Paramedic	EMS2605	SP Full term	11	82%	11	100%			15	100%
aramedie		SU Full term	10	100%	7	100%	8	100%	12	83%
		FA Full term	13	92%	9	100%	19	89%	19	100%
	EMS2666	SP Full term	15	93%	19	84%	24	96%	15	80%
		SU Full term	11	91%	14	100%			18	94%
		FA Full term	11	100%	13	77%			19	74%
	EMS2667	SP Full term		80%	10	80%	15	93%	16	75%
		SU Full term	24	96%	16	100%	16	100%	26	81%
		FA Full term	39	82%	55	93%	71	89%	49	84%
	EMS1119	SP Full term	49	92%	42	98%	45	69%	50	86%
		SU Full term	54	89%	41	95%	41	93%	50	92%
		FA Full term	39	85%	54	96%	74	89%	49	90%
0960 - EMT	EMS1335	SP Full term	49	92%	41	98%	44	80%	51	88%
		SU Full term	51	92%	41	98%	39	95%	50	94%
		FA Full term	39	82%	56	93%	71	87%	49	84%
	EMS1431	SP Full term	49	92%	43	88%	44	70%	50	88%
		SU Full term	54	85%	41	95%	41	95%	50	94%

Course Success Rates by Multiple Session/Sub-session Only (2 of 8)

					<u> </u>						
				2012-	-2013	2013	3-2014	201	4-2015	201	5-2016
Major, Associ	ated Courses	and Su	b-session	Attempted	% Successful	Attempted	% Successful	Attempted	% Successful	Attempted	% Successfu
		FA	Full term	17	100%			24	100%	12	100%
	CJK0300	SP	Full term	15	100%	21	100%	15	100%	16	100%
		SU	Full term			14	100%			17	100%
		FA	Full term	17	82%			25	100%	12	100%
	CJK0305	SP	Full term	15	93%	22	91%	15	93%	15	100%
		SU	Full term			14	93%			18	100%
		FA	Full term	17	100%			24	96%	12	100%
	CJK0310	SP	Full term	14	100%	22	95%	15	100%	16	100%
		SU	Full term			14	93%			17	100%
		FA	Full term	16	94%			24	100%	12	100%
	CJK0315	SP	Full term	14	100%	21	100%	15	100%	16	100%
		SU	Full term			14	100%			17	100%
1050 -		FA	Full term	14	100%			24	100%	12	100%
Corrections	CJK0320	SP	Full term	14	100%	21	100%	15	100%	16	100%
		SU	Full term			14	100%			17	100%
		FA	Full term	14	100%	13	92%	24	96%	12	100%
	CJK0325	SP	Full term	14	100%	21	100%	15	100%	15	100%
		SU	Full term							17	100%
	CJK0330	FA	Full term	14	100%	12	100%	24	100%	29	100%
		SP	Full term	14	100%	22	100%	15	100%	15	93%
		FA	Full term		100%	14	93%	24	92%	12	100%
	CJK0335	SP	Full term		100%	22	100%	15	100%	14	100%
		SU	Full term							17	100%
		FA	Full term	12	92%			23	91%	12	100%
	CJK0340	SP	Full term		93%	17	94%	13	100%	16	88%
		SU	Full term			13	85%			16	100%

Course Success Rates by Multiple Session/Sub-session Only (3 of 8)

Major, Ass	lajor, Associated Courses and Sub- session		and Sub-	201	2-2013	201	3-2014	201	4-2015	201	5-2016
	session			Attempted	% Successful	Attempted	% Successful	Attempted	% Successful	Attempted	% Successfu
		FA	Full term					62	100%	67	100%
	CJK0001	SP	Full term					73	99%	82	100%
		SU	Full term							26	100%
		FA	Full term	59	95%	60	98%				
	CJK0007	SP	Full term	85	95%	93	89%				
		SU	Full term	29	100%	21	100%	26	100%		
		FA	Full term	61	89%	58	100%				
	CJK0008	SP	Full term	83	98%	92	93%				
		SU	Full term	30	100%	20	100%	26	100%		
		FA	Full term	27	96%	58	100%				
	CJK0011	SP	Full term	88	98%	91	97%				
		SU	Full term	60	98%	44	100%	25	92%		
		FA	Full term					60	100%	65	97%
	CJK0012	SP	Full term					72	99%	83	94%
		SU	Full term							26	96%
051 - Law		FA	Full term					60	98%	31	94%
nforcement	CJK0013	SP	Full term					72	97%	89	99%
Recruit		SU	Full term							25	100%
		FA	Full term					58	100%	65	97%
	CJK0014	SP	Full term					31	100%	83	93%
		SU	Full term							64	95%
		FA	Full term	59	95%	28	100%				
	CJK0017	SP	Full term	51	94%	121	98%				
		SU	Full term	28	96%	46	100%	26	96%		
		FA	Full term	89	89%	82	94%	91	96%	59	97%
	CJK0020	SP	Full term	53	87%	61	87%	75	91%	61	97%
		SU	Full term	32	100%	29	97%	32	88%		
		FA	Full term	46	100%	35	97%	54	98%	66	98%
	CJK0031	SP	Full term	69	99%	74	99%	102	99%	103	93%
		SU	Full term	61	100%	68	99%	79	97%	54	98%
		FA	Full term	61	75%	75	89%	85	89%	82	91%
	CJK0040	SP	Full term	89	87%	78	91%	90	90%	73	92%
		SU	Full term	68	90%	43	95%	61	90%	41	95%

Course Success Rates by Multiple Session/Sub-session Only (4 of 8)

Major, Associated Courses and Sub-				2012-2013		2013-2014		201	4-2015	2015-2016	
	session			Attempted	% Successful						
		FA	Full term	45	98%	30	93%	56	96%	77	100%
	CJK0051	SP	Full term	74	96%	74	96%	108	99%	71	97%
		SU	Full term	58	97%	80	98%	87	94%	42	98%
		FA	Full term	80	96%	45	100%				
	CJK0061	SP	Full term	86	97%	87	99%				
		SU	Full term	32	100%	23	100%	57	98%		
		FA	Full term	81	99%	27	100%	31	100%		
	CJK0062	SP	Full term	58	100%	56	100%				
		SU	Full term	32	97%	68	97%	53	98%		
		FA	Full term					59	100%	31	97%
1051 - Law	CJK0064	SP	Full term					32	100%	60	100%
Enforcement		SU	Full term							64	98%
Recruit	CJK0065	FA	Full term					32	100%	30	97%
	CJR0003	SP	Full term					58	100%	61	98%
		FA	Full term	53	98%	70	100%	53	100%	62	98%
	CJK0071	SP	Full term	83	96%	56	98%				
		SU	Full term	32	97%	25	100%	28	100%		
		FA	Full term	55	100%	42	100%	55	100%		
	CJK0076	SP	Full term	58	98%	83	99%				
		SU	Full term	59	98%	24	100%	28	96%		
		FA	Full term					33	100%	54	94%
	CJK0077	SP	Full term					26	100%	62	94%
		SU	Full term							69	99%

Course Success Rates by Multiple Session/Sub-session Only (5 of 8)

Major, Asso	Major, Associated Courses and Sub-				2012-2013		2013-2014		2014-2015		2015-2016	
	session			Attempted	% Successful							
		FA	Full term							24	100%	
	CJK0078	SP	Full term							89	99%	
		SU	Full term							69	99%	
		FA	Full term	25	96%	42	100%	53	100%			
	CJK0082	SP	Full term	55	98%	57	100%					
		SU	Full term	92	100%	49	100%	54	100%			
		FA	Full term	52	98%	70	100%	54	100%			
	CJK0083	SP	Full term	83	98%	57	98%					
		SU	Full term	32	100%	23	100%	28	100%			
	CJK0084	SP	Full term							91	97%	
		SU	Full term							62	97%	
	CJK0086	FA	Full term	52	98%	69	100%	53	100%			
		SP	Full term	84	98%	56	100%					
1051 - Law Enforcement		SU	Full term	32	97%	23	100%	28	100%			
Recruit	CJK0087	FA	Full term							24	100%	
		SP	Full term							62	100%	
		SU	Full term							69	99%	
	CJK0088	SP	Full term							62	97%	
	Cortobo	SU	Full term							62	97%	
		FA	Full term					33	100%			
	CJK0092	SP	Full term					56	100%	90	99%	
		SU	Full term							62	97%	
		FA	Full term	59	95%	58	98%	59	97%	65	95%	
	CJK0096	SP	Full term	79	92%	92	91%	72	93%	82	61%	
		SU	Full term	29	83%	19	95%	26	88%	26	92%	
		FA	Full term	85	99%	71	100%	53	100%	54	98%	
	CJK0422	SP	Full term	53	100%	27	100%	58	100%	61	100%	
		SU	Full term	92	100%			54	100%	69	100%	

Course Success Rates by Multiple Session/Sub-session Only (6 of 8)

Major, Ass	ociated Cou	rses a	and Sub-	2012	2-2013	2013-2014		201	4-2015	2015-2016	
	session			Attempted	% Successful						
		FA	Full term	14	86%	33	100%	32	88%	25	100%
	FFP0010	SP	Full term	24	92%	26	92%	43	98%	25	100%
1056 - Fire		SU	Full term	15	87%					14	100%
Fighter		FA	Full term	12	100%	34	100%	30	100%	42	100%
	FFP0020	SP	Full term	22	100%	28	100%	42	100%	25	96%
		SU	Full term	16	94%						
			A term							27	100%
		FA	B term	33	85%	26	69%	11	73%		
			Full term	25	92%	24	83%				
	CCJ1010	SP	A term			23	91%				
			B term	22	55%	26	73%	31	48%	32	75%
			Full term	41	88%	19	79%	20	80%		
		SU	Full term	37	86%	15	100%	21	67%	17	47%
		FA	A term	22	82%	22	55%	28	75%	28	64%
			B term	32	59%	21	52%				
2039 -			Full term	39	85%	25	80%	32	59%		
Criminal Justice Tech	CCJ1020		A term	21	86%	20	75%	39	77%	58	79%
Bridge	•	SP	B term	21	52%	25	52%				
_			Full term	22	86%	21	86%				
		SU	Full term	38	84%	21	71%	10	80%	18	72%
		Ε.Δ	A term					24	67%		
		FA	B term			20	60%				
	CCJ2647	e D	A term					22	86%		
		SP	B term			26	69%				
		SU	Full term	25	96%	22	91%	22	86%		
	CCJ2650	FA	B term							22	59%
	CCJ2650	SP	A term							15	73%

Course Success Rates by Multiple Session/Sub-session Only (7 of 8)

			2012-2013		2013-2014		201	4-2015	2015-2016		
Major, Associa	Major, Associated Courses and Sub-session			Attempted	% Successful						
		FA	Full term	6	100%	5	100%				
	CCJ2949	SP	Full term	9	100%						
		SU	Full term	5	100%	5	80%				
		FA	B term	30	70%	21	57%	17	59%	25	76%
		ГА	Full term	10	100%	21	95%				
	CJC1000		A term							16	88%
	CJC 1000	SP	B term	32	66%	23	61%	15	80%		
			Full term					10	90%		
		SU	Full term	20	80%	22	73%	12	67%	15	87%
	CJE1670	FA	B term					28	79%	27	85%
039 - Criminal		SP	A term	24	96%						
ustice Tech.	CJE1070	3P	B term			27	81%	25	56%	28	86%
Bridge		SU	Full term	18	94%			20	75%	14	79%
	CJE2304	FA	A term							11	73%
	GJE2304	SP	B term							8	88%
		FA	B term					22	68%	38	55%
		ГА	Full term	21	90%	23	78%				
	CJJ2002	SP	B term					29	59%	23	74%
		3P	Full term	35	94%	38	89%				
		SU	Full term	22	82%	25	92%	22	86%	12	58%
		FA	A term	24	83%	24	67%	26	58%	15	67%
	CJT2100	SP	A term			29	86%	20	60%	20	90%
		SU	Full term			23	87%	22	68%	14	71%

Course Success Rates by Multiple Session/Sub-session Only (8 of 8)

Major, A	ssociated (Cour	ses and	2012-2013		2013-2014		2014-2015		2015-2016	
	Sub-session			Attempted	% Successful						
		FA	A term							2	100%
		FA	Full term	1	0%	1	0%				
	FFP1799	SP	A term	1	100%					1	100%
2056- Fire Science Tech.		3P	Full term	1	100%						
		SU	Full term	1	0%	1	100%			1	100%
		FA	Full term							3	100%
	FFP2949	SP	Full term							2	100%
		SU	Full term							1	100%
		FA	Full term	24	100%	16	88%	16	94%	21	95%
2208- EMS	EMS2659	SP	Full term	11	82%	11	100%			15	100%
	_		SU	Full term	10	100%	7	100%	8	88%	12

Average Class Size by Course (1 of 3)

Maior and	Major and Associated		2012-2013		2013-2014		2014-2015		2015-2016	
	ırses	Sections	Avg. Size							
	EMS2603	3	13	3	14	2	22	3	17	
0957-	EMS2604	3	15	3	13	2	16	3	20	
Paramedic	EMS2605	3	15	3	11	2	12	3	16	
	Total	9	14	9	13	6	16	9	18	
	EMS1119	6	24	6	23	6	26	6	25	
0960- EMT	EMS1335					19	8	22	7	
	Total	6	24	6	23	25	13	28	11	
	CJK0100	1	10							
	CJK0101	1	10							
	CJK0102	1	10							
	CJK0270	1	11							
	CJK0285	1	11							
	CJK0286	1	11							
4050	CJK0300	2	16	2	18	2	20	3	15	
1050-	CJK0305	2	16	2	18	2	20	3	15	
Correctional Officer	CJK0310	2	16	2	18	2	20	3	15	
Recruit	CJK0315	2	15	2	18	2	20	3	15	
Recruit	CJK0320	2	14	2	18	2	20	3	15	
	CJK0325	2	14	2	17	2	20	3	15	
	CJK0330	2	14	2	17	2	20	3	15	
	CJK0335	2	14	2	18	2	20	3	14	
	CJK0340	2	14	2	15	2	18	3	15	
	CJK0480	1	11							
	Total	25	14	18	17	18	19	27	15	

Average Class Size by Course (2 of 3)

		_			2010-0011		,	2015-2016	
14-1	'- (- 1 0	2012	-2013	2013	-2014	2014	-2015	2015	-2016
Major and As	Major and Associated Courses		Avg. Size	Sections	Avg. Size	Sections	Avg. Size	Sections	Avg. Size
	CJK0001					4	34	6	29
CJK0007 CJK0008 CJK0011 CJK0012	CJK0007	6	29	6	29	1	26		
	CJK0008	6	29	6	28	1	26		
	CJK0011	6	29	7	28	1	25		
	CJK0012					4	33	6	29
	CJK0013					4	33	5	29
	CJK0014					3	30	7	30
	CJK0017	5	28	7	28	1	26		
	CJK0020	12	15	12	14	12	17	8	15
	CJK0031	8	22	8	22	9	26	9	25
	CJK0040	10	22	8	25	8	30	8	25
	CJK0051	8	22	8	23	9	28	8	24
	CJK0061	7	28	6	26	2	29		
	CJK0062	6	29	6	25	3	28		
1051- Law	CJK0064					3	30	5	31
Enforcement	CJK0065					3	30	5	31
Recruit	CJK0071	6	28	6	25	3	27		
	CJK0076	6	29	6	25	3	28		
	CJK0077					2	30		
	CJK0078					2	29	6	31
	CJK0082	6	29	6	25	4	27	6	30
	CJK0083	6	28	6	25	3	27		
	CJK0084					3	30	5	31
	CJK0086	6	28	6	25	3	27		
	CJK0087					2	30	5	31
	CJK0088					3	30	4	31
	CJK0092					3	30	5	30
	CJK0096	6	28	6	28	5	31	6	29
	CJK0280	1	11						
	CJK0422	16	14	8	12	12	14	12	15
	Tota	al 127	24	118	24	116	26	116	26

To prevent data from skewing, excludes labs, OJT, clinicals, private/performance, open lab, co-op, directed independent study and internships.

Average Class Size by Course (3 of 3)

Major and Asse	naisted Courses	2012	-2013	2013	-2014	2014	-2015	2015	-2016
Major and Asso	ociated Courses	Sections	Avg. Size						
1056- Fire	FFP0010	3	18	2	30	3	25	3	21
Fighter	FFP0020	3	17	2	31	3	24	3	22
rigiller	Total	6	17	4	30	6	25	6	22
	CCJ1010	7	23	6	22	4	21	3	25
	CCJ1020	9	22	7	22	6	18	4	26
	CCJ1080							1	12
2020 Oriminal	CCJ2647	1	25	3	23	3	23	1	29
2039- Criminal Justice	CCJ2650							2	19
Technology	CJC1000	4	23	5	17	4	14	3	19
	CJE1670	2	21	1	27	3	24	3	23
Bridge	CJE2304					1	14	2	10
	CJJ2002	4	20	5	17	3	24	3	24
	CJT2100	1	24	3	25	3	23	3	16
	Total	28	22	30	21	27	20	25	21
	FFP1510							1	5
	FFP1810							1	6
	FFP2120							1	7
2056 – Fire	FFP2521							1	4
	FFP2540							1	7
	FFP2741							1	6
	FFP2770							1	5
	FFP2811							1	2
	Total							8	5
	School Total							219	21

Instructional Method	2015-2016 Average Size
Hybrid	21
Lecture	22
Online	30
College Total	25

Licensing Exam

	2008/09	2009/10	2010/11	2011/12	2012/13	2013/14	2014/15
Corrections	92.3%	86%	90%	90%	89%	86%	84%
Emergency Medical Technician	74.4%	76.3%	77.2%	77.5%	76.5%	76%	N/A
Firefighting	83.1%	89%	95%	93%	88%	88%	91%
Law Enforcement	91.1%	88%	84%	89%	91%	90%	83%
Paramedic	100%	100%	99.2%	100%	100%	97.2%	N/A

Source: Daytona State Department Chairs are solicited for this data.

Graduation Rates (1 of 2)

	First Fall Term in M	lajor		Gradı	uation	
Major	Fall Term	# Students	Graduated within 150% Time	Graduation Rate	Graduated within 200% Time	Graduation Rate
	FA12	6	5	83.3%	5	83.3%
0957- Paramedic	FA13	6	5	83.3%	5	83.3%
	FA14 – 200% in progress	9	5	55.6%	7	77.8%
	FA12	48	37	77.1%	37	77.1%
0960- Emergency Medical	FA13	43	41	95.3%	41	95.3%
Technician	FA14	62	52	83.9%	52	83.9%
	FA15 – 200% in progress	40	34	85.0%	34	85.0%
	FA12	25	19	76.0%	19	76.0%
1050- Correctional Officer	FA13	13	10	76.9%	10	76.9%
Recruit Training	FA14	24	19	79.2%	19	79.2%
	FA15 – 200% in progress	25	24	96.0%	24	96.0%
	FA12	84	69	82.1%	69	82.1%
1051- Law Enforcement	FA13	95	84	88.4%	85	89.5%
Recruit Training	FA14	102	93	91.2%	93	91.2%
	FA15 – in progress	70	59	84.3%	59	84.3%

Less than College average (150%- 44.8%, 200%- 49.23%)

Graduation Rates (2 of 2)

	First Fall Term in M	lajor		Gradu	uation	
Major	Fall Term	# Students	Graduated within 150% Time	Graduation Rate	Graduated within 200% Time	Graduation Rate
	FA12	25	23	92.0%	23	92.0%
1056- Fire Fighter	FA13	33	30	90.9%	30	90.9%
	FA14	32	29	90.6%	29	90.6%
	FA15 – 200% in progress	40	37	92.5%	37	92.5%
2039- Criminal Justice	FA10	49	12	24.5%	12	24.5%
	FA11	38	6	15.8%	7	18.4%
Technology Bridge	FA12 - 200% in progress	42	9	21.4%	11	26.2%
	FA13 – in progress	31	3	9.7%	3	9.7%
	FA10	22	0	0.0%	0	0.0%
2056- Fire Science	FA11	17	2	11.8%	2	11.8%
Technology	FA12 – 200% in progress	11	0	0.0%	0	0.0%
	FA13 – in progress	10	0	0.0%	0	0.0%
	FA10	*				
2208- Emergency Medical	FA11	59	7	11.9%	8	13.6%
Services	FA12	50	6	12.0%	6	12.0%
	FA13 – in progress	56	8	14.3%	8	14.3%

Less than College average (150%- 44.8%, 200%- 49.23%)

Fall terms include prior Summer term enrollment in major. Graduation within 200% time includes graduates within 150% time.

* 2208 was 3506- AAS degree prior to 2011.

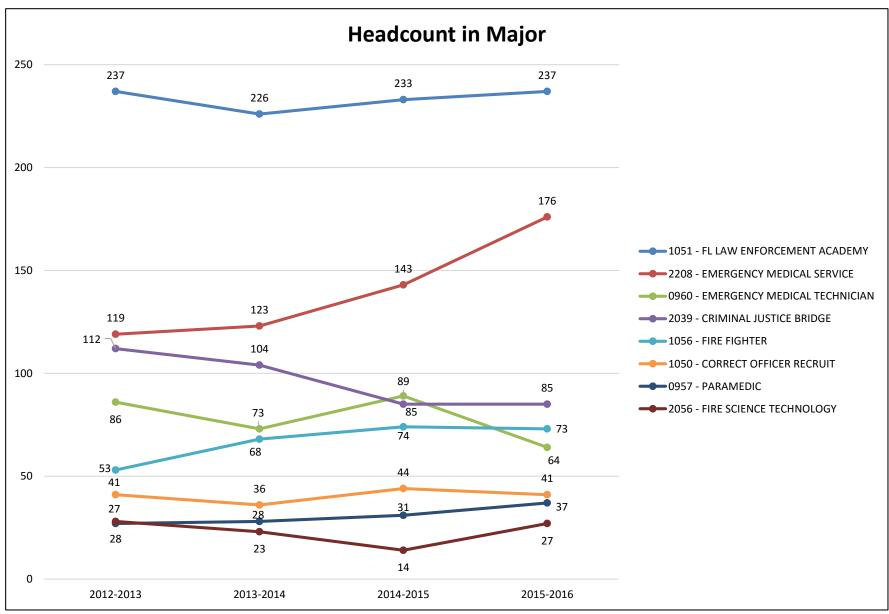
Retention Rates (1 of 2)

Major	Cohort	Registered	Exclusions	Adjusted	Retaine	ed by DSC		ined by ogram	Total Retained
,	Year			Cohort	N	%	N	%	
	2011	26	20	6	1	16.67%	1	16.67%	33.33%
0957- PARAMEDIC	2012	19	14	6	1	33.33%	1	16.67%	50.00%
U957- PARAMEDIC	2013	10	8	2	0	0.00%	0	0.00%	0.00%
	2014	21	12	9	0	0.00%	4	44%	44.00%
0960- EMERGENCY	2011	46	28	18	3	16.67%	1	5.56%	22.22%
	2012	26	12	14	6	42.86%	0	0.00%	42.86%
MEDICAL TECHNICIAN	2013	32	24	8	1	12.50%	0	0.00%	12.50%
	2014	54	31	23	6	26.09%	0	0.00%	26.09%
	2011	11	11	0			N/A		
1050- CORRECT	2012	22	18	4	1	25.00%		0%	25.00%
OFFICER RECRUIT	2013	13	9	4	0	0.00%	1	25.00%	25.00%
	2014	27	20	7	0	0.00%	0	0.00%	0.00%
	2011	98	88	10	3	30.00%	1	10.00%	40.00%
1051- FLA LAW	2012	103	87	16			2	12.50%	12.50%
ENFORCEMENT ACADEMY	2013	105	87	18	2	11.11%	1	5.56%	16.67%
	2014	117	99	18	0	0.00%	0	0.00%	0.00%

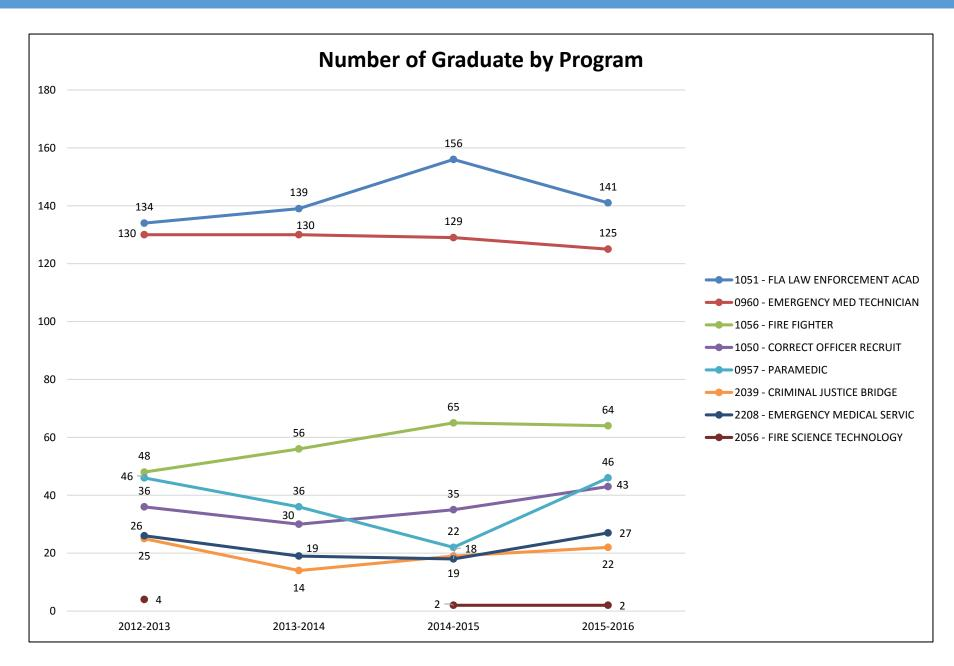
Retention Rates (2 of 2)

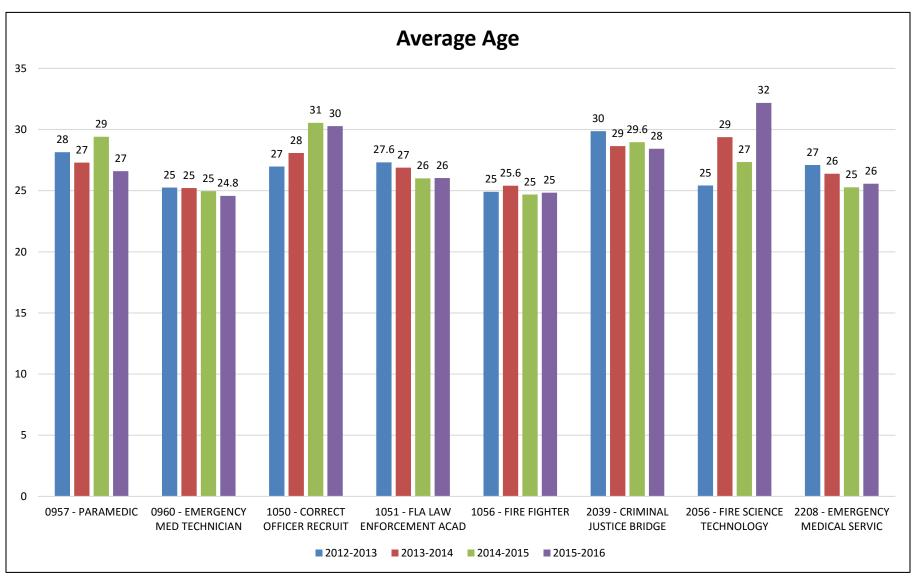
Maior	Cohort	Registered	Exclusions	Adjusted	Retaine	ed by DSC		ned by gram	Total Retained	
je:	Year			Cohort	N	%	N	%	4.76% 40.00% 22.22% 12.50% 48.21% 46.55% 31.03% 45.45% 20.59% 47.06% 25.00%	
	2011	45	24	21	1	4.76%	0	0.00%	4.76%	
JUSTICE BRIDGE 2056- FIRE SCIENCE TECHNOLOGY 2208- EMERGENCY	2012	16	11	5	1	20.00%	1	20.00%	40.00%	
1056- FIRE FIGHTER	2013	40	31	9	2	22.22%	0	0.00%	22.22%	
	2014	45	29	16	2	12.50%	0	0.00%	12.50%	
	2011	75	19	56	10	17.86%	17	30.36%	48.21%	
2039- CRIMINAL	2012	71	14	58	6	12.07%	20	34.48%	46.55%	
JUSTICE BRIDGE	2013	68	10	58	7	12.07%	11	18.97%	31.03%	
JUSTICE BRIDGE	2014	40	7	33	5	15.15%	10	30.30	45.45%	
	2011	35	1	34	5	14.71%	2	5.88%	20.59%	
2056- FIRE SCIENCE	2012	16		16	3	18.75%	6	37.50%	56.25%	
TECHNOLOGY	2013	17		17	6	35.29%	2	11.76%	47.06%	
	2014	5	1	4	0	0.00%	1	25.00%	25.00%	
	2011	57	2	58	5	10.34%	10	17.24%	27.59%	
2208- EMERGENCY	2012	66	8	60	7	13.33%	8	13.33%	26.67%	
MEDICAL SERVICES	2013	73	9	68	11	19.12%	5	7.35%	26.47%	
	2014	78	10	75	12	17.33%	15	20.00%	37.33%	

	Placement Rates												
		2010	2010/11 2011/12				2012/13		2013/14				
Program Title	Major(s)	DSC%	FCS %	DSC%	FCS%	DSC%	FCS%	DSC%	FCS%	Annual Salary			
Correctional Officer Recruit Training (Limited Access Program)	1050	89%	92%	96%	88%	78%	87%	90%	83%	\$ 41,360			
Criminal Justice Technology Bridge (Limited Access Program)	2039, 2239	100%	85%	96%	84%	91%	82%	86%	75%	\$ 48,568			
Emergency Medical Services (Limited Access Program)	2208, 2108	Previou AAS de progi	egree	100%	84%	76%	74%	59%	68%	\$ 57,580			
Emergency Medical Technician (Limited Access Program)	0960	81%	79%	74%	78%	72%	75%	70%	76%	\$ 32,340			
Fire Fighter (Limited Access Program)	1056	84%	88%	89%	89%	94%	90%	57%	79%	\$ 28,856			
Fire Science Technology	2056	100%	87%	100%	68%	100%	92%	N/A	N/A	\$ **,***			
Florida Law Enforcement Academy (Limited Access Program)	1051	73%	79%	71%	76%	67%	79%	69%	67%	\$ 35,324			
Paramedic (Limited Access Program)	0957	94%	91%	96%	90%	57%	66%	46%	65%	\$ 40,572			



College Enrollment Decreased: 7.9%(12/13); 3%(13/14); 0.73%(14/15); 1.14% (15/16)

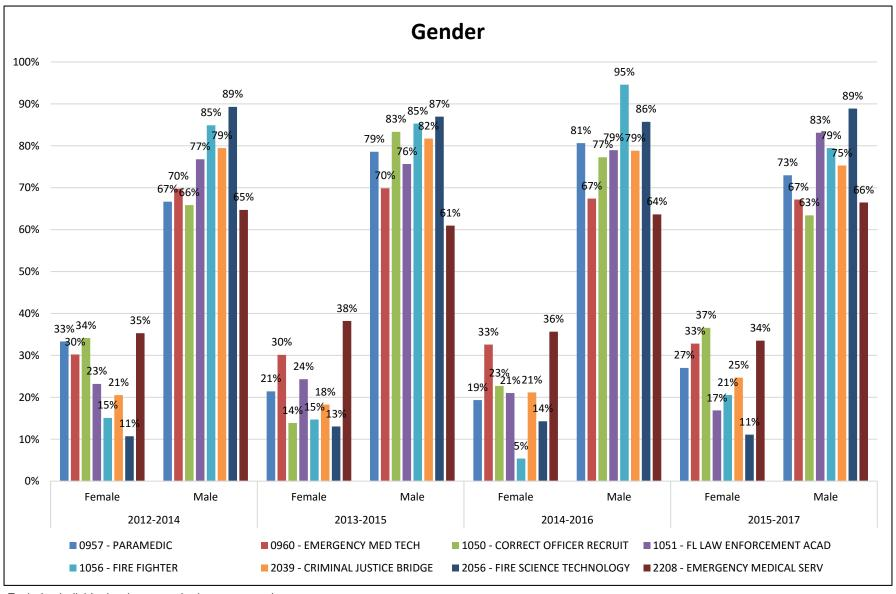




Calculation excludes individuals whose birthdates are not reported.

Source: IR Program Assessment Data

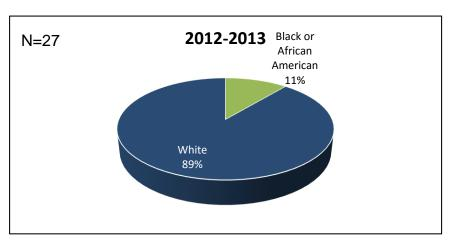
Major	2012-2013	2013-2014	2014-2015	2015-2016
All Programs	27	27	27	27
Daytona State College	27	27	26	26

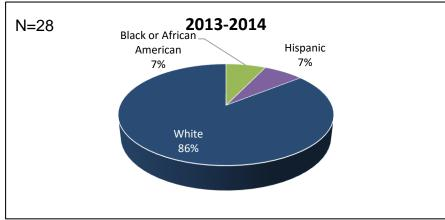


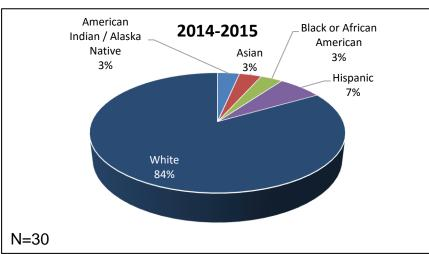
Excludes individuals whose gender is not reported.

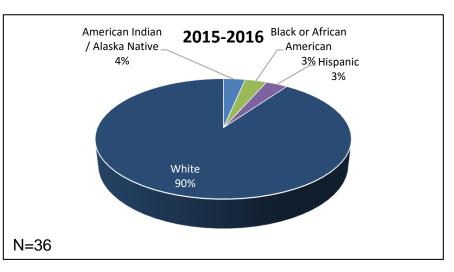
Major	2012-2013		2013-2014		2014-2015		2015-2016	
	Female	Male	Female	Male	Female	Male	Female	Male
Daytona State College	60%	40%	59%	41%	60%	40%	60%	40%

Race / Ethnicity Paramedic #095700



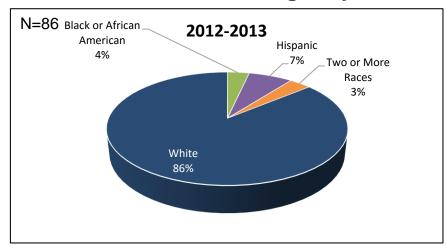


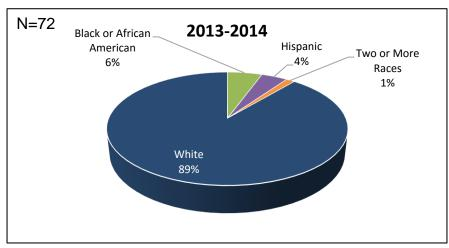


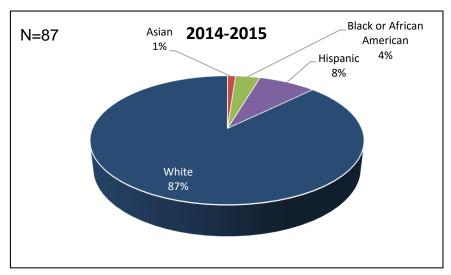


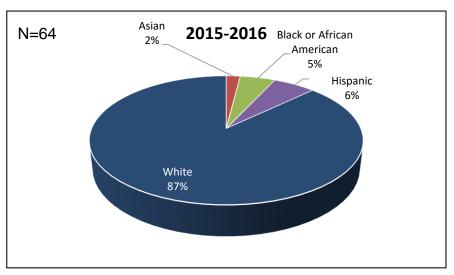
DSC Averages 2015-2016												
Amer Indian/ Alaska Native	Asian	Black or African Amer	Hispanic	Nat Hawaiian Pacif Islander	2 or More Races	White						
0%	2%	14%	14%	0%	2%	66%						

Race / Ethnicity Emergency Medical Technician #096000



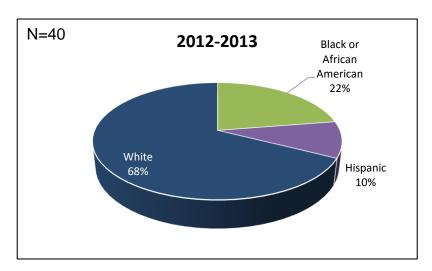


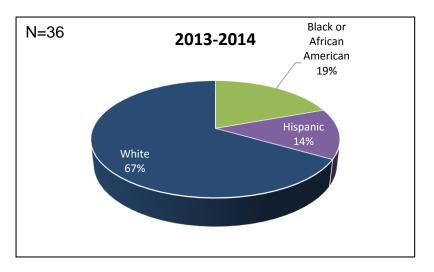


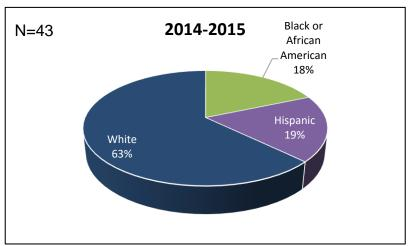


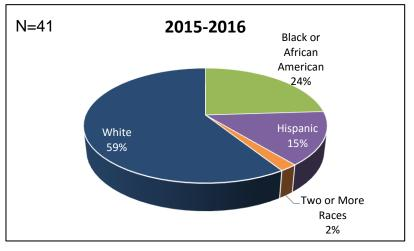
DSC Averages 2015-2016							
Amer Indian/ Alaska Native	Asian	Black or African Amer	Hispanic	Nat Hawaiian Pacif Islander	2 or More Races	White	
0%	2%	14%	14%	0%	2%	66%	

Race / Ethnicity Correctional Officer Recruit Training #105000



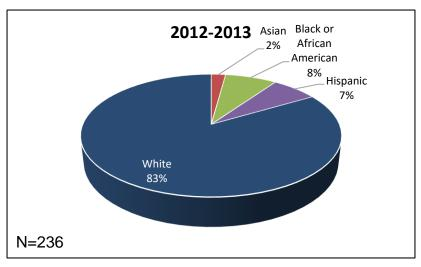


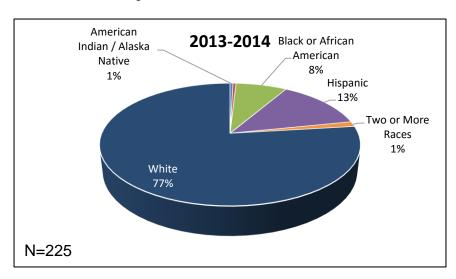


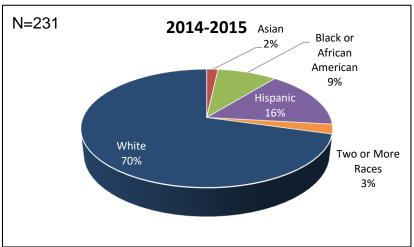


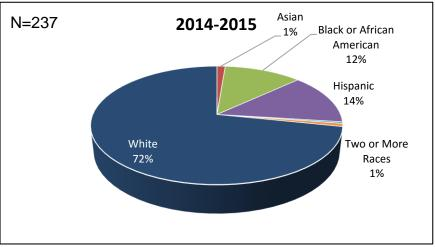
DSC Averages 2015-2016							
Amer Indian/ Alaska Native	Asian	Black or African Amer	Hispanic	Nat Hawaiian Pacif Islander	2 or More Races	White	
0%	2%	14%	14%	0%	2%	66%	

Race / Ethnicity Florida Law Enforcement Academy #105100



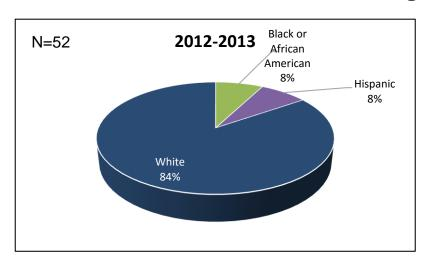


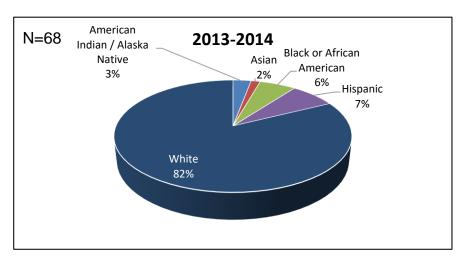


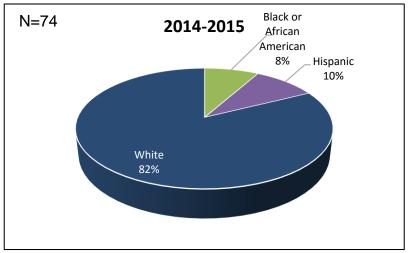


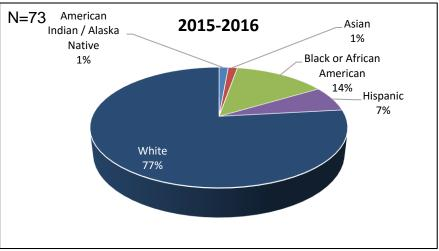
DSC Averages 2015-2016							
Amer Indian/ Alaska Native	Asian	Black or African Amer	Hispanic	Nat Hawaiian Pacif Islander	2 or More Races	White	
0%	2%	14%	14%	0%	2%	66%	

Race / Ethnicity Fire Fighter #105600



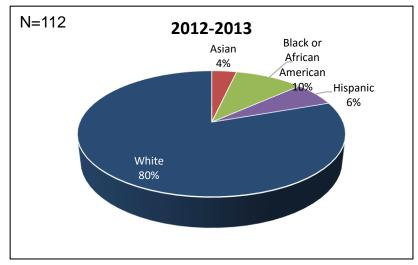


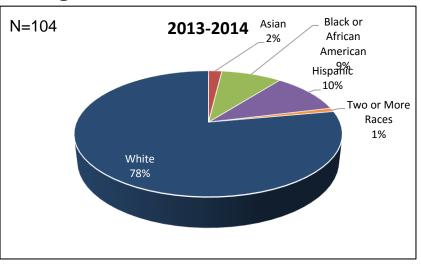


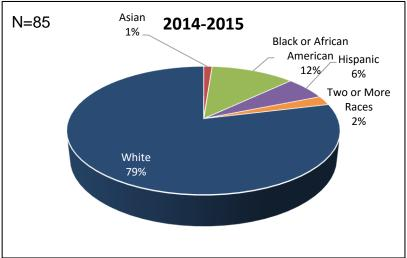


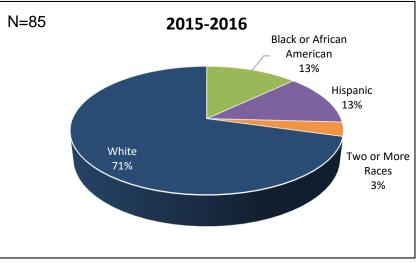
DSC Averages 2015-2016								
Amer Indian/ Alaska Native	Asian	Black or African Amer	Hispanic	Nat Hawaiian Pacif Islander	2 or More Races	White		
0%	2%	14%	14%	0%	2%	66%		

Race / Ethnicity Criminal Justice Bridge #203900



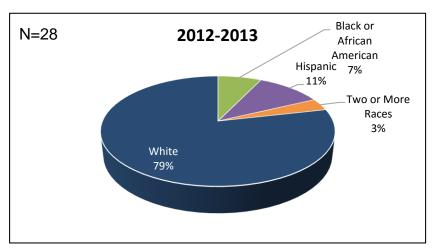


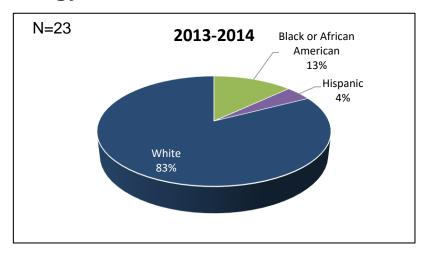


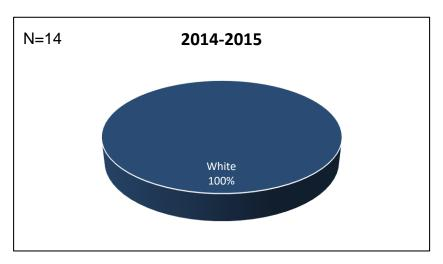


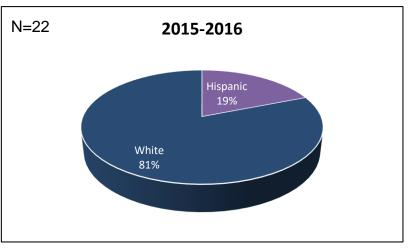
DSC Averages 2015-2016							
Amer Indian/ Alaska Native	Asian	Black or African Amer	Hispanic	Nat Hawaiian Pacif Islander	2 or More Races	White	
0%	2%	14%	14%	0%	2%	66%	

Race / Ethnicity Fire Science Technology #205600



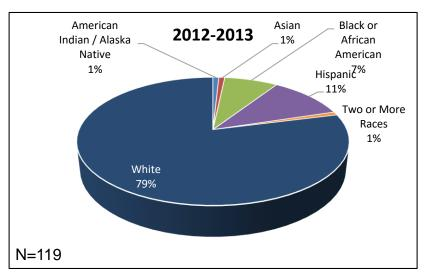


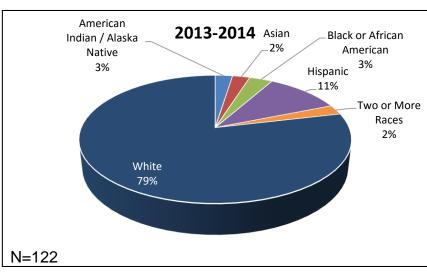


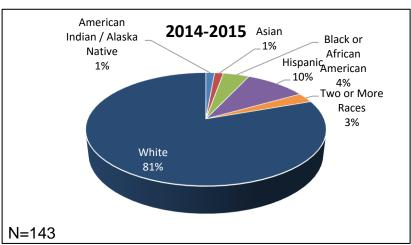


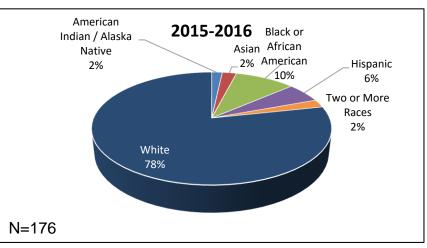
DSC Averages 2015-2016								
Amer Indian/ Alaska Native	Asian	Black or African Amer	Hispanic	Nat Hawaiian Pacif Islander	2 or More Races	White		
0%	2%	14%	14%	0%	2%	66%		

Race / Ethnicity Emergency Medical Service #220800









DSC Averages 2015-2016								
Amer Indian/ Alaska Native	Asian	Black or African Amer	Hispanic	Nat Hawaiian Pacif Islander	2 or More Races	White		
0%	2%	14%	14%	0%	2%	66%		