# ASSESSMENT DAY

College of Arts and Sciences
School of World Languages and Speech
October 21, 2016

# Academic Assessment

	LEVEL	FOCUS	CONDUCTED BY	FREQUENCY
Academic Success Committee	Program	Quality of assessment practices	Committee of peers	Years 1 & 2
Instructional Program Review	Program / Cluster	<ul> <li>Enrollment, retention, completion</li> <li>Industry certifications and job placement</li> <li>Program budget and staffing</li> <li>Advisory committees</li> <li>Curriculum changes</li> </ul>	Committee of peers	Year 3
Assessment Day	Course/ Program	<ul> <li>Enrollment by demographics</li> <li>Graduation and retention</li> <li>Average class size</li> <li>Course success rate</li> <li>Placement rate</li> <li>SLOs, PLOs and ILOs</li> </ul>	Program Chair and Faculty	Years 1, 2, 3

# Courses

Reading and Conversation II

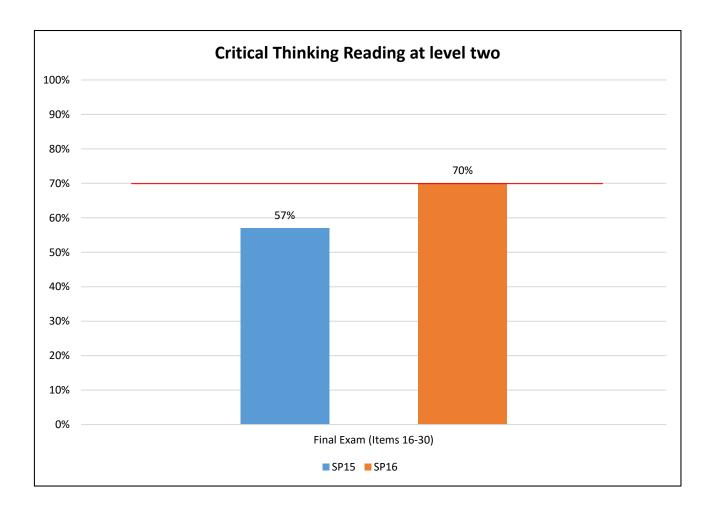
**ASL1430** Fingerspelling ASL2140 American Sign Language I ASL2150 American Sign Language II ASL2160 American Sign Language III ASL2200 American Sign Language IV ASL2510 Introduction to Deaf Culture FRE1120 Elementary French I ASL2905 Directed Study in American FRE1121 Elementary French II Concentrated Concentrated Sign Language FRE2220 Intermediate French FRE2221 Intermediate French FRE2905 Directed Study In French Reading and Conversation I Reading and Conversation II **GER2220** Intermediate German GER1120 Elementary German I **GER1121** Elementary German II Concentrated Reading and Conversation I Concentrated **GER2221** Intermediate German ITA1120 Elementary Italian I **GER2905** Directed Study in German Reading and Conversation II Concentrated ITA1121 Elementary Italian II ITA2220 Intermediate Italian Reading ITA2221 Intermediate Italian Reading Concentrated and Conversation I and Conversation II SPC2608 Oral Communications/Research/Presentati ITA2905 Directed Study in Italian SPC2511 on Skills SPN1120 Elementary Spanish I SPN1121 Elementary Spanish II SPN2220 Intermediate Spanish Concentrated Concentrated Reading and Conversation I SPN2221 Intermediate Spanish SPN2905

# Last Assessment Day – Action Items

#### 10/30/2015:

- Add an online grammar component for the spoken languages;
- Study possibility of offering the grammar component for SI;
- Increase the success rate of first level language students;
- Provide a grade norming session for all faculty teaching s specific course;
- Professional Development for faculty for common terminology to use when addressing students problems/lack of motivation/questions;
- Speech rubric for participation and review outcomes for Speech;
- Research the possibility of a language academy.

# Course Assessment Data - SPN1121



# Course Assessment Data – SPC2608

- Gain confidence by utilizing techniques for managing public speaking anxiety.
- 2. Organize and structure a speech in a logical and grammatically correct manner.
- 3. Identify authoritative sources of information and to properly share research through effective oral citations and a correctly formatted MLA or APA reference page.
- 4. Increase listening skills and retention of information.
- 5. Establish and demonstrate persuasive techniques.

#### **Course Success Rate**

Departm	ent and	201	2-2013	201	3-2014	201	4-2015	2015	-2016
Associated	d Courses	Attempted	% Successful						
	ASL1430							12	83%
	ASL2140	401	83%	375	83%	315	75%	290	70%
	ASL2140L	55	91%						
	ASL2150	260	88%	237	95%	190	86%	203	91%
	ASL2150L	48	94%						
	ASL2160	48	92%	36	86%	33	88%	18	89%
	ASL2160L	12	100%						
	ASL2200	25	84%	20	60%	11	91%	13	85%
	ASL2905	5	80%						
	FRE1120	70	54%	61	57%	47	60%	45	69%
	FRE1121	16	50%	28	86%	35	69%	19	63%
	FRE2220	3	100%	5	80%	5	100%	10	90%
	FRE2221	3	100%	3	100%	5	100%	3	100%
	FRE2905	1	100%	2	100%				
World	GER1120	26	65%	30	53%	29	59%	25	76%
Languages &	GER1121	15	100%	14	71%	18	72%	16	88%
Speech	GER2220			1	100%			3	67%
	GER2905					5	80%	3	67%
	ITA1120	22	64%	25	36%	42	29%		
	ITA1121	12	83%			8	75%		
	ITA2220			2	100%				
	ITA2221			2	100%				
	ITA2905					6	100%	4	100%
	SPC2608			2098	82%	2499	86%	2763	85%
	SPN1120	641	57%	542	56%	461	57%	479	56%
	SPN1120L	119	75%						
	SPN1121	459	63%	285	69%	258	79%	288	73%
	SPN1121L	101	73%						
	SPN2220	15	100%	26	88%	21	100%	14	100%
	SPN2221	15	100%	22	100%	21	100%	10	100%
	SPN2905	1	100%	2	100%				
	Total	2373	71%	3816	78%	4009	80%	4218	80%

### **Course Success Rate by Campus – Multiple Campuses Only**

Departme	nt and Ass	sociated Courses	201	2-2013	201	3-2014	201	14-2015	2015	i-2016	
	and Car	npus	Attempted	% Successful							
		Daytona	281	83%	259	81%	201	74%	160	65%	
	A CL 24 40	Deland	51	78%	52	81%	50	74%	49	86%	1
	ASL2140	Flagler/Palm Cst	24	83%	26	88%	25	76%	51	63%	
		New Smyrna Beach	45	87%	38	89%	39	82%	30	80%	
		Daytona	183	89%	166	98%	104	91%	102	90%	
	A CL 24 F O	Deland	40	85%	24	83%	24	92%	38	92%	
	ASL2150	Flagler/Palm Cst	20	95%	15	87%	27	56%	35	91%	1
		New Smyrna Beach	17	82%	32	91%	35	91%	28	93%	
		Daytona			1117	82%	1294	84%	1331	84%	•
		Deland			396	80%	486	86%	565	87%	1
World	SPC2608	Deltona			153	82%	188	89%	206	86%	
Languages & Speech		Flagler/Palm Cst			294	86%	371	90%	385	87%	
		New Smyrna Beach			138	83%	160	93%	178	84%	
		Daytona	395	56%	326	56%	277	55%	296	51%	
		Deland	136	71%	112	71%	79	82%	94	76%	
	SPN1120	Deltona	22	59%	22	55%	23	48%	25	52%	1
		Flagler/Palm Cst	47	43%	50	50%	38	53%	18	50%	
		New Smyrna Beach	23	30%			20	35%	26	46%	1
		Daytona	277	59%	176	65%	150	80%	140	80%	
	CDN4404	Deland	95	74%	73	78%	68	87%	82	82%	
	SPN1121	Deltona	14	71%	10	90%	11	91%	12	58%	
		Flagler/Palm Cst	33	55%	9	100%	11	64%	15	47%	

Excludes fully online courses. Years are reporting years, SU through SP. Blank cells or missing years indicate no enrollment.

## **Course Success Rate by Campus**

Maianan	Don't and Commun	201	12-2013	201	3-2014	201	4-2015	2015	-2016
wajor or i	Dept. and Campus	Attempted	% Successful						
	Daytona	1379	71%	2316	77%	2300	78%	2224	78%
	Deland	322	75%	657	78%	707	85%	828	86%
World Languages & Speech	Deltona	36	64%	185	79%	222	85%	231	83%
α σρ <del>εε</del> ση	Flagler/Palm Cst	124	62%	394	82%	472	83%	501	83%
	New Smyrna Beach	85	71%	208	85%	254	86%	277	79%
	Total	1946	71%	3760	78%	3955	81%	4061	80%

Excludes fully online courses. Years are reporting years, SU through SP. Blank cells or missing years indicate no enrollment.

### Course Success Rate by Instructional Method – Multiple Methods Only (1 of 2)

	ociated Cou		2012	2-2013	2013	3-2014	2014	-2015	201	5-2016
Instru	uctional Met	hod	Attempted	% Successful						
	ASL2140	DIS			1	100%				
	ASLZ140	Lecture	401	83%	374	83%	315	75%		
	ASL2150	DIS			1	100%				
	ASLZISU	Lecture	260	88%	236	95%	190	86%		
	ASL2160	Hybrid			14	71%	33	88%		
	ASLZIOU	Lecture	48	92%	22	95%				
	ASL2200	Hybrid			20	60%	11	91%		
	ASLZZ00	Lecture	25	84%						
		Hybrid	46	67%	57	54%	47	60%		
World	FRE1120	Lecture	3	100%	4	100%				
Languages &		Online	21	19%						
Speech		Hybrid			24	83%	23	87%		
	FRE1121	Lecture	3	100%	4	100%				
		Online	13	38%			12	33%		
		DIS							7	86%
	FRE2220	Lecture	3	100%	3	100%	5	100%	3	100%
		Online			2	50%				
	GER1120	Hybrid			30	53%	29	59%		
	GER I 120	Lecture	26	65%						
	CED4424	Hybrid			14	71%	18	72%		
	GER1121	Lecture	15	100%						

Years are reporting years, SU through SP. Blank cells or missing years indicate no enrollment.

#### Course Success Rate by Instructional Method – Multiple Methods Only (2 of 2)

Dept., As	ssociated Co	ourses and	201	2-2013	201	3-2014	201	4-2015	2015	5-2016
Ins	tructional M	ethod	Attempted	% Successful						
	ITA1120	Hybrid			25	36%	42	29%		
	ITATIZU	Lecture	22	64%						
	ITA1121	Hybrid					8	75%		
	IIAIIZI	Lecture	12	83%						
		Hybrid			57	91%	85	87%	231	85%
	SPC2608	Lecture			2041	82%	2414	86%	2434	85%
		Online							98	65%
		Hybrid	396	53%	493	57%	437	59%	459	56%
World	SPN1120	Lecture	227	66%	17	100%				
Languages & Speech		Online	18	33%	32	28%	24	38%	20	60%
		Hybrid	288	59%	251	69%	240	82%	249	78%
	SPN1121	Lecture	131	69%	17	100%				
		Online	40	73%	17	47%	18	39%	39	41%
		Hybrid			14	79%			10	100%
	SPN2220	DIS							4	100%
		Lecture	15	100%	12	100%	21	100%		
	SPN2221	Hybrid			10	100%				
	SPINZZZI	Lecture	15	100%	12	100%	21	100%		
		Hybrid		82%		81%		83%		81%
DSC		Lecture		77%		77%		78%		80%
		Online		76%		75%		76%		78%

Years are reporting years, SU through SP. Blank cells or missing years indicate no enrollment.

#### **Course Success Rate by Instructional Method**

Department and		2012-	2013	2013	3-2014	201	14-2015	2015	5-2016	
Course and Instruction		Attempted	% Successful	Attempted	% Successful	Attempted	% Successful	Attempted	% Successful	
	DIS	7	86%	6	100%	11	91%	21	86%	
	Hybrid	730	56%	1009	63%	973	68%	1044	69%	
World Languages	Lab	115	93%							
& Speech	Lecture	1209	80%	2745	84%	2971	85%	2996	84%	
	Online	92	48%	56	41%	54	37%	157	59%	1
	Open Lab		74%							
	Total	2373	71%	3816	78%	4009	80%	4218	80%	

Years are reporting years, SU through SP.

#### Course Success Rates- Multiple Sessions or Sub-sessions Only (1 of 3)

Dept., Ass	sociated C	ours	ses and Sub-	2012	-2013	2013	3-2014	201	4-2015	201	15-2016
	sessi	ion		Attempted	% Successful						
		FA	B term			1	100%				
	ASL2140	ГА	Full term	168	78%	162	88%	140	77%	153	71%
	A3L2140	SP	Full term	178	84%	166	80%	134	72%	118	67%
		SU	Full term	55	91%	46	76%	41	80%	19	79%
		FA	B term			1	100%				
	ASL2150	ГА	Full term	88	89%	83	93%	82	80%	76	91%
	ASL2150	SP	Full term	124	86%	114	95%	89	89%	104	91%
		SU	Full term	48	94%	39	100%	19	100%	23	91%
		FA	Full term	16	88%	22	95%	17	88%		
	ASL2160	SP	Full term	20	90%	14	71%	16	88%		
Languages & Speech		SU	Full term	12	100%						
	401.0000	FA	Full term	14	86%						
	ASL2200	SP	Full term	11	82%	20	60%	11	91%		
		FA	Full term	46	52%	32	66%	22	73%	24	63%
	FRE1120	0.0	A term					25	48%	21	76%
		SP	Full term	24	58%	29	48%				
		FA	Full term					12	33%		
	EDE4464	0.0	B term					23	87%		
	FRE1121	5P	Full term	16	50%	15	80%				
		SU	Full term			13	92%				

Years are reporting years, SU-SP.

#### Course Success Rates- Multiple Sessions or Sub-sessions Only (2 of 3)

Dept., A	ssociated (	Cour	ses and	201	2-2013	20	13-2014	201	4-2015	201	5-2016
	Sub-sessi	ion		Attempted	% Successful						
	FRE2220	FA	Full term							9	89%
	FRE2220		Full term							1	100%
		FA	Full term			1	100%				
	FRE2905	SP	Full term	1	100%						
	GER2905 S		Full term			1	100%				
			Full term					3	67%		
			Full term					2	100%		
	ITA1120	FA	Full term	22	64%	25	36%	26	31%		
	1141120		A term					16	25%		
World	nguages	SP	B term					8	75%		
Languages		JP	Full term	12	83%						
& Speech		FA	Full term					3	100%	2	100%
	ITA2905	SP	B term					1	100%	2	100%
		JI.	Full term					2	100%		
			A term			71	85%	61	93%	63	86%
		FA	B term			82	74%	55	85%	68	84%
	SPC2608		Full term			950	83%	928	85%	992	86%
			A term			64	84%	76	89%	124	84%
		SP	B term			67	76%	65	86%	145	83%
			Full term			864	83%	830	83%	912	81%
		SU	Full term					484	92%	459	90%

Years are reporting years, SU-SP. Blank cells or missing years indicate no enrollment.

#### **Course Success Rates- Multiple Sessions or Sub-sessions Only (3 of 3)**

Dept.,	Associated C	Cours	ses and	20	12-2013	201	3-2014	201	4-2015	20	15-2016
	Sub-session A term			Attempted	% Successful						
			A term			20	75%	21	90%	16	94%
		FA	B term			11	27%				
	SPN1120		Full term	294	59%	246	48%	222	53%	226	50%
	SPN1120	SP	A term	27	85%	20	95%	19	84%	30	70%
			Full term	201	40%	160	59%	109	48%	112	48%
W =t.st		SU	Full term	119	75%	85	65%	90	67%	95	66%
World Languages & Speech		FA 1121 SP	B term			17	59%	25	92%	22	77%
& Speech			Full term	148	53%	61	56%	57	81%	39	85%
	SPN1121		B term	25	96%	22	86%	14	64%	23	91%
			Full term	185	62%	107	75%	108	71%	126	57%
	SU	Full term	101	73%	78	69%	54	89%	78	85%	
	SPN2905	FA	Full term			1	100%				
		Full term	1	100%	1	100%					

Years are reporting years, SU-SP.

#### **Course Success Rates by Sessions or Sub-sessions**

Dont on	7 C…	h aaaalan	2012	2-2013	2013	-2014	2014	1-2015	2015	-2016
Dept. and	ı Sui	b-session	Attempted	% Successful						
		A term			91	82%	82	93%	79	87%
	FA	B term			112	68%	80	88%	90	82%
World		Full term	840	66%	1647	76%	1567	78%	1593	79%
Language s &		A term	27	85%	84	87%	136	74%	175	81%
Speech	SP	B term	25	96%	89	79%	111	83%	187	82%
		Full term	811	68%	1531	79%	1345	79%	1420	76%
	SU	Full term	335	81%	262	75%	688	88%	674	86%
		Total	2038	70%	3816	78%	4009	80%	4218	80%

Years are reporting years, SU-SP.

## **Average Class Size by Course**

Department	and Associa	ted	2012	2-2013	2013	-2014	2014	-2015	2015	-2016
Co	ourses		Sections	Avg. Size						
	ASL1430								1	12
	ASL2140		17	24	15	25	14	23	13	22
	ASL2150		13	20	12	20	10	19	11	18
	ASL2160		3	16	2	18	2	17	1	18
	ASL2200		2	13	1	20	1	11	1	13
	FRE1120		4	18	3	20	2	24	2	23
	FRE1121		2	8	3	9	2	18	1	19
	FRE2220		1	3	2	3	1	5	1	3
	FRE2221		1	3	1	3	1	5	1	3
	GER1120		1	26	1	30	1	29	1	25
	GER1121		1	15	1	14	1	18	1	16
World	GER2220				1	1			1	3
Languages & Speech	<b>GER2221</b>								1	3
	ITA1120		1	22	1	25	2	21		
	ITA1121		1	12			1	8		
	ITA2220				1	2				
	ITA2221				1	2				
	ITA2905								2	2
	SPC2608				79	27	101	25	111	25
	SPN1120		28	23	25	22	21	22	20	24
	SPN1121		23	20	17	17	14	18	15	19
	SPN2220		1	15	2	13	1	21	2	7
	SPN2221		1	15	2	11	1	21	1	10
		Total	100	20	170	22	176	23	182	23

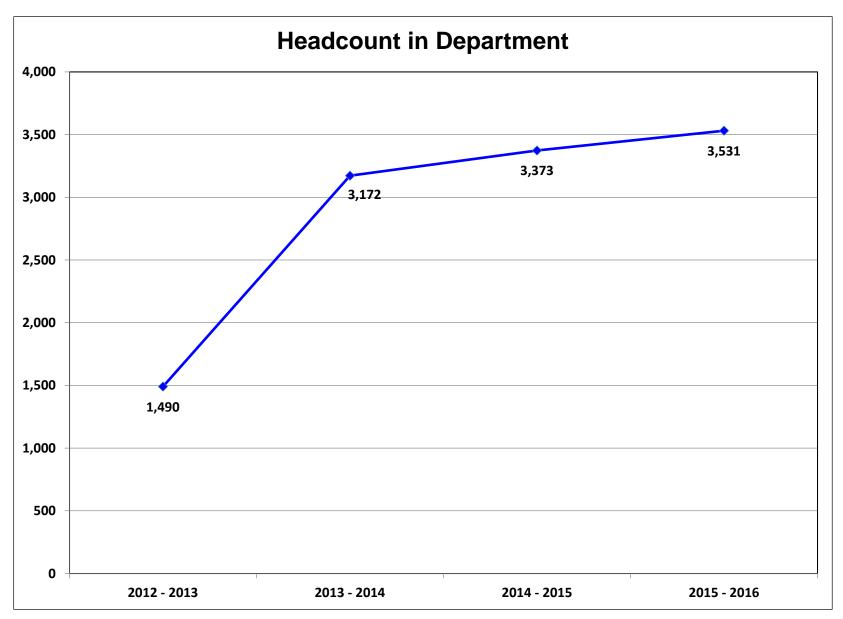
Years are reporting years, SU-SP.

### **Average Class Size – Multiple Methods Only**

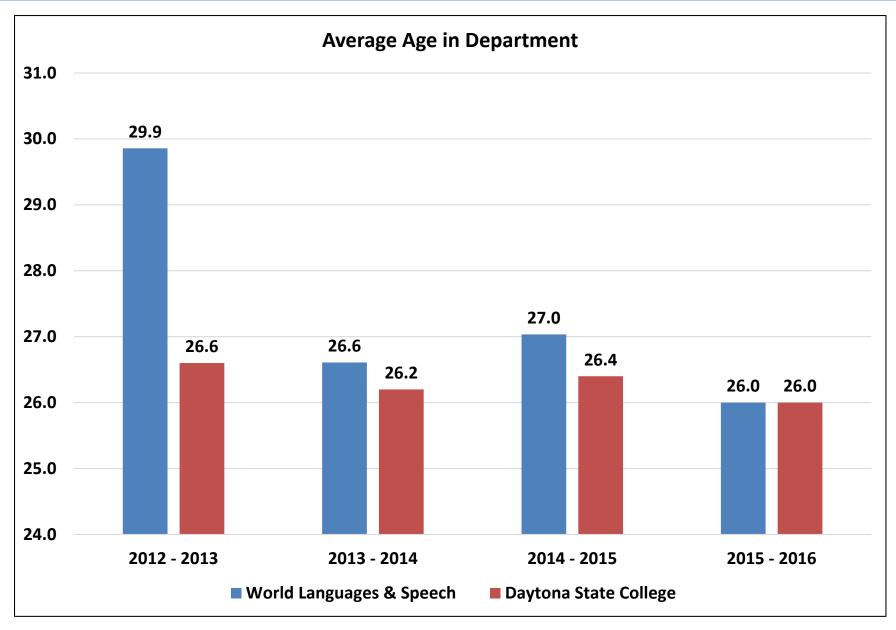
Department and Associated Courses and Instructional Method		2012-2013		2013-2014		2014-2015		2015-2016		
		Sections	Avg. Size							
MOL - World Languages & Speech	SPC2608	Hybrid			2	29	3	28	9	26
		Lecture			77	27	98	25	97	25
		Online							5	20
		Hybrid	16	25	22	22	20	22	19	24
		Lecture	11	21	1	17				
		Online	1	18	2	16	1	24	1	20
	SPN1121	Hybrid	13	22	15	17	13	18	13	19
		Lecture	8	16	1	17				
		Online	2	20	1	17	1	18	2	20

**College Total** 

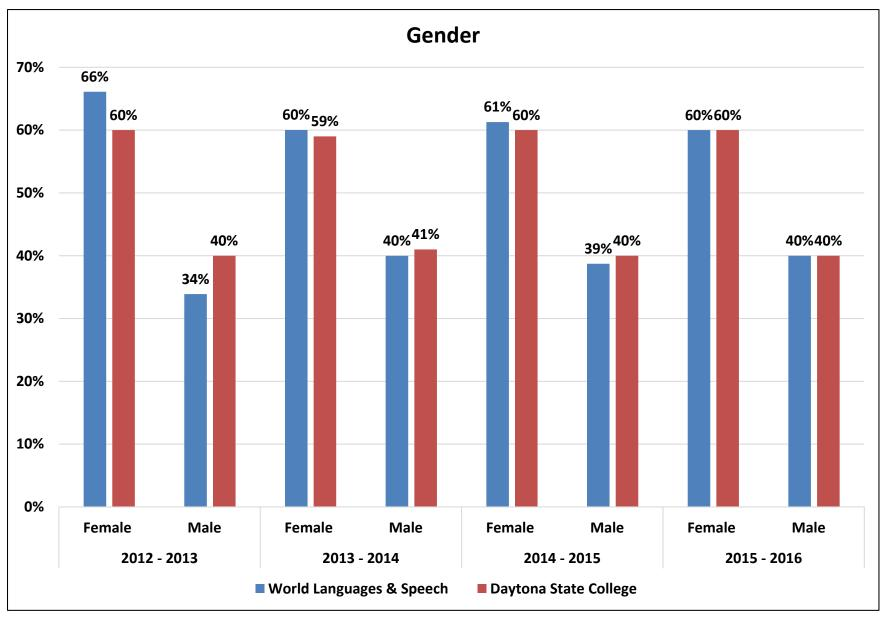
Conege rotal								
Instructional Method	2012-2013 Avg. Size	2013-2014 Avg. Size	2014-2015 Avg. Size	2015-2016 Avg. Size				
Hybrid	22	22	22	21				
Lecture	23	23	22	22				
Online	27	28	29	30				
College Total	23.7	23.9	24.6	25				



College Enrollment Decreased: 7.9%(12/13); 3%(13/14); 0.73%(14/15); 1.14% (15/16)

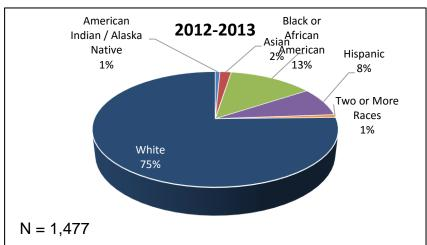


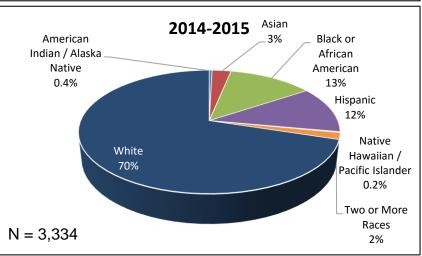
Calculation excludes individuals whose birthdates are not reported.

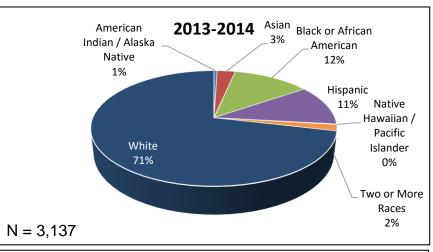


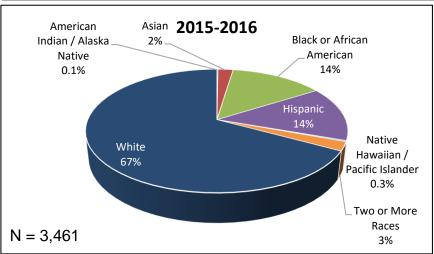
Excludes individuals whose genders are not reported.

## **Enrollment by Race/Ethnicity**









DSC Averages 2015-2016											
Amer Indian/ Alaska Native	Asian	Black or African Amer	Hispanic	Nat Hawaiian Pacif Islander	2 or More Races	White					
0%	2%	14%	14%	0%	2%	66%					