ASSESSMENT DAY

College of Business, Engineering and Technology School of Business Administration April 7, 2016

Academic Assessment

	LEVEL	FOCUS	CONDUCTED BY	FREQUENCY
Academic Success Committee	Program	Quality of assessment practices	Committee of peers	Years 1 & 2
Instructional Program Review	Program / Cluster	 Enrollment, retention, completion Industry certifications and job placement Program budget and staffing Advisory committees Curriculum changes 	Committee of peers	Year 3
Assessment Day	Course/ Program	 Enrollment by demographics Graduation and retention Average class size Course success rate Placement rate SLOs, PLOs and ILOs 	Program Chair and Faculty	Years 1, 2, 3

Programs – Certificates and 2 Year Degree Programs

- 2084 Accounting Technology
- <u>0943 Accounting Technology Management</u>
- 0935 Accounting Technology Operations Tax Preparation
- 2059 Business Administration
- <u>0916 Business Management</u>
- 0913 Business Operations Entrepreneurship
- <u>2221 Industrial Management Technology (Limited Access Program)</u>
- 0817 Marketing, Sales and Service Entrepreneurship
- 2229 Office Administration
- 2228 Office Administration (Medical Systems Option)
- 0914 Office Management
- <u>0919 Office Management (Medical Option)</u>
- <u>0926 Office Support (Technical Certificate)</u>
- 2062 Paralegal Studies (Legal Assisting)
- <u>0979 Television Studio Production</u>

Courses – Certificates and 2 Year Degree Programs

ACG2021 Principles of Financial Accounting	ACG2071 Principles of Managerial Accounting	APA1111 Computerized Accounting/ Bookkeeping I
APA1121 Computerized Accounting/ Bookkeeping II	APA1711 Computer Spreadsheet	BUL2241 Business Law I
BUL2242 Business Law II	ECO2013 Principles of Macro Economics	ECO2023 Principles of Micro Economics
FIN1100 Personal Financial Planning	FIN2000 Principles of Finance	GEB1011 Introduction to Business
GEB2351 International Business	GEB2430 Ethics and Social Responsibility	GEB2905 Directed Study in Business
ISM2000 Business Information Processing	MAN2021 Principles of Management	MAR2011 Principles of Global Marketing
MAR2101 Social Media Marketing	MAR2321 Advertising	MAR2720 Introduction to E-Commerce
MKA2021 Sales Fundamentals	MNA2161 Quality Service Management	MNA2345 Supervision of Personnel
OST1100 Keyboarding and Formatting I	OST1110 Keyboarding and Formatting II	OST1141 Keyboarding
OST1330 Business English	OST1435 Legal Terminology	OST1711 Word Processing I
OST1760 Word Processing II	OST2336 Business Communications	OST2401 Basic Office Procedures
OST2431 Legal Office Procedures	OST2461 Medical Office Procedures	OST2501 Office Management
OST2713Advanced Computer Software Applications	OST2828 Business Presentation Software	OST2852 Excel for the Office
PLA1003 Introduction to Paralegal	PLA1103 Legal Writing and Research I	PLA1610 Real Estate Law and Property
PLA1800 Law of Domestic Relations	PLA2114 Legal Writing and Research II	PLA2200 Introduction to Litigation, Torts and Evidence
PLA2303 Criminal Law and the Paralegal	PLA2460 Bankruptcy Law	PLA2600 Probate Administration
PLA2763 Law Office Management	PLA2880 Constitutional Law	PLA2905
PLA2949 Cooperative Education Experience in Legal Assisting	QMB1001 Business Math	RTV1000 Fundamentals of Broadcast Production
RTV1000L Fundamentals of Broadcast Production Lab	RTV1510 Studio Television Production	RTV1510L Studio Television Production Lab
RTV2541 Team Media Production	RTV2541L Team Media Production Lab	RTV2600 Acting for the Lens and Camera
RTV2600L Acting for the Lens and Camera Lab	SBM2000 Small Business Management	TAX2000 Personal Income Tax

Action Items from Last Assessment Day (1 of 2)

Assessment Day (02/17/2015) - Certificates and 2 Year Degree Programs

Institutional Effectiveness:

- Programs' names on the PowerPoint headcount table do not match the programs' names on our current catalog. Cassandra will get with Kristy to explain where we are getting the programs' names in the system to see if that field needs to be updated by the School of Applied Business.
- Paralegal program needs to be added to the Average Age table and chart.
- Request was made to see if it is possible to get the average age for our sister colleges.
- Request was made to see if it is possible to get retention rate, time to degree by program, and average credit hours taken by students.
- Request was made to add the Gender by major overall by program.
- Request was made to add college average class size by instructional method for the total School in the PowerPoint presentation.
- Request was made to add average class size by campus.
- Request was made to double check the Gender by major numbers for 0979 Television Studio Production program for 2011-2012.
- Request was made to add to the PowerPoint the Race/Ethnicity table instead of the chart since it is hard to read when multiple programs.
- Request was made to add to the course success rate table the total for each course.
- Request was made to see the number of students by sub-session.
- Request was made to change the due date for all learning outcome assessment programs from August 31 to October 31 to be able to include summer numbers.

Action Items from Last Assessment Day (2 of 2)

Assessment Day (02/17/2015) - Certificates and 2 Year Degree Programs

School of Applied Business:

- Accounting Technology: "Bookkeeping" term is still being used. Changes will be made for this new catalog year 15-16.
- Faculty will gather to come up with actions items to increase graduation numbers since none of the programs are aligning with the number of students enrolled in the program.
- Program assessment:
 - Revise target
 - Make sure to include three ways to measure an outcome
 - Make sure to include results per each assessment measure

Headcount by Major

Major	2012-2013	2013-2014	2014-2015
2059 - BUSINESS ADMINISTRATION	243	277	349
2062 - PARALEGAL-LEGAL ASST	140	143	140
2084 - ACCOUNTING TECHNOLOGY	120	102	104
2229 - OFFICE ADMINISTRATION	48	56	71
0916 - BUSINESS MANAGEMENT	44	41	57
2228 - OFFICE ADM-MED SYSTEMS	23	42	40
0919 - OFFICE MGMT-MEDICAL	30	32	28
0914 - OFFICE MANAGEMENT	24	23	23
0943 - ACCOUNTING TECH MGMT	24	25	21
2221 - INDUSTRIAL MGMT TECH	9	12	10
0979 - TELEVISION STUDIO PROD	3	7	9
0913 - BUSINESS OPER/ENTREPREN.	6	8	5
0935 - ACCOUNTING OPER-TAX PREP	4	6	4
0817 - MARKETING, SALES,SER ENT		1	1
0926 - OFFICE SUPPORT-TECH. CER	1	2	
То	tal 705	760	843

College Headcount decreased: 2012/13 (9.6%), 2013/14 (6%), 2014/15 (7%)

Average Age by Program

	Program	2012-2013	2013-2014	2014-2015
0817	MARKETING, SALES,SER ENT		40	58
0913	BUSINESS OPER/ENTREPREN	25	33	30
0914	OFFICE MANAGEMENT	40	45	43
0916	BUSINESS MANAGEMENT	37	34	30
0919	OFFICE MGMT-MEDICAL	41	44	36
0926	OFFICE SUPPORT-TECH. CER	53	37	
0935	ACCOUNTING OPER-TAX PREP	34	38	26
0943	ACCOUNTING TECH MGMT	42	38	42
0979	TELEVISION STUDIO PROD	41	31	34
2059	BUSINESS ADMINISTRATION	32	33	31
2062	PARALEGAL-LEGAL ASST	34	33	32
2084	ACCOUNTING TECHNOLOGY	37	38	35
2221	INDUSTRIAL MGMT TECH	39	42	40
2228	OFFICE ADM-MED SYSTEMS	33	35	39
2229	OFFICE ADMINISTRATION	32	36	40

Calculation excludes individuals whose birthdates are not reported.

	2012-2013	2013-2014	2014-2015
All Programs	29.4	31.7	31.8
Daytona State College	26.7	26.6	26.4

Gender

Дио сио не	2012-	2012-2013		2014	2014-2015	
Program	Female	Male	Female	Male	Female	Male
0817 - MARKETING, SALES,SER ENT			100%			100%
0913 - BUSINESS OPER/ENTREPREN.	33%	67%	25%	63%	60%	40%
0914 - OFFICE MANAGEMENT	92%	8%	87%	13%	87%	13%
0916 - BUSINESS MANAGEMENT	68%	32%	66%	34%	60%	40%
0919 - OFFICE MGMT-MEDICAL	90%	10%	91%	9%	96%	4%
0926 - OFFICE SUPPORT-TECH. CER	100%		50%	50%		
0935 - ACCOUNTING OPER-TAX PREP	100%		83%	17%	50%	50%
0943 - ACCOUNTING TECH MGMT	92%	8%	84%	16%	81%	19%
0979 - TELEVISION STUDIO PROD	67%	33%	29%	71%	44%	56%
2059 - BUSINESS ADMINISTRATION	55%	45%	57%	43%	55%	45%
2062 - PARALEGAL-LEGAL ASST	82%	18%	85%	15%	81%	19%
2084 - ACCOUNTING TECHNOLOGY	75%	25%	76%	24%	72%	28%
2221 - INDUSTRIAL MGMT TECH		100%		100%		100%
2228 - OFFICE ADM-MED SYSTEMS	91%	9%	90%	10%	95%	5%
2229 - OFFICE ADMINISTRATION	98%	2%	96%	4%	99%	1%

Blank cells or missing years indicate no enrollment. Excludes individuals whose gender is not reported.

Major	2012-2	2012-2013		014	2014-2015	
iviajoi	Female	Male	Female	Male	Female	Male
Daytona State College	60%	40%	59%	41%	60%	40%

Race / Ethnicity by Program 2012-13

	Headcount	Amer Indian/ Alaska Native	Asian	Black or African Amer	Hispanic	Nat Hawaiian Pacific Islander	2 or More Races	White
0913 - BUSINESS OPER/ ENTREPREN.	6				17%			83%
0914 - OFFICE MANAGEMENT	24			29%	8%			63%
0916 - BUSINESS MANAGEMENT	44			23%	7%			70%
0919 - OFFICE MGMT-MEDICAL	30			10%	17%			73%
0926 - OFFICE SUPPORT-TECH.	1							100%
0935 - ACCOUNTING OPER-TAX PREP	4							100%
0943 - ACCOUNTING TECH MGMT	24		8%	17%	17%			58%
0979 - TELEVISION STUDIO PROD	3							67%
2059 - BUSINESS ADMINISTRATION	243		3%	21%	12%		1%	61%
2062 - PARALEGAL-LEGAL ASST	140			15%	8%	1%	1%	74%
2084 - ACCOUNTING TECHNOLOGY	120		2%	13%	12%			73%
2221 - INDUSTRIAL MGMT TECH	9				22%			67%
2228 - OFFICE ADM-MED SYSTEMS	23			13%	9%			78%
2229 - OFFICE ADMINISTRATION	48		2%	19%	13%		2%	65%
Total All Programs	705		2%	17%	11%	0.1%	1%	68%

Excludes individuals whose race / ethnicity is not reported. Blank cells or missing years indicate no enrollment.

Race / Ethnicity by Program 2013-14

	Headcount	Amer Indian/ Alaska Native	Asian	Black or African Amer	Hispanic	Nat Hawaiian Pacific Islander	2 or More Races	White
0817 - MARKETING, SALES, SER ENT	1							100%
0913 - BUSINESS OPER/ ENTREPREN.	8		13%					63%
0914 - OFFICE MANAGEMENT	23			26%	4%			70%
0916 - BUSINESS MANAGEMENT	41	2%	2%	17%	2%			73%
0919 - OFFICE MGMT-MEDICAL	32			13%	9%			78%
0926 - OFFICE SUPPORT-TECH.	2				50%			50%
0935 - ACCOUNTING OPER-TAX PREP	6				25%		25%	50%
0943 - ACCOUNTING TECH MGMT	25			12%	16%		4%	68%
0979 - TELEVISION STUDIO PROD	7			14%	14%			71%
2059 - BUSINESS ADMINISTRATION	277		1%	23%	12%	1%	1%	61%
2062 - PARALEGAL-LEGAL ASST	143		1%	15%	9%	1%	1%	71%
2084 - ACCOUNTING TECHNOLOGY	102		1%	7%	17%			75%
2221 - INDUSTRIAL MGMT TECH	12			17%	8%			75%
2228 - OFFICE ADM-MED SYSTEMS	42	2%		14%	14%		5%	64%
2229 - OFFICE ADMINISTRATION	56	2%	2%	18%	9%		2%	68%
Total All Programs	760	0.4%	1%	17%	11%	1%	1%	67%

Race / Ethnicity by Program 2014-15

	Headcount	Amer Indian/ Alaska Native	Asian	Black or African Amer	Hispanic	Nat Hawaiian Pacific Islander	2 or More Races	White
0817 - MARKETING, SALES, SER ENT	1				100%			
0913 - BUSINESS OPER/ ENTREPREN.	5			20%				80%
0914 - OFFICE MANAGEMENT	23	4%		13%	9%			74%
0916 - BUSINESS MANAGEMENT	57		2%	28%	9%			60%
0919 - OFFICE MGMT-MEDICAL	28		4%	4%	18%			75%
0935 - ACCOUNTING OPER-TAX PREP	4				25%		25%	50%
0943 - ACCOUNTING TECH MGMT	21		5%	5%	24%		5%	62%
0979 - TELEVISION STUDIO PROD	9	11%		11%	11%			67%
2059 - BUSINESS ADMINISTRATION	349		0.3%	19%	16%		2%	61%
2062 - PARALEGAL-LEGAL ASST	140		1%	14%	11%		2%	69%
2084 - ACCOUNTING TECHNOLOGY	104		4%	12%	15%			64%
2221 - INDUSTRIAL MGMT TECH	10			30%	20%			50%
2228 - OFFICE ADM-MED SYSTEMS	40	3%	3%	15%	15%		3%	63%
2229 - OFFICE ADMINISTRATION	71		3%	18%	8%		1%	69%
Total All Programs	843	0.4%	1%	17%	14%		2%	64%
DSC		0.5%	2%	14%	13%	0.2%	2%	67%

Graduates in Major

Major	2012-2013	2013-2014	2014-2015
0913 - BUSINESS OPER/ENTREPREN.	11	14	70
0926 - OFFICE SUPPORT-TECH. CER	71	51	41
0916 - BUSINESS MANAGEMENT	42	19	39
2062 - PARALEGAL-LEGAL ASST	18	13	21
2059 - BUSINESS ADMINISTRATION	11	13	20
0979 - TELEVISION STUDIO PROD	8	24	19
0914 - OFFICE MANAGEMENT	34	24	15
0935 - ACCOUNTING OPER-TAX PREP	23	19	15
0943 - ACCOUNTING TECH MGMT	31	29	11
2084 - ACCOUNTING TECHNOLOGY	19	20	8
2229 - OFFICE ADMINISTRATION	5	5	7
0817 - MARKETING, SALES,SER ENT	1	3	6
0919 - OFFICE MGMT-MEDICAL	8	9	6
2228 - OFFICE ADM-MED SYSTEMS	1		2
2221 - INDUSTRIAL MGMT TECH	4	3	1
Total	287	246	281

Blank cells or missing years indicate no graduates.

Graduation Rates (1 of 2)

Major	Fall Cohort Year	# in Cohort	150% Graduates	150% Graduation Rate	200% Graduates	200% Graduation Rate
0817- Sales- Entrepreneurship	2012	0				
	2013	1	0	0.0%	0	0.0%
	2014	0				
0913- Business Operations-	2012	4	0	0.0%	0	0.0%
Entrepreneurship	2013	4	0	0.0%	0	0.0%
	2014	4	1	25.0%	1	25.0%
0914- Office Management	2012	7	2	28.6%	2	28.6%
	2013	6	1	16.7%	1	16.7%
	2014	10	1	10.0%	1	10.0%
0916- Business Management	2012	22	4	18.2%	6	27.3%
	2013	19	2	10.5%	3	15.8%
	2014	30	6	20.0%	6	20.0%
0919- Office Management	2012	17	1	5.9%	3	17.6%
(Medical Option)	2013	13	2	15.4%	3	23.1%
	2014	15	1	6.7%	1	6.7%
0926- Office Support	2012	0				
	2013	0				
	2014	0				
0935- Accounting Technology	2012	1	0	0.0%	0	0.0%
Operations- Tax Prep	2013	2	2	100.0%	2	100.0%
	2014	2	0	0.0%	0	0.0%
0943- Accounting Applications/	2012	8	4	50.0%	5	62.5%
Computerized	2013	4	0	0.0%	0	0.0%
	2014	8	0	0.0%	0	0.0%

Less than College average (150%- 44.8%, 200%- 49.23%)

Fall terms include prior Summer term enrollment in major.

Graduation Rates (2 of 2)

Major	Fall Cohort Year	# in Cohort	150% Graduates	150% Graduation Rate	200% Graduates	200% Graduation Rate
0979- Television Production	2012	1	1	100.0%	1	100.0%
	2013	7	4	57.1%	5	71.4%
	2014	4	0	0.0%	0	0.0%
2059- Business Administration	2010	92	7	7.6%	8	8.7%
	2011	106	5	4.7%	6	5.7%
	2012	76	4	5.3%	4	5.3%
2062- Paralegal Studies	2010	39	4	10.3%	5	12.8%
	2011	76	14	18.4%	16	21.1%
	2012	44	10	22.7%	10	22.7%
2084- Accounting Technology	2010	43	13	30.2%	13	30.2%
, and a g as a 1g,	2011	62	14	22.6%	15	24.2%
	2012	39	11	28.2%	11	28.2%
2221- Industrial Management	2010	N/A				
	2011	4	3	75.0%	3	75.0%
	2012	5	1	20.0%	1	20.0%
	2010	N/A				
2228 - Office Administration- (Medical Systems Option)	2011	16	0	0%	0	0%
(iviedical systems Option)	2012	6	0	0%	0	0%
2229- Office Administration	2010	N/A				
	2011	15	2	13.3%	2	13.3%
	2012	19	6	31.6%	6	31.6%

Retention Rates (1 of 2)

				Adjusted	Retaine	d by DSC	Retained b	y Program	
Program and Cohort Ye	ear	Registered	Exclusions	Cohort	N	%	N	%	Total Retained
0817 MARKETING, SALES, SER ENT	2013	1		1	1	100%		0%	100%
	2011	3		3	1	33%		0%	33%
0913 BUSINESS OPER/ENTREPREN.	2012	3		3	1	33%		0%	33%
	2013	3		3	1	33%		0%	33%
	2011	16	2	14	1	7%	6	43%	50%
0914 OFFICE MANAGEMENT	2012	17	5	12	2	17%	2	17%	33%
	2013	10	2	8	2	25%	5	63%	88%
	2011	30	2	28	6	21%	2	7%	29%
0916 BUSINESS MANAGEMENT	2012	28	3	25	5	20%	5	20%	40%
WANAGEWENT	2013	30	6	24	5	21%	2	8%	29%
	2011	14		14	3	21%	2	14%	36%
0919 OFFICE MGMT- MEDICAL	2012	19	2	17	3	18%	8	47%	65%
WEDICAL	2013	26	5	21	3	14%	9	43%	57%
0926 OFFICE SUPPORT-TECH.	2011	2		2		0%		0%	0%
CER	2012	1	1	0		NA		NA	N/A
	2011	2		2		0%		0%	0%
0935 ACCOUNTING OPER- TAX PREP	2012	2		2		0%	1	50%	50%
IOVINE	2013	3	2	1		0%		0%	0%

Less than College average (FT- 60.48%, PT- 52.08%)

Registered - Includes all students enrolled in the fall term of the specified year, with the specified program as their primary major.

Exclusions - Includes students who are deceased or graduated fall of the specified year or the following spring or summer.

Not retained - Students who were not registered the following fall term.

Retained by DSC - Students who were still registered at DSC the following fall but with a different primary major.

Retained by Program - Students who were registered the following fall with the same primary major.

Retention Rates (2 of 2)

Program and Cohort Y	ear	Registered	Exclusions	Adjusted	Retaine	d by DSC	Retained b	y Program	DSC Total
				Cohort	N	%	N	%	Retained
2042 ACCOUNTING TECH	2011	33	14	19	3	16%	6	32%	47%
0943 ACCOUNTING TECH MGMT	2012	20	7	13	1	8%	6	46%	54%
IVIGIVII	2013	16	6	10		0%	2	20%	20%
0979 TELEVISION STUDIO	2012	1		1	1	100%		0%	100%
PROD	2013	7		7	1	14%	4	57%	71%
20E0 BUCINESS	2011	173	8	165	22	13%	62	38%	51%
2059 BUSINESS ADMINISTRATION	2012	163	9	154	24	16%	48	31%	47%
ADMINISTRATION	2013	193	13	180	30	17%	60	33%	50%
2062 PARALEGAL-LEGAL ASST	2011	103	11	92	11	12%	38	41%	53%
	2012	93	17	76	6	8%	38	50%	58%
A331	2013	103	12	91	8	9%	54	59%	68%
2004 ACCOUNTING	2011	119	23	96	13	14%	32	33%	47%
2084 ACCOUNTING TECHNOLOGY	2012	88	14	74	10	14%	28	38%	51%
TECHNOLOGY	2013	73	15	58	7	12%	23	40%	52%
2224 INDUCTORAL BACKAT	2011	4		4	2	50%		0%	50%
2221 INDUSTRIAL MGMT TECH	2012	7	1	6	1	17%	4	67%	83%
TECH	2013	7	3	4		0%	2	50%	50%
2220 OFFICE ADMARAD	2011	14		14	5	36%	4	29%	64%
2228 OFFICE ADM-MED SYSTEMS	2012	15	1	14	3	21%	4	29%	50%
3131EIVI3	2013	30		30	3	10%	8	27%	37%
2220 OFFICE	2011	15		15	1	7%	7	47%	53%
2229 OFFICE ADMINISTRATION	2012	34	3	31	3	10%	17	55%	65%
ADIVINISTRATION	2013	51	6	45	5	11%	27	60%	71%

Less than College average (FT- 60.48%, PT- 52.08%)

Registered - Includes all students enrolled in the fall term of the specified year, with the specified program as their primary major.

Exclusions - Includes students who are deceased or graduated fall of the specified year or the following spring or summer.

Not retained - Students who were not registered the following fall term.

Retained by DSC - Students who were still registered at DSC the following fall but with a different primary major.

Retained by Program - Students who were registered the following fall with the same primary major.

Source: IR Program Assessment Data

Average Class Size by Course (1 of 3)

Major and A	ssociated	2012-	-2013	2013	-2014	2014	-2015
Cours	ses	Sections	Avg. Size	Sections	Avg. Size	Sections	Avg. Size
	RTV1000	2	18	2	17	2	16
0070 TELEVICION	RTV1201	2	11	2	16	2	12
0979 TELEVISION STUDIO PROD	RTV2222	1	7	2	12	2	10
310DIO 1 NOD	RTV2600					1	10
	Major	5	13	6	15	7	12
	ECO2013	33	31	28	34	28	32
	ECO2023	20	32	22	33	23	31
	GEB1011	13	30	11	32	9	36
	GEB2351	2	22	1	12		
	GEB2430	24	31	19	35	23	34
	ISM2000	17	23	15	26	13	30
	MAN2021	6	34	7	32	5	34
2059 BUSINESS ADMINISTRATION	MAR2011	3	33	3	32	3	32
ADMINISTRATION	MAR2101	1	34	3	35	4	30
	MAR2321	1	35	1	35	1	39
	MAR2720	1	18	1	10		
	MKA2021	1	27	1	18	1	12
	MNA2161	2	29	2	33	2	35
r	MNA2345	2	31	2	39	2	37
	SBM2000	3	35	4	27	4	35
	Major	129	30	120	32	118	32

Average Class Size by Course (2 of 3)

		2012-	-2013	2013-	-2014	2014-2015		
Major and Assoc	iated Courses	Sections	Avg. Size	Sections	Avg. Size	Sections	Avg. Size	
	BUL2241	11	25	8	29	10	25	
	BUL2242	3	24	3	23	3	18	
	OST1141	6	27	6	34	5	32	
	OST1435	2	19	3	28	2	32	
	PLA1003	3	15	3	21	2	32	
	PLA1103	2	19	2	15	1	12	
	PLA1610	1	29	1	28	1	23	
2062 PARALEGAL-	PLA1800	1	26	1	21	1	24	
LEGAL ASST	PLA2114	2	19	2	14	2	11	
	PLA2200	1	29	1	24	1	20	
	PLA2303	2	21	2	28	2	18	
	PLA2460	2	26	2	19	2	19	
	PLA2600	1	25	1	23	1	17	
	PLA2763	2	24	1	22	1	36	
	PLA2880	10	25	8	22	4	28	
	Major	49	24	44	25	38	25	
	ACG2021					11	35	
	ACG2022	12	33	14	34	4	27	
	ACG2071	7	33	7	35	9	28	
2004	APA1111	4	28	3	35	3	25	
2084 ACCOUNTING	APA1121	3	12	2	21	2	18	
TECHNOLOGY	APA1711	4	26	3	34	3	26	
I CONTOCO I	FIN1100	4	29	4	38	6	34	
	FIN2000	5	30	4	38	4	35	
	TAX2000	3	24	2	24	2	29	
	Major	42	29	39	34	44	30	

Average Class Size by Course (3 of 3)

Major and As	sociated	2012-	-2013	2013	-2014	2014-2015		
Course	es	Sections	Avg. Size	Sections	Avg. Size	Sections	Avg. Size	
2228 OFFICE ADM-	OST2461	2	9	2	9	2	12	
MED SYSTEMS	Major	2	9	2	9	2	12	
	OST1100	3	17	3	22	3	21	
	OST1110	3	9	3	12	3	12	
	OST1330	3	30	3	33	3	27	
	OST1711	3	13	2	12	2	11	
	OST1760	2	5	2	2	1	1	
	OST2336	2	16	1	36	2	30	
	OST2401	3	26	3	23	3	23	
2229 OFFICE ADMINISTRATION	OST2431	2	6	2	14	2	19	
ADMINISTRATION	OST2501	2	31	1	41	1	38	
	OST2713	2	15	2	12	2	12	
	OST2828	1	31	1	22	1	26	
	OST2852	1	9	1	15	1	13	
	OST2905	1	1					
	QMB1001	2	21	1	14	3	31	
	Major	30	17	25	19	27	21	
	Total	257	27	236	29	236	29	

Average Class Size by Course – Multiple Methods Only (1 of 3)

Majarand	\aaaaiatad	Courses	2012-	-2013	2013-	-2014	2014	-2015
iviajor and <i>F</i>	Major and Associated Courses		Sections	Avg. Size	Sections	Avg. Size	Sections	Avg. Size
		Hybrid	17	29	15	34	15	29
	ECO2013	Lecture	4	29	1	47	1	36
	ECOZUIS	Online	12	34	12	32	12	36
		Course	33	31	28	34	28	32
		Hybrid	9	28	6	34	9	26
	FC02022	Lecture	2	28	3	33	2	37
	ECO2023	Online	9	36	13	32	12	33
		Course	20	32	22	33	23	31
	GEB1011	Hybrid	5	29	3	29	3	33
2059 BUSINESS		Online	8	30	8	33	6	37
ADMINISTRATION		Course	13	30	11	32	9	36
		Hybrid	7	31	4	37	7	28
	GEB2430	Online	17	31	15	34	16	37
		Course	24	31	19	35	23	34
		Hybrid	4	20	2	27	2	31
	ISM2000	Online	13	24	13	26	11	30
		Course	17	23	15	26	13	30
		Hybrid	1	25	1	26		
	MAN2021	Online	5	36	6	33	5	34
		Course	6	34	7	32	5	34

To prevent data from skewing, the following instructional methods are excluded: Labs associated with lectures, Private/Performance, Clinicals, Co-op, DIS, Field trips and Internships.

Average Class Size by Course – Multiple Methods Only (2 of 3)

Majarana	l Associated	Courses	2012	-2013	2013	-2014	2014-2015		
iviajor and	Major and Associated Courses		Sections	Avg. Size	Sections	Avg. Size	Sections	Avg. Size	
		Hybrid	3	22	2	24	4	12	
	BUL2241	Online	8	26	6	31	6	34	
		Course	11	25	8	29	10	25	
		Lecture	2	19					
	OST1435	Online			3	28	2	32	
		Course	2	19	3	28	2	32	
2062		Hybrid	3	15	1	19			
PARALEGAL-	PLA1003	Online			2	22	2	32	
LEGAL ASST		Course	3	15	3	21	2	32	
		Hybrid	2	21					
	PLA2303	Online			2	28	2	18	
		Course	2	21	2	28	2	18	
		Hybrid	3	24	3	17			
	PLA2880	Online	7	26	5	25	4	28	
		Course	10	25	8	22	4	28	
		Hybrid					4	34	
	ACG2021	Online					7	36	
		Course					11	35	
2084		Hybrid	5	30	4	35			
ACCOUNTING	ACG2022	Online	7	34	10	33	4	27	
TECHNOLOGY		Course	12	33	14	34	4	27	
		Hybrid	2	31	2	25	3	21	
	ACG2071	Online	5	35	5	39	6	32	
		Course	7	33	7	35	9	28	

Average Class Size by Course – Multiple Methods Only (3 of 3)

Majarand	Naccasiated C		2012	-2013	2013	-2014	2014	-2015
Major and A	Associated C	ourses.	Sections	Avg. Size	Sections	Avg. Size	Sections	Avg. Size
		Hybrid	2	9	1	7		
2228 OFFICE ADM- MED SYSTEMS	OST2461	Online			1	11	2	12
WED STSTEMS		Course	2	9	2	9	2	12
		Hybrid	2	14	2	25	2	19
	OST1100	Online	1	24	1	16	1	25
		Course	3	17	3	22	3	21
	OST1110	Hybrid	2	10	2	13	2	15
		Online	1	8	1	10	1	7
2229 OFFICE		Course	3	9	3	12	3	12
ADMINISTRATION		Hybrid	2	6	1	8		
	OST2431	Online			1	20	2	19
		Course	2	6	2	14	2	19
		Hybrid					1	21
	QMB1001	Online	2	21	1	14	2	36
		Course	2	21	1	14	3	31

Course Success Rates (1 of 3)

Nacion	0	2012-	-2013	2013	-2014	2014	-2015
Major	Course	Attempted	% Successful	Attempted	% Successful	Attempted	% Successful
	RTV1000	36	100%	34	94%	32	78%
	RTV1000L	36	100%	34	94%	32	78%
	RTV1201	21	95%	31	97%	23	96%
0979 TELEVISION	RTV1201L	21	95%	31	97%	23	96%
STUDIO PROD	RTV2222	7	100%	24	100%	20	95%
STUDIO PROD	RTV2222L	7	100%	24	100%	20	95%
	RTV2600					10	100%
	RTV2600L					10	100%
	Major	128	98%	178	97%	170	89%
	ECO2013	1020	79%	940	79%	901	77%
	ECO2023	633	78%	722	80%	703	83%
	GEB1011	385	72%	353	76%	324	76%
	GEB2351	44	70%	12	100%		
	GEB2430	746	80%	663	79%	784	80%
	GEB2949	1	100%				
	ISM2000	393	71%	393	73%	388	77%
	MAN2021	204	71%	223	78%	168	80%
2059 BUSINESS	MAR2011	99	70%	97	75%	97	81%
ADMINISTRATION	MAR2101	34	94%	105	80%	120	77%
	MAR2321	35	94%	35	83%	39	79%
	MAR2720	18	89%	10	50%		
	MKA2021	27	96%	18	67%	31	84%
	MNA2161	57	89%	66	80%	70	76%
	MNA2345	62	90%	77	91%	74	95%
	MNA2949	2	100%	2	100%		
	SBM2000	104	73%	109	81%	140	80%
	Major	3864	77%	3825	78%	3839	79%

Course Success Rates (2 of 3)

Major		2012	-2013	2013	-2014	2014-2015		
	Course	Attempted	% Successful	Attempted	% Successful	Attempted	% Successful	
	BUL2241	276	72%	234	75%	254	77%	
	BUL2242	71	79%	69	83%	53	77%	
	OST1141	161	86%	202	85%	159	79%	
	OST1435	38	92%	84	90%	64	78%	
	PLA1003	44	86%	63	76%	64	70%	
	PLA1103	38	89%	29	86%	12	92%	
	PLA1610	29	93%	28	96%	23	96%	
2062	PLA1800	26	96%	21	90%	24	92%	
PARALEGAL-	PLA2114	37	97%	28	96%	21	100%	
LEGAL ASST	PLA2200	29	93%	24	88%	20	95%	
	PLA2303	42	90%	55	87%	37	86%	
	PLA2460	52	81%	37	84%	38	84%	
	PLA2600	25	96%	23	91%	17	82%	
	PLA2763	47	87%	22	91%	36	86%	
	PLA2880	252	66%	179	74%	112	71%	
	PLA2949	1	100%	3	100%	1	100%	
	Major	1168	79%	1101	82%	935	79%	
	ACG2021					388	68%	
	ACG2022	392	78%	469	76%	109	87%	
	ACG2071	234	85%	243	84%	254	85%	
	ACG2949			1	100%			
2084	APA1111	110	60%	105	58%	76	64%	
ACCOUNTING	APA1121	37	73%	41	73%	36	69%	
TECHNOLOGY	APA1711	103	61%	103	78%	77	68%	
	FIN1100	115	76%	152	85%	205	74%	
	FIN2000	149	62%	152	66%	139	78%	
	TAX2000	73	75%	48	69%	57	72%	
	Major	1213	74%	1314	76%	1341	75%	

Course Success Rates (3 of 3)

Majar	Course	2012-	-2013	2013	-2014	2014	-2015
Major	Course	Attempted	% Successful	Attempted	% Successful	Attempted	% Successful
2228 OFFICE ADM-	OST2461	17	88%	18	94%	24	92%
MED SYSTEMS	Major	17	88%	18	94%	24	92%
	OST1100	51	86%	66	94%	62	89%
	OST1110	27	96%	35	91%	37	81%
	OST1330	91	86%	100	73%	80	71%
	OST1711	40	73%	23	87%	22	86%
	OST1760	10	70%	4	100%	1	100%
	OST2336	31	90%	36	89%	60	83%
	OST2401	77	96%	68	85%	70	90%
2229 OFFICE	OST2431	12	83%	28	89%	38	95%
ADMINISTRATION	OST2501	63	95%	41	85%	38	87%
	OST2713	30	87%	24	100%	24	75%
	OST2828	31	71%	22	82%	26	88%
	OST2852	9	89%	15	100%	13	85%
	OST2905	1	100%				
	OST2949	1	100%	1	100%		
	QMB1001	41	66%	14	64%	93	63%
	Major	515	86%	477	86%	564	81%
	Total	6905	78%	6913	80%	6873	79%

Course Success Rates by Campus – Multiple Campuses Only (1 of 2)

Major, Associa	ted Courses	and Instructional	2012	2-2013	2013	-2014	2014-2015	
	Method		Attempted	% Successful	Attempted	% Successful	Attempted	% Successful
		Daytona	279	79%	202	78%	207	76%
		Deland	104	82%	173	82%	90	74%
	ECO2013	Deltona	63	81%	46	72%	58	67%
	ECO2013	Flagler/Palm Cst	115	81%	80	85%	94	77%
		New Smyrna Beach	51	76%	57	86%	23	74%
		Course	612	80%	558	80%	472	75%
		Daytona	174	76%	202	77%	163	84%
		Deland	56	86%	68	79%	63	79%
	FC02022	Deltona	46	61%			20	80%
	ECO2023	Flagler/Palm Cst			33	73%	50	66%
		New Smyrna Beach	29	69%			13	85%
		Course	305	75%	303	77%	309	80%
2059 BUSINESS		Daytona	93	72%	68	66%	75	72 %
ADMINISTRATION	GEB1011	Deland	50	70%	20	75%	25	84%
ADMINISTRATION		Course	143	71%	88	68%	100	75%
		Daytona	118	77%	90	71%	106	78%
		Deland	69	71%	58	62%	12	50%
	GEB2430	Deltona	17	71%			19	84%
	GEBZ430	Flagler/Palm Cst	16	69%			38	84%
		New Smyrna Beach					20	90%
		Course	220	74%	148	68%	195	79%
		Daytona	64	75%	54	78%	62	76%
	ISM2000	Deland	14	64%				
		Course	78	73%	54	78%	62	76%
		Adv Tech College			2	100%		
	MNA2949	Daytona	2	100%				
		Course	2	100%	2	100%		

Course Success Rates by Campus – Multiple Campuses Only (2 of 2)

Major, Associa	ated Courses	and Instructional	2012	2-2013	2013	-2014	2014-2015	
	Method		Attempted	% Successful	Attempted	% Successful	Attempted	% Successful
		Daytona	53	62%	47	85%	23	74%
		Deland	12	75%				
	DI II 2244	Deltona					9	56%
	BUL2241	Flagler/Palm Cst					10	40%
2062 PARALEGAL- LEGAL ASST		New Smyrna Beach					6	83%
LLUAL ASSI		Course	65	65%	47	85%	48	65%
	PLA2880	Daytona	52	69%	45	73%		
		Deland	21	81%	7	71%		
		Course	73	73%	52	73%		
		Daytona	130	80%	117	77%		
	ACG2022	Deland	21	71%	22	68%		
2084		Course	151	79%	139	76%		
ACCOUNTING TECHNOLOGY	ACG2071	Daytona	61	75%	49	82%	49	88%
		Deland					14	93%
		Course	61	75%	49	82%	63	89%

Course Success Rates by Instructional Method – Multiple Methods Only (1 of 3)

Major, Associated	d Courses an	d Instructional	2012	-2013	2013-	2014	2014-2015		
	Method		Attempted	% Successful	Attempted	% Successful	Attempted	% Successful	
		Hybrid	498	80%	511	81%	436	74%	
	ECO2013	Lecture	114	77%	47	77%	36	81%	
	ECO2013	Online	408	78%	382	77%	429	79%	
		Course	1020	79%	940	79%	901	77%	
		Hybrid	250	75%	203	74%	235	78%	
	ECO2023	Lecture	55	75%	100	84%	74	86%	
	ECO2023	Online	328	80%	419	82%	394	86%	
		Course	633	78%	722	80%	703	83%	
		Hybrid	143	71%	88	68%	100	75%	
	GEB1011	Online	242	72%	265	78%	224	76%	
2059 BUSINESS		Course	385	72%	353	76%	324	76%	
ADMINISTRATION	GEB2430	Hybrid	220	74%	148	68%	195	79%	
ADMINISTRATION		Online	526	83%	515	82%	589	80%	
		Course	746	80%	663	79%	784	80%	
		Hybrid	78	73%	54	78%	62	76%	
	ISM2000	Online	315	70%	339	73%	326	77%	
		Course	393	71%	393	73%	388	77%	
		Hybrid	25	68%	26	65%			
	MAN2021	Online	179	72%	197	79%	168	80%	
		Course	204	71%	223	78%	168	80%	
		Online	27	96%	18	67%	12	83%	
	MKA2021	Open Lab					19	84%	
		Course	27	96%	18	67%	31	84%	

Course Success Rates by Instructional Method – Multiple Methods Only (2 of 3)

Major, Assoc	iated Courses a	nd Instructional	2012	2-2013	2013	3-2014	2014	2014-2015	
	Method		Attempted	% Successful	Attempted	% Successful	Attempted	% Successful	
		Hybrid	65	65%	47	85%	48	65%	
	BUL2241	Online	211	74%	187	73%	206	80%	
		Course	276	72%	234	75%	254	77%	
		Lecture	38	92%					
	OST1435	Online			84	90%	64	78%	
		Course	38	92%	84	90%	64	78%	
2062		Hybrid	44	86%	19	89%			
2062 PARALEGAL-	PLA1003	Online			44	70%	64	70%	
LEGAL ASST		Course	44	86%	63	76%	64	70%	
LEGAL ASSI	PLA2303	DIS					1	100%	
		Hybrid	42	90%					
		Online			55	87%	36	86%	
		Course	42	90%	55	87%	37	86%	
	PLA2880	Hybrid	73	73%	52	73%			
		Online	179	64%	127	75%	112	71%	
		Course	252	66%	179	74%	112	71%	
		Hybrid					134	75%	
	ACG2021	Online					254	64%	
		Course					388	68%	
2084		Hybrid	151	79%	139	76%			
ACCOUNTING TECHNOLOGY	ACG2022	Online	241	77%	330	76%	109	87%	
		Course	392	78%	469	76%	109	87%	
		Hybrid	61	75%	49	82%	63	89%	
	ACG2071	Online	173	88%	194	85%	191	83%	
		Course	234	85%	243	84%	254	85%	

Course Success Rates by Instructional Method – Multiple Methods Only (3 of 3)

Major, Associate	ed Courses ar	d Instructional	2012	2-2013	2013	3-2014	2014-2015	
	Method		Attempted	% Successful	Attempted	% Successful	Attempted	% Successful
2228 OFFICE		Hybrid	17	88%	7	100%		
ADM- MED	OST2461	Online			11	91%	24	92%
SYSTEMS		Course Total	17	88%	18	94%	24	92%
		Hybrid	27	89%	50	92%	37	86%
	OST1100	Online	24	83%	16	100%	25	92%
		Course Total	51	86%	66	94%	62	89%
	OST1110	Hybrid	19	95%	25	96%	30	80%
		Online	8	100%	10	80%	7	86%
		Course Total	27	96%	35	91%	37	81%
	OST2431	Hybrid	12	83%	8	88%		
2229 OFFICE ADMINISTRATION		Online			20	90%	38	95%
ADMINISTRATION		Course Total	12	83%	28	89%	38	95%
		DIS	2	100%				
	OST2501	Online	61	95%	41	85%	38	87%
		Course Total	63	95%	41	85%	38	87%
		Hybrid					21	52%
	QMB1001	Online	41	66%	14	64%	72	67%
		Course Total	41	66%	14	64%	93	63%

Course Success Rates by Multiple Session/Sub-session Only (1 of 9)

Major Associ	atad Cauraa	. and C	uh sassian	201	2-2013	2013	-2014	2014-2015	
Major, Associa	ated Course	s and S	ub-session	Attempted	% Successful	Attempted	% Successful	Attempted	% Successful
		FA	Full term	16	100%	21	90%	17	76%
	RTV1000	SP	Full term	20	100%	13	100%	15	80%
			Course	36	100%	34	94%	32	78%
2070 751 51 (10101)		FA	Full term	7	100%	12	100%	8	100%
0979 TELEVISION STUDIO PROD	RTV1201	SP	Full term	14	93%	19	95%	15	93%
310DIO PROD			Course	21	95%	31	97%	23	96%
		FA	Full term			12	100%	13	92%
	RTV2222	SP	Full term	7	100%	12	100%	7	100%
			Course	7	100%	24	100%	20	95%
			A term	161	81%	166	86%	98	80%
	ECO2013	FA	B term	60	75%			92	68%
			Full term	234	78%	283	79%	206	77%
			Session	455	78%	449	82%	396	76%
		65	A term	74	88%	52	65%	116	73%
			B term	66	65%	71	70%	99	77%
		SP	Full term	248	80%	261	77%	162	78%
2059 BUSINESS			Session	388	79%	384	74%	377	76%
ADMINISTRATION		SU	Full term	177	82%	107	84%	128	84%
			Course	1020	79%	940	79%	901	77%
			A term	30	73%	32	81%	36	69%
		FA	Full term	142	66%	120	68%	96	73%
			Session	172	67%	152	71%	132	72%
		SP	Full term	155	72%	131	72%	115	78%
		SU	Full term	58	86%	70	93%	77	78%
			Course	385	72%	353	76%	324	76%

Course Success Rates by Multiple Session/Sub-session Only (2 of 9)

Major Associ	atad Carres	. a.a.d C	uh assaisu	2012	2-2013	2013	-2014	2014-2015	
Major, Associ	ated Courses	and S	up-session	Attempted	% Successful	Attempted	% Successful	Attempted	% Successful
		FA	Full term	27	74%	12	100%		
	GEB2351	SP	Full term	17	65%				
		Course		44	70%	12	100%		
			A term	16	69%			37	86%
			B term	41	83%	48	88%	76	67%
		FA	Full term	233	75%	226	75%	184	79%
			Session	290	76%	274	77%	297	77%
	GEB2430		A term	59	92%	69	86%	78	86%
	GEDZ430	SP	B term	66	77%	47	79%	77	70%
		32	Full term	189	81%	162	74%	231	82%
			Session	314	82%	278	78%	386	80%
		SU	Full term	142	86%	111	86%	101	86%
2059 BUSINESS			Course	746	80%	663	79%	784	80%
ADMINISTRATION		FA	B term	23	78%	34	79%	57	60%
			Full term	146	67%	112	73%	109	79%
			Session	169	69%	146	75%	166	72%
	ISM2000		B term	47	77%	43	95%	34	65%
	131012000	SP	Full term	132	72%	119	72%	128	84%
			Session	179	73%	162	78%	162	80%
		SU	Full term	45	69%	85	61%	60	83%
			Course	393	71%	393	73%	388	77%
			A term	39	72%	29	97%	35	86%
	B44812024	FA	Full term	64	67%	59	73%	36	72%
			Session	103	69%	88	81%	71	79%
	MAN2021	SP	Full term	72	71%	80	70%	67	75%
		SU	Full term	29	79%	55	84%	30	97%
			Course	204	71%	223	78%	168	80%

Course Success Rates by Multiple Session/Sub-session Only (3 of 9)

Major Associ	iated Courses	and C	h coccion	2012	2-2013	2013-2014		2014-2015	
iviajor, Assoc	iated Courses	and Su	p-session	Attempted	% Successful	Attempted	% Successful	Attempted	% Successful
		FA	Full term	62	69%	58	78%	37	89%
	MAR2011	SP	Full term	37	70%	39	72 %	38	79%
		SU	Full term					22	73 %
			Course	99	70%	97	75%	97	81%
	MAR2101		B term					20	65%
		FA	Full term			38	71%	34	82%
			Session			38	71%	54	76%
			B term	34	94%				
		SP	Full term			33	79%	40	73%
			Session	34	94%	33	79%	40	73%
		SU	Full term			34	91%	26	85%
			Course	34	94%	105	80%	120	77%
2059 BUSINESS	MAR2321	SP	A term	35	94%				
ADMINISTRATION			Full term			35	83%	39	79%
			Session	35	94%	35	83%	39	79%
		Course		35	94%	35	83%	39	79%
			A term	27	96%				
		FA	B term					19	84%
	MKA2021	FA	Full term			18	67%		
	IVIKAZUZI		Session	27	96%	18	67%	19	84%
		SP	B term					12	83%
			Course	27	96%	18	67%	31	84%
		FA	Full term	30	97%	34	79%	37	78%
			B term	27	81%				
	MNA2161	SP	Full term			32	81%	33	73%
			Session	27	81%	32	81%	33	73%
			Course	57	89%	66	80%	70	76%

Course Success Rates by Multiple Session/Sub-session Only (4 of 9)

Major Assoc	iated Courses	and Cu	h sossion	2012	2-2013	2013-2014		2014-2015	
iviajor, Assoc	iated Courses	and Su	p-session	Attempted	% Successful	Attempted	% Successful	Attempted	% Successful
		FA	A term	27	93%	30	83%	36	94%
	MNA2345	SP	A term	35	89%	47	96%	38	95%
2050 BUCINESS			Course	62	90%	77	91%	74	95%
		FA	Full term			2	100%		
2059 BUSINESS ADMINISTRATION	MNA2949	SU	Full term	2	100%				
ADMINISTRATION			Course	2	100%	2	100%		
		FA	Full term	33	70%	31	84%	37	89%
	CDN 42000	SP	Full term	42	69%	45	76%	74	76%
	SBM2000	SU	Full term	29	83%	33	85%	29	79%
			Course	104	73%	109	81%	140	80%
			A term	29	69%				
		FA	B term			32	72%	41	68%
			Full term	111	72%	56	82%	55	75%
	BUL2241		Session	140	71%	88	78%	96	72%
			B term	21	43%	29	72%	38	92%
		SP	Full term	63	73%	59	64%	63	71%
			Session	84	65%	88	67%	101	79%
2062 PARALEGAL-		SU	Full term	52	85%	58	83%	57	81%
LEGAL ASST			Course	276	72%	234	75%	254	77%
		FA	Full term	22	68%	27	81%	16	75%
	BUL2242	SP	Full term	19	79%	24	79%	18	72%
	DULZZ4Z	SU	Full term	30	87%	18	89%	19	84%
			Course	71	79%	69	83%	53	77%
		FA	Full term	20	90%	57	93%	28	89%
	OST1435	SP	Full term	18	94%	27	85%	36	69%
			Course	38	92%	84	90%	64	78%

Course Success Rates by Multiple Session/Sub-session Only (5 of 9)

	'alad Carra	1 . C	.	201	2-2013	2013	-2014	2014-2015	
iviajor, Assoc	ciated Courses	and Su	b-session	Attempted	% Successful	Attempted	% Successful	Attempted	% Successful
			A term	29	100%	46	96%	31	87%
		FA	B term	37	84%	45	78%	37	68%
			Session	66	91%	91	87%	68	76%
			A term			52	77%	35	83%
	OST1141	SP	B term	29	79%	28	86%	31	71%
		38	Full term	28	82%				
			Session	57	81%	80	80%	66	77%
		SU	Full term	38	84%	31	94%	25	92%
			Course	161	86%	202	85%	159	79%
		FA	Full term	28	89%	19	89%	33	76%
	PLA1003	SP	Full term	16	81%	44	70%	31	65%
20C2 DADALECAL			Course	44	86%	63	76%	64	70%
2062 PARALEGAL- LEGAL ASST		FA	Full term	20	90%	12	100%	12	92%
LLUAL A331	PLA1103	SP	Full term	18	89%	17	76%		
		Course		38	89%	29	86%	12	92%
		FA	Full term	20	95%	16	100%	11	100%
	PLA2114	SP	Full term	17	100%	12	92%	10	100%
			Course	37	97%	28	96%	21	100%
		FA	Full term	42	90%	30	83%	23	83%
	DI 42202	SP	Full term					1	100%
	PLA2303	SU	Full term			25	92%	13	92%
			Course	42	90%	55	87%	37	86%
		FA	Full term	29	79%	17	82%	21	95%
	PLA2460	SP	Full term	23	83%	20	85%	17	71%
			Course	52	81%	37	84%	38	84%

Course Success Rates by Multiple Session/Sub-session Only (6 of 9)

			201	2-2013	2013	-2014	2014-2015		
Major, Assoc	ciated Courses	and Su	b-session		% Successful	Attempted	% Successful		% Successful
			B term	34	47%			15	60%
		FA	Full term	71	70%	69	75%	33	73%
			Session	105	63%	69	75%	48	69%
			A term	22	68%	15	87%		
2062 PARALEGAL- LEGAL ASST	PLA2880		B term	22	45%				
LEGAL ASSI		SP	Full term	51	65%	50	64%	40	75%
			Session	95	61%	65	69%	40	75%
		SU	Full term	52	83%	45	80%	24	67%
		Course		252	66%	179	74%	112	71%
			B term					35	51%
		FA	Full term					181	69%
			Session					216	66%
	ACG2021	1 SP	B term					36	50%
			Full term					136	75%
			Session					172	70%
			Course					388	68%
2084	ACG2022		B term			31	65%		
ACCOUNTING		FA	Full term	158	73%	172	75%		
TECHNOLOGY			Session	158	73%	203	73%		
	ACGZUZZ	SP	Full term	151	75 %	170	72 %		
		SU	Full term	83	92%	96	89%	109	87%
			Course	392	78%	469	76%	109	87%
		FA	Full term	71	86%	81	77%	66	76%
	ACG2071	SP	Full term	100	78%	97	89%	117	85%
	ACG20/1	SU	Full term	63	95%	65	86%	71	92%
			Course	234	85%	243	84%	254	85%

Course Success Rates by Multiple Session/Sub-session Only (7 of 9)

Major, Associated Courses and Sub-session			201	2-2013	2013	-2014	2014-2015		
iviajor, Asso		and Su	p-session	Attempted	% Successful	Attempted	% Successful	Attempted	% Successful
		FA	Full term	26	46%	37	76%	25	56%
			A term	27	78%	41	78%		
	APA1711	SP	B term	22	64%			35	71%
	APAI/II		Session	49	71%	41	78%	35	71%
		SU	Full term	28	57%	25	80%	17	76%
			Course	103	61%	103	78%	77	68%
			B term					18	61%
		FA	Full term	37	81%	36	75%	72	63%
			Session	37	81%	36	75%	90	62%
	FIN1100	SP	A term	29	83%	83	90%	38	89%
			B term	22	59%			38	71%
2084			Session	51	73%	83	90%	76	80%
ACCOUNTING		SU	Full term	27	74%	33	82%	39	87%
TECHNOLOGY			Course	115	76%	152	85%	205	74%
		FA	B term	36	58%	34	71%	30	73%
			Full term	33	67%	37	59%	35	74%
			Session	69	62%	71	65%	65	74%
	FIN2000	SP	B term	27	48%	37	68%	35	83%
	FINZOOO		Full term	26	77%	44	68%	39	82%
			Session	53	62%	81	68%	74	82%
		SU	Full term	27	59%				
			Course	149	62%	152	66%	139	78%
		FA	Full term	25	68%	28	75%	31	74%
	TAX2000	SP	Full term	26	88%	20	60%	26	69%
	IAAZUUU	SU	Full term	22	68%				
			Course	73	75%	48	69%	57	72%

Course Success Rates by Multiple Session/Sub-session Only (8 of 9)

Major, Associated Courses and Sub-session			201	2-2013	2013	-2014	2014-2015		
iviajor, Assoc	iated Courses	and Su	p-session	Attempted	% Successful	Attempted	% Successful	Attempted	% Successful
2228 OFFICE		FA	Full term	11	91%	7	100%	14	93%
ADM- MED	OST2461	SP	Full term	6	83%	11	91%	10	90%
SYSTEMS			Course	17	88%	18	94%	24	92%
		FA	Full term	10	90%	22	91%	19	84%
	OST1100	SP	Full term	17	88%	28	93%	18	89%
	0311100	SU	Full term	24	83%	16	100%	25	92%
			Course	51	86%	66	94%	62	89%
		FA	Full term	10	100%	9	100%	18	83%
	OST1110	SP	Full term	9	89%	16	94%	12	75%
		SU	Full term	8	100%	10	80%	7	86%
			Course	27	96%	35	91%	37	81%
	OST1330	FA	Full term	35	86%	37	59%	33	67%
		SP	Full term	36	81%	40	75%	30	70%
2220 055105		SU	Full term	20	95%	23	91%	17	82%
2229 OFFICE ADMINISTRATION			Course	91	86%	100	73%	80	71%
ADMINISTRATION	OST1711	FA	Full term	17	71%	18	100%	13	77%
		SP	Full term	14	57%	5	40%	9	100%
		SU	Full term	9	100%				
			Course	40	73%	23	87%	22	86%
		FA	Full term	7	71%	2	100%	1	100%
	OST1760	SP	Full term	3	67%	2	100%		
			Course	10	70%	4	100%	1	100%
		FA	Full term	16	94%	36	89%	37	89%
	OCTABAC	SP	Full term					23	74%
	OST2336	SU	Full term	15	87%				
			Course	31	90%	36	89%	60	83%

Course Success Rates by Multiple Session/Sub-session Only (9 of 9)

Major, Associated Courses and Sub-session				2012	2012-2013		2013-2014		2014-2015	
Major, Assoc	lated Courses	ana Su	b-session	Attempted	% Successful	Attempted	% Successful	Attempted	% Successful	
		FA	Full term	31	97%	26	81%	34	88%	
	OCT 2401	SP	Full term	31	94%	35	89%	20	90%	
	OST2401	SU	Full term	15	100%	7	86%	16	94%	
			Course	77	96%	68	85%	70	90%	
	OST2431	FA	Full term	3	100%	8	88%	23	96%	
		SP	Full term	9	78%	20	90%	15	93%	
			Course	12	83%	28	89%	38	95%	
2229 OFFICE	OST2501	SP	Full term	61	95%	41	85%	38	87%	
ADMINISTRATION		SU	Full term	2	100%					
		Course		63	95%	41	85%	38	87%	
		FA	Full term	13	69%	15	100%	10	60%	
	OST2713	SP	Full term	17	100%	9	100%	14	86%	
			Course	30	87%	24	100%	24	75%	
		FA	Full term	24	58%	14	64%	56	63%	
	QMB1001	SP	Full term	17	76%			37	65%	
			Course	41	66%	14	64%	93	63%	

Placement Rates											
		2010/11		2011	2011/12		12/13	Average Annual			
Program Title	Major(s)	DSC%	FCS%	DSC%	FCS%	DSC%	FCS%	Salary			
MARKETING, SALES,SER ENT	0817										
BUSINESS OPER/ENTREPREN	0913	100%	97%	100%	96%	100%	100%	\$**,***			
OFFICE MANAGEMENT	0914	80%	88%	80%	94%	97%	99%	\$ 28,616			
BUSINESS MANAGEMENT	0916	100%	100%	100%	99%	100%	99%	\$ 35,100			
OFFICE MGMT-MEDICAL	0919	80%	88%	80%	94%	97%	99%	\$ 28,616			
OFFICE SUPPORT-TECH. CER	0926	100%	89%	87%	92%	98%	99%	\$ 27,024			
ACCOUNTING OPER-TAX PREP	0935	94%	94%	100%	93%	65%	78%	\$ 32,324			
ACCOUNTING TECH MGMT	0943	91%	84%	86%	87%	54%	63%	\$ 30,448			
TELEVISION STUDIO PROD	0979					83%	1%	\$**,***			
BUSINESS ADMINISTRATION	2059	94%	92%	88%	93%	90%	97%	\$**,***			
PARALEGAL-LEGAL ASST	2062	50%	82%	100%	85%	77%	76%	\$**,***			
ACCOUNTING TECHNOLOGY	2084	100%	85%	83%	83%	75%	59%	\$ 30,996			
INDUSTRIAL MGMT TECH	2221					100%	97%	\$**,***			
OFFICE ADM-MED SYSTEMS	2228					100%	98%	\$**,***			
OFFICE ADMINISTRATION	2229					100%	98%	\$**,***			

Notes:

Graduates in cohort year are tracked in the following year and reported 1 year later.

All continuing education outcomes are based on enrollment data for the fall semester and preliminary winter/spring semester.

All employment outcomes are based on the October - December quarterly data each year.

Individuals are only counted in one educational sector.

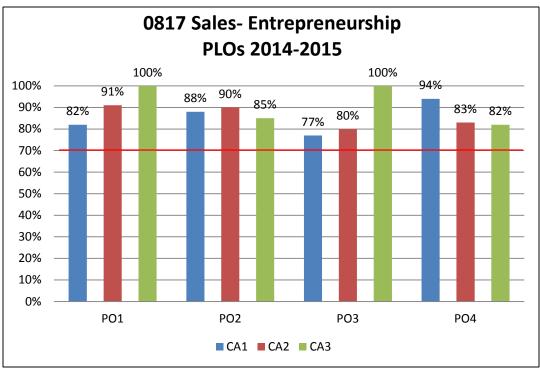
Full quarter earnings displayed only when 10 or more graduates are employed full time/full quarter.

Source: IR Program Assessment Data

Sales Entrepreneurship Certificate #0817

Graduates of the program will be able to:

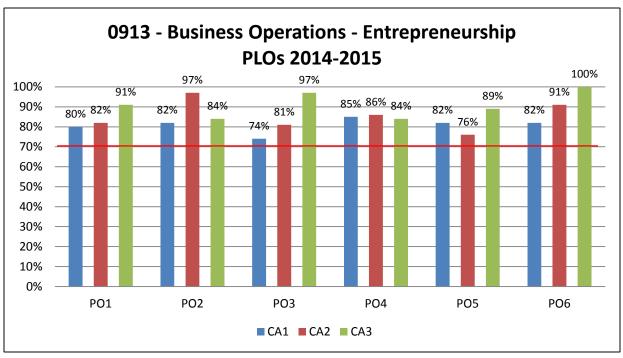
- 1. Create a project for an organization that incorporates marketing research and concepts.
- 2. Differentiate social media marketing platforms, options and their beliefs to organizations.
- 3. Plan and organize a sales presentation.
- 4. Identify methods for evaluating the effectiveness of various advertising media.



CA: Critical Assignment

Business Management Certificate #0913

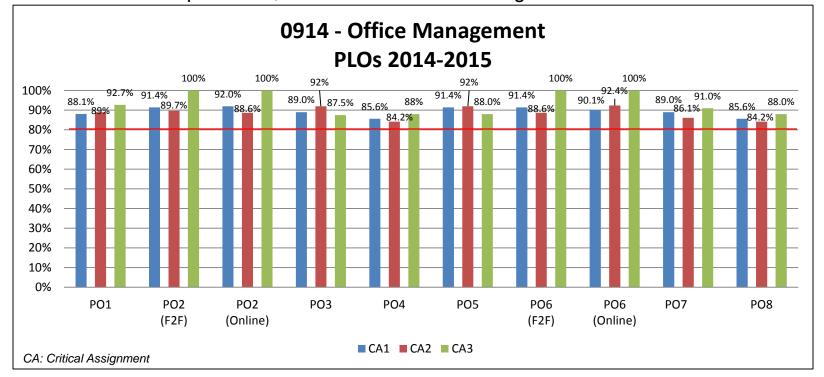
- 1. Prepare and use financial information to support decision making.
- 2. Generate effective communication of ideas, concepts and terminology.
- 3. Interpret and apply business related theories and technology to problems, cases, or research papers.
- 4. Utilize appropriate software and prepare applicable business documentation.
- 5. Formulate a marketing plan for a company that incorporates marketing concepts.
- 6. Develop a business plan for a new business venture.



CA: Critical Assignment

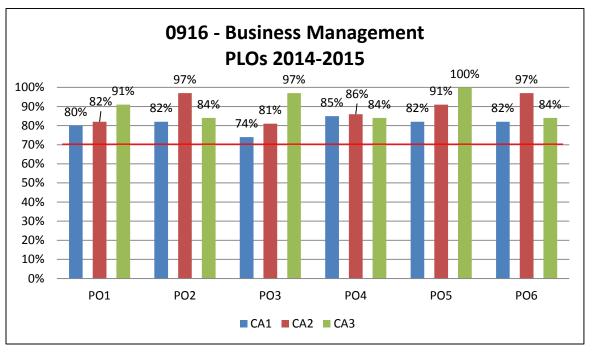
Certificate Office Management #0914

- Communicate in a clear and effective manner.
- 2. Perform keyboarding and document processing activities.
- 3. Demonstrate knowledge of human relations skills.
- 4. Demonstrate employability skills.
- 5. Develop leadership skills.
- 6. Perform information processing and transmittal activities.
- 7. Perform decision-making activities as related to business software and the office environment.
- 8. Perform business computations, records and office management skills.



Business Management Certificate #0916

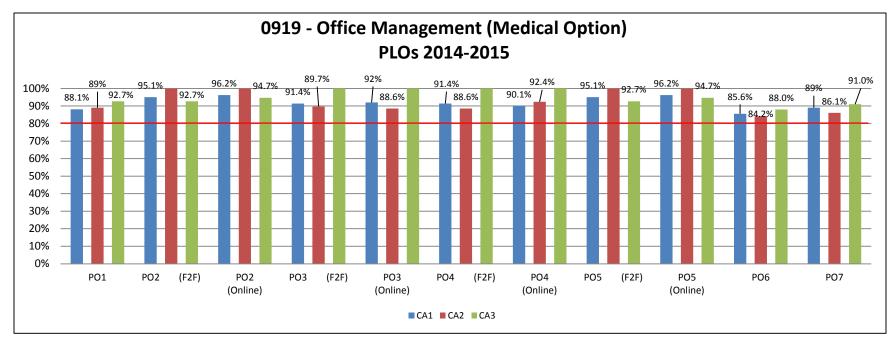
- 1. Prepare and use financial information to support decision making.
- 2. Generate effective communication of ideas, concepts and terminology.
- Interpret and apply business related theories and technology to problems, cases, or research papers.
- 4. Utilize appropriate software and prepare applicable business documentation.
- 5. Formulate a marketing plan for a company that incorporates marketing concepts.
- 6. Develop a business plan for a new business venture.



CA: Critical Assignment

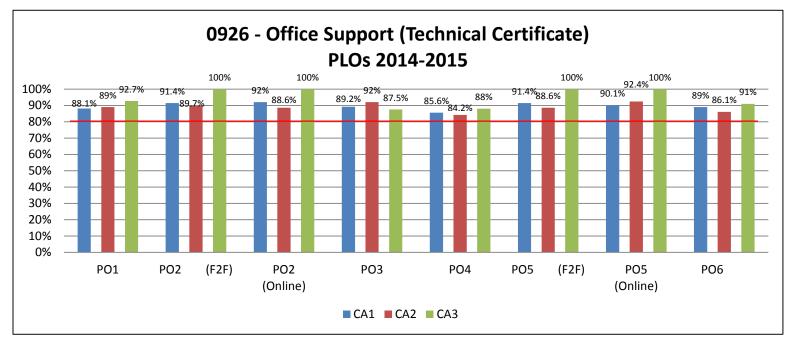
Certificate Office Management (Medical Option) #0919

- Communicate in a clear and effective manner.
- 2. Perform business computations, records and medical office management skills.
- 3. Perform keyboarding and document processing activities.
- 4. Perform information processing and transmittal activities.
- 5. Develop leadership skills.
- Demonstrate employable skills.
- Demonstrate knowledge of human relations skills.



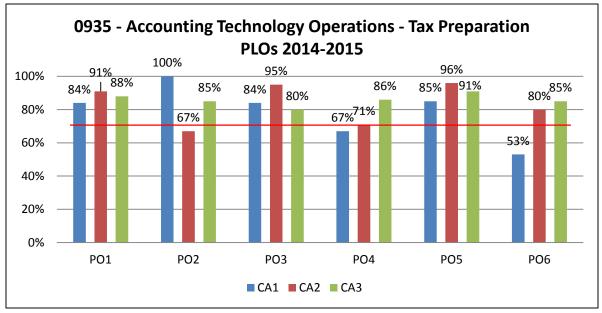
Certificate Office Support (Technical) #0926

- 1. Communicate in a clear and effective manner.
- 2. Perform keyboarding and document processing activities.
- 3. Demonstrate knowledge of human relations.
- Demonstrate employability skills.
- 5. Perform information processing and transmittal activities.
- 6. Perform decision-making activities as related to business software and the office environment.



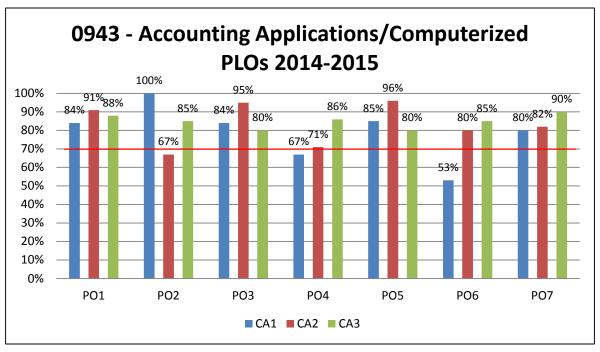
Accounting Technology Operations – Tax Preparation - #0935

- Demonstrate clear and effective communication
- 2. Solve business problems using critical thinking.
- 3. Identify and discuss legal and ethical issues in tax preparation, financial planning, and the business environment.
- Use appropriate software and hardware to produce tax returns, financial plans, and financial reports.
- 5. Demonstrate a basic working knowledge of estate planning, investment planning and cash management.
- Apply Generally Accepted Accounting Principles to record, summarize, and report business transactions.



AS Certificate – Accounting Applications/Computerized #0943

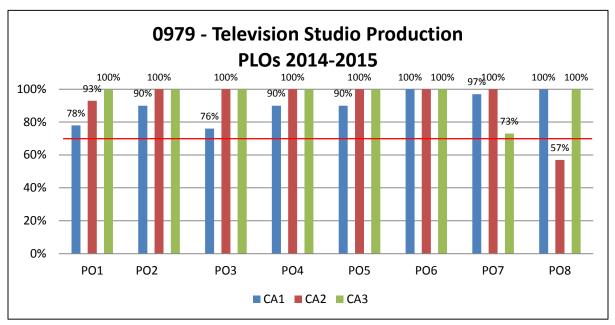
- 1. Demonstrate clear and effective communication
- 2. Solve business problems using critical thinking.
- 3. Identify and discuss legal and ethical issues in tax preparation, financial planning, and the business environment.
- 4. Use appropriate software and hardware to produce tax returns, financial plans, and financial reports.
- 5. Demonstrate a basic working knowledge of estate planning, investment planning and cash management.
- 6. Apply Generally Accepted Accounting Principles to record, summarize, and report business transactions.
- 7. Demonstrate an understanding of corporate finance in the field of business.



CA: Critical Assignment

Television Studio Production Certificate #0979

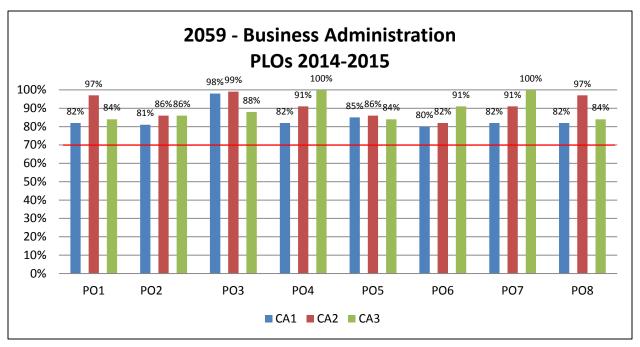
- Exhibit team skills.
- 2. Model safe and efficient work practices.
- 3. Create appropriate lighting for location and/or set productions.
- 4. Operate a video camera
- 5. Generate studio and/or location footage.
- 6. Record mix, and edit audio resources.
- 7. Use production control room equipment.
- 8. Organize and edit video resources



CA: Critical Assignment

AS Business Administration #2059

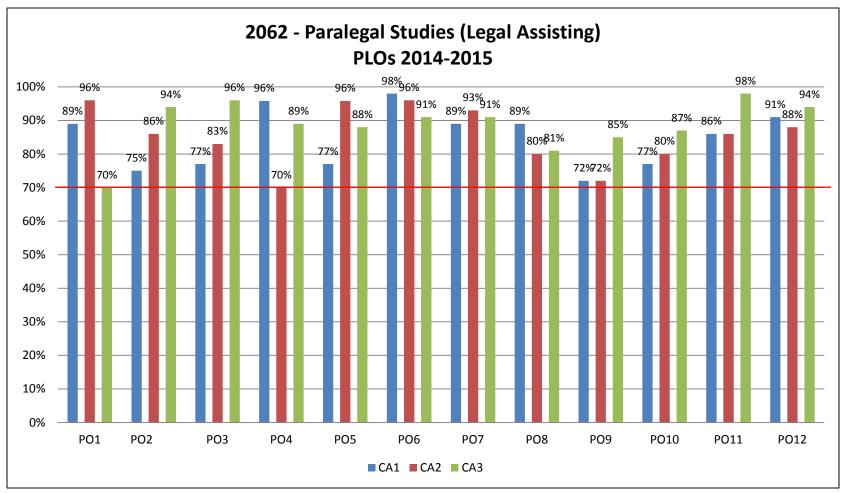
- Generate effective communication of ideas, concepts and terminology.
- 2. Identify legal and ethical concerns and demonstrate social responsibility in business situations.
- 3. Explain how economic theories impact businesses and consumers.
- 4. Interpret and apply business related theories and technology to problems, cases, or research papers.
- 5. Utilize appropriate software and prepare applicable business documentation.
- 6. Create and analyze financial information for management related decisions.
- 7. Formulate a marketing plan for a company that incorporates marketing concepts.
- 8. Develop a business plan for a new business venture.



AS Paralegal Studies (Legal Assisting) #2062

- Communicate in a clear and effective manner.
- 2. Identify and apply ethical and professional standards of the paralegal profession.
- 3. Demonstrate ability to utilize the law library and electronic legal research to create well-written legal documents.
- 4. Apply knowledge of tort law, constitutional law, and criminal law concepts to analyze factual situations.
- 5. Demonstrate knowledge of all phases of litigation practice and procedure.
- 6. Examine real property law and its application to real property transactions.
- 7. Analyze issues related to estate planning and probate administration concepts and their application to probate procedures.
- 8. Identify the fundamental principles of the law of business organizations.
- Explain how contract law and the Uniform Commercial Code impacts individuals and business entities.
- 10. Demonstrate knowledge of entrepreneurship, management techniques and procedures.
- 11. Analyze family law situations by applying family law and procedure.
- 12. Identify and demonstrate employability skills.

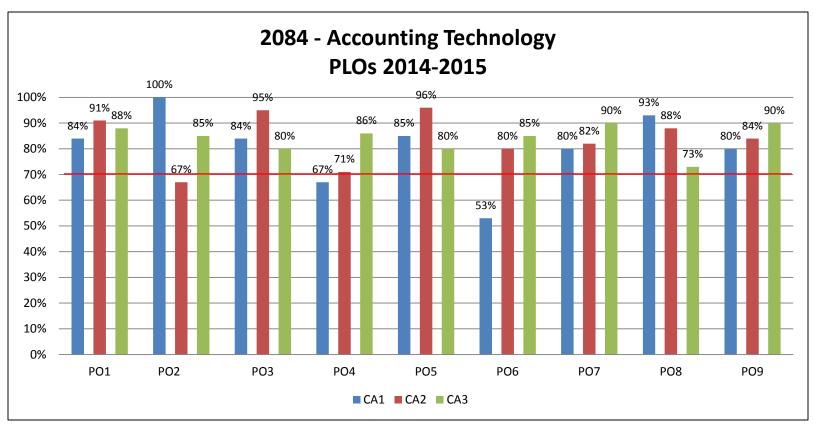
AS Paralegal Studies (Legal Assisting) #2062



AS Accounting Technology #2084

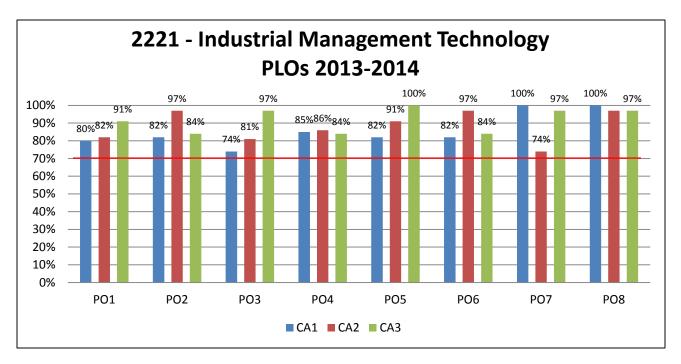
- Demonstrate clear and effective communication
- 2. Solve business problems using critical thinking.
- 3. Identify and discuss legal and ethical issues in tax preparation, financial planning, and the business environment.
- 4. Use appropriate software and hardware to produce tax returns, financial plans, and financial reports.
- 5. Demonstrate a basic working knowledge of estate planning, investment planning and cash management.
- 6. Apply Generally Accepted Accounting Principles to record, summarize, and report business transactions.
- 7. Demonstrate an understanding of corporate finance in the field of business.
- 8. Identify sound measures of internal control and protection of business assets.
- 9. Demonstrate an understanding of the global business environment.

AS Accounting Technology #2084



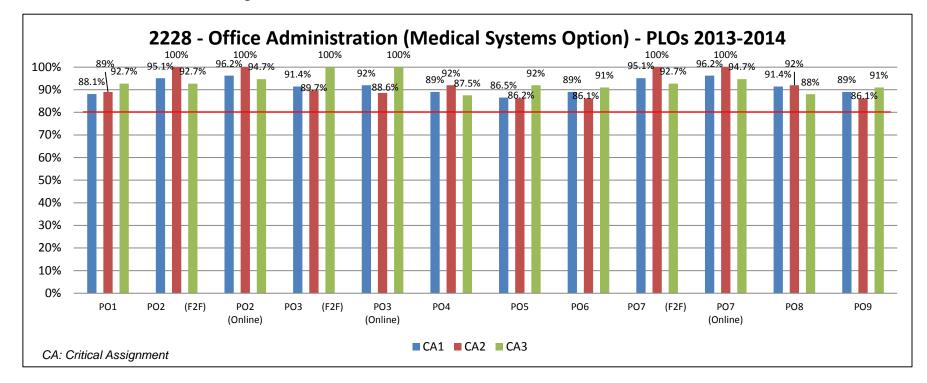
AS Industrial Management, code 2221

- Prepare and use financial information to support decision making.
- 2. Generate effective communication of ideas, concepts and terminology.
- 3. Interpret and apply business related theories and technology to problems, cases, or research papers.
- 4. Utilize appropriate software and prepare applicable business documentation.
- 5. Formulate a marketing plan for a company that incorporates marketing concepts.
- 6. Develop a business plan for a new business venture.
- 7. Demonstrate proficiency in a technical field including theory, applications, troubleshooting and safety.
- 8. Demonstrate the ability to plan and initiate projects related to the field.



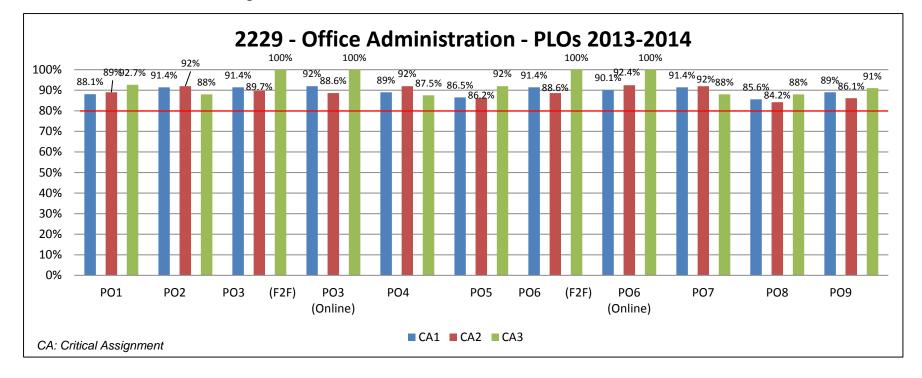
Office Administration (Medical Systems Option) #2228

- 1. Communicate in a clear and effective manner.
- 2. Perform business computations, records and medical office management skills.
- 3. Perform keyboarding and document processing activities.
- Demonstrate knowledge of human relations skills.
- 5. Demonstrate employable skills.
- 6. Perform information processing and transmittal activities.
- 7. Develop leadership skills.
- 8. Perform consumer purchasing activities.
- 9. Perform decision making activities.



AS Office Administration #2229

- 1. Communicate in a clear and effective manner.
- 2. Perform business computations, records and office management skills.
- 3. Perform keyboarding and document processing activities.
- 4. Demonstrate knowledge of human relation skills.
- 5. Demonstrate employability skills.
- 6. Perform information processing and transmittal activities.
- 7. Develop leadership skills.
- 8. Perform consumer purchasing activities.
- 9. Perform decision-making activities.



Assessment Data 2013-2014 and 2014-2015: Programs and Institutional Learning Outcomes

Program	Critical/ Creative Thinking		Communication		Cultural Literacy		Information & Technical Literacy	
	13/14	14/15	13/14	14/15	13/14	14/15	13/14	14/15
0817 - MARKETING, SALES,SER ENT	76%	82%-100%	61%	77%-100%	82%	82%-94%	88%	85%-90%
0913 - BUSINESS OPER/ENTREPREN.	76%	82%-100%	92%	82%-97%	76%	82%100%	65%	84%-86%
0914 - OFFICE MANAGEMENT	92%	86.2%-92%	93.6%	88.1%-92.7%	95.7%	88%-92%	98.2%	84%-89%
0916 - BUSINESS MANAGEMENT	76%	82%-100%	96%	82%-97%	76%	82%100%	65%	84%-86%
0919 - OFFICE MGMT-MEDICAL	93.1%	86.1%-91%	93.6%	88.1%-92.7%	92.7%	92.7%-100%	92.7%	86.1%-91%
0926 - OFFICE SUPPORT-TECH. CER	91.4%	88.6%-100%	93.6%	88.1%-92.7%	97%	84.2%-88%	92.7%	86.1%-91%
0935 - ACCOUNTING OPER-TAX PREP	82%	67%-91%	65%	84%-91%	79%	80%-91%	79%	67% -91%
0943 - ACCOUNTING TECH MGMT	82%	67%-91%	65%	84%-91%	79%	80%-91%	79%	67% -91%
0979 - TELEVISION STUDIO PROD	100%	100%	85%	74%-100%	100%	100%	95%	91%-100%
2059 - BUSINESS ADMINISTRATION	76%	82%-100%	82%	82%-97%	76%	82%-100%	65%	84%-86%
2062 - PARALEGAL-LEGAL ASST	86%	86%-96%	76%	76%-96%	70%	70%-92%	83%	83%-94%
2084 - ACCOUNTING TECHNOLOGY	82%	67%-91%	65%	84%-91%	70%	70%-84%	82%	67%-91%
2221 - INDUSTRIAL MGMT TECH	100%	82%-100%	78%	82%-97%	78%	82%-100%	65%	84%-86%
2228 - OFFICE ADM-MED SYSTEMS	95.7%	88%-92%	92%	86.2%-92%	95.7%	88%-92%	91.2%	91.2%-100%
2229 - OFFICE ADMINISTRATION	98%	85.5%-89%	92%	86.5%-92%	92.7%	92.7%-96.2%	92.7%	86.1%-91%