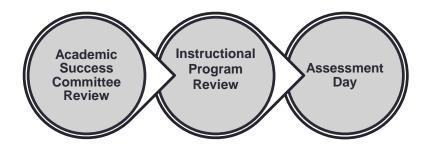
ASSESSMENT DAY

College of Arts and Sciences School of Behavioral and Social Sciences November 6, 2015

Academic Assessment



TYPE OF REVIEW	LEVEL	FOCUS	CONDUCTED BY	FREQUENCY
Academic Success Committee Review	Program	Quality of assessment practices	PC - Academic Success Committee	Years 1 & 2
Instructional Program Review	Program / Cluster	 Enrollment, retention, completion trends Industry certifications and job placement trends Program cost and staffing trends Advisory committees, curriculum changes 	PC - Instructional Program Review Committee	Year 3
Assessment Day	Course/ Program	 Enrollment by department, program and course and by age, gender and race Number of graduates, average class size Course success rate by instructional method, by campus and by sub-session Job placement Student learning outcomes and institutional learning outcomes 	Program Chair, Faculty (data provided by Institutional Effectiveness and Institutional Research)	Years 1, 2, 3

Programs

0813 - Addictions Studies Specialization

2007 - Human Services (Addictions Specialization)

Classes (1 of 2)

AFR1111 The Air Force Today II (General	AFD0400 The Development of Air Dever
Military Course) - AF102	AFR2130 The Development of Air Power I (General Military Course) - AF201
AFR3220 Force Leadership Studies I (Professional Officer Course) - AF301	AFR3221 Force Leadership Studies II (Professional Officer Course) - AF302
AFR4232 Preparation for Active Duty II (Professional Officer Course) - AF402	AMH2010 United States History to 1877
AMH2042 American Social History 1860 to Present	AMH2045 American Maritime History
AMH2057 The American Civil War	AMH2058 World War II
AMH2091 Survey of African American History	ANT2000 Introduction to Anthropology
CPO2001 Comparative Government	DEP2001 Infant Child and Adolescent Psychology
<u>DEP2402</u> Psychology of Adulthood and Aging	DEP2481 Death and Dying: Life and Living
<u>EUH2001</u> History of Western Civilization from 1648 to Present	EUH2905 Directed Study in European History
GEO2000 World Geography	GEO2420 Cultural Geography
HUS1332 Advanced Counseling/Interview Skills	HUS1400 Introduction to Chemical Dependency/Addiction
<u>HUS1423</u> Group Counseling in Substance Abuse	<u>HUS1424</u> Counseling for the Chemically Dependent
HUS1850 Human Services Externship I	HUS2308 Psychotherapy: Theory and Practice
	Military Course) - AF102 AFR3220 Force Leadership Studies I (Professional Officer Course) - AF301 AFR4232 Preparation for Active Duty II (Professional Officer Course) - AF402 AMH2042 American Social History 1860 to Present AMH2057 The American Civil War AMH2091 Survey of African American History CPO2001 Comparative Government DEP2402 Psychology of Adulthood and Aging EUH2001 History of Western Civilization from 1648 to Present GEO2000 World Geography HUS1332 Advanced Counseling/Interview Skills HUS1423 Group Counseling in Substance Abuse

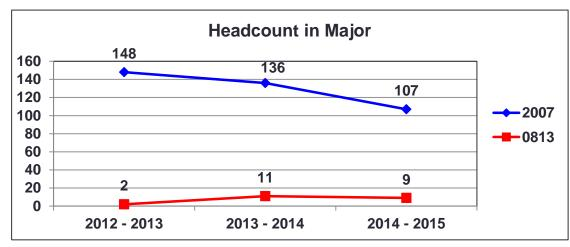
Classes (2 of 2)

HUS2425	<u>HUS2441</u> Addictions, Families, and Communities	<u>HUS2500</u> Issues and Ethics in Human Services
<u>HUS2520</u> Dynamics of Abnormal Human Behavior	HUS2851 Human Services Externship II	HUS2852 Human Services Externship III
HUS2933 Human Services Seminar	IDS2191 The 1960's - The Era of Metamorphosis	INP1390 Human Relations in the Workplace
INR2002 International Relations	MSL1001 Foundations of Officership - MSL101	MSL1002 Basic Leadership - MSL102
MSL2101 Individual Leadership Studies - MSL201	MSL2102 Leadership and Teamwork - MSL202	MSL3201 Adaptive Team Leadership - Army ROTC - MSL 301
MSL3202 Applied Team Leadership - Army ROTC - MSL 302	MSL3203	MSL4301 Adaptive Leadership - Army ROTC - MSL 401
MSL4302 Leadership in a Complex World - Army ROTC - MSL 402	PHI2010 Introduction of Philosophy	PHI2100 Philosophy of Reasoning, Argument and Critical Thinking
PHI2600 Introduction to Ethics	POS2001	POS2041 American Federal Government
POS2112 State and Local Government	POS2930 Russian Politics and Foreign Policy	PPE2001 Survey of Personality
POS2112 State and Local Government PSB2442 Addictions I - Psychology of Addictions		PPE2001 Survey of Personality PSY2905 Directed Study in Psychology
PSB2442 Addictions I - Psychology of	Policy	
PSB2442 Addictions I - Psychology of Addictions	Policy PSY1012 General Psychology	PSY2905 Directed Study in Psychology PSY2933 Special Topics in Clinical
PSB2442 Addictions I - Psychology of Addictions PSY2931	Policy PSY1012 General Psychology PSY2932 PSY2935 Special Topics in Parenting and	PSY2905 Directed Study in Psychology PSY2933 Special Topics in Clinical Psychology PSY2936 Special Topics in Comparative
PSB2442 Addictions I - Psychology of Addictions PSY2931 PSY2934	Policy PSY1012 General Psychology PSY2932 PSY2935 Special Topics in Parenting and Family Dynamics	PSY2905 Directed Study in Psychology PSY2933 Special Topics in Clinical Psychology PSY2936 Special Topics in Comparative Psychology

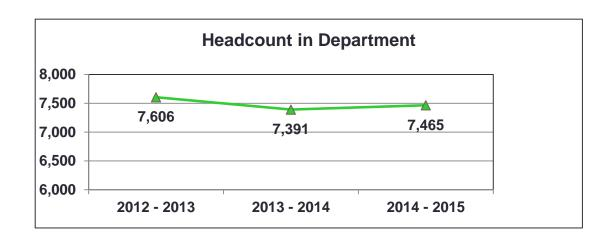
Last Assessment Day – Action Items

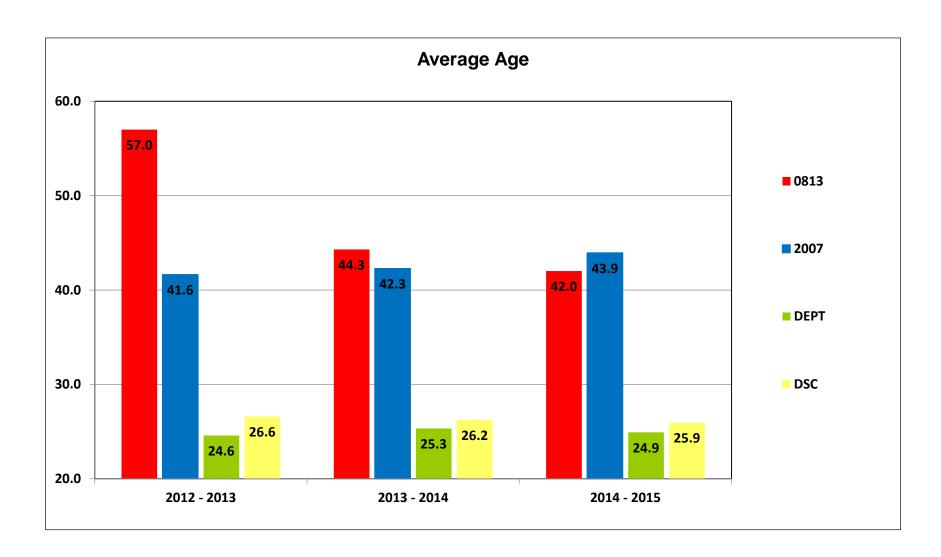
School of Behavioral and Social Sciences

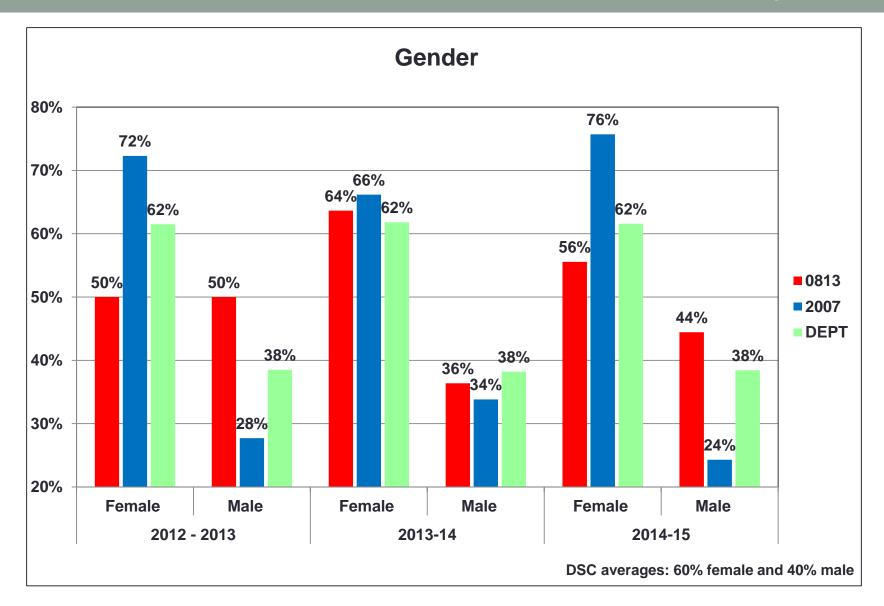
- 1. Brainstorm ways to improve online course success rate.
- 2. Study possibility to increase the number of hybrid courses.
- 3. Brainstorm ways to increase male enrollment for the certificate and AS degree programs.
- 4. Work with Marketing and faculty to brainstorm ideas to advertise courses.
- 5. Best practices for classroom instruction.
- 6. Include more service-learning in courses.
- 7. Study possibility to add more A and B terms courses.
- 8. Proposal for Planning Council: Retention Specialists
- 9. Assessment data:
 - a. Assessment results must reflect the level of achievement. No results should be given as class average.



2007 - Human Serv.- Addictions Spec 0813 - Addictions Studies Specialist





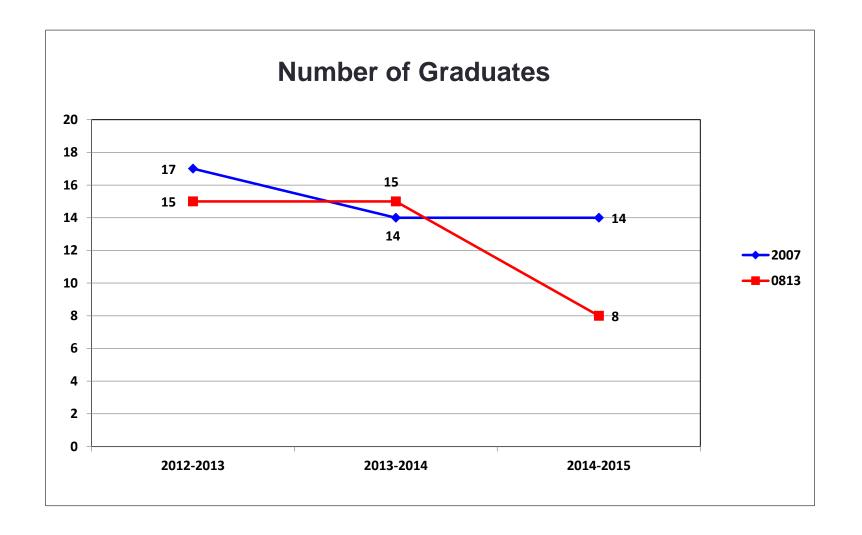


Excludes individuals whose gender is not reported.

2007 - Human Serv.- Addictions Spec.

Enrollment by Race/Ethnicity

		2012	- 2013	2013	- 2014	2014	- 2015	DCC
		#	%	#	%	#	%	DSC
0813 - ADDICTIONS	Black or African American	1	50%	2	18%	1	11%	14%
	Hispanic					2	22%	15%
STUDIES SPEC.	White	1	50%	9	82%	6	67%	67%
	Amer. Indian / Alaska Native			1	1%			0.4%
2007 - HUMAN	Asian	1	1%	2	1%	2	2%	2%
	Black or African American	41	28%	28	21%	22	21%	14%
SRVS-ADDICT. SPEC.	Hispanic	13	9%	14	10%	10	9%	15%
O1 E0.	Two or More Races	1	1%			1	1%	1%
	White	92	62%	89	65%	70	65%	67%
	Amer. Indian / Alaska Native	40	1%	47	1%	39	1%	0.4%
	Asian	192	3%	160	2%	189	3%	2%
Dal and and 0	Black or African American	892	12%	950	13%	1027	14%	14%
Behavioral & Social Science	Hispanic	875	12%	967	13%	1055	14%	15%
Social Science	Native Hawaii. / Pac. Islander	14	0.2%	8	0.1%	19	0.3%	0.2%
	Two or More Races	102	1%	139	2%	148	2%	1%
	White	5,424	72%	5,042	69%	4,879	66%	67%



Graduation Rates

Major	Fall Cohort Year	# in Cohort	Graduated within 150% Time	150% Graduation Rate	Graduated within 200% Time	Graduation
0813- Addictions Studies	2012	0				
Specialization	2013	4	0	0.0%	0	0.0%
	2014	4	1	25.0%	1	25.0%
2007- Human Services	2010	75	9	12.0%	12	16.0%
2007- Human Services	2011	66	10	15.2%	12	18.2%
	2012	44	8	18.2%	8	18.2%

Retention Rates

Program and Cohort Year		Registered	Exclusions	Adjusted	Retained by DSC		Retained by Program		Total Retained
		rtogiotorou		Cohort	N	%	N	%	%
STUDIES SPEC.	2011	4		4	2	50.00%			50.0%
	2013	5		5	1	20.00%	1	20.00%	40.0%
2007 HUMAN SRVS- ADDICT. SPEC.	2011	121	8	113	18	15.93%	51	45.13%	61.1%
	2012	106	13	94	8	8.51%	53	57.45%	66.0%
	2013	122	19	104	18	17.31%	45	44.23%	61.5%

Less than College average (FT- 60.48%, PT- 52.08%)

Registered - Includes all students enrolled in the fall term of the specified year, with the specified program as their primary major.

Exclusions - Includes students who are deceased or graduated fall of the specified year or the following spring or summer.

Retained by DSC - Students who were still registered at DSC the following fall but with a different primary major.

Retained by Program - Students who were registered the following fall with the same primary major.

Average Class Size by Course (1 of 3)

Major and Associates	d Courses	2012	2-2013	2013	-2014	2014-	-2015
Major and Associate	a Courses	Sections	Avg. Size	Sections	Avg. Size	Sections	Avg. Size
	HUS1001			1	33	3	23
	HUS1332	1	28	1	9	1	13
	HUS1400			1	24	2	25
	HUS1421			1	20	2	8
	HUS1423			1	23	2	13
	HUS1424			2	17	2	14
	HUS1450					1	20
2007 - Human Serv	HUS2308					1	15
Addictions Spec.	HUS2424			2	24		
	HUS2425					1	18
	HUS2441			2	18	1	19
	HUS2500			2	22	3	14
	HUS2520			2	12	1	22
	HUS2933			2	15	1	15
	PSB2442			2	13	2	13
	Total	1	28	19	18	23	16

Years are reporting years, SU-SP.

Blank cells or missing years indicate no enrollment.

Average Class Size by Course (2 of 3)

Dont and Associa	oted Courses	2012-	-2013	2013	-2014	2014	-2015
Dept. and Associa	ated Courses	Sections	Avg. Size	Sections	Avg. Size	Sections	Avg. Size
	AMH2010	21	24	24	22	19	26
	AMH2020	29	27	28	27	28	27
	AMH2057	1	30	2	19	2	12
	AMH2058	3	11	1	24	2	30
	AMH2059	1	27	1	37	2	19
	AMH2091	6	24	5	25	5	27
	CLP2140	9	44	9	40	7	33
	CPO2001	8	23	10	17	12	23
	DEP2001	1	38	1	57	1	54
Behavioral & Social	DEP2004	40	34	38	34	38	34
Sciences	DEP2402	1	39	1	36	1	23
	DEP2481	2	34	2	23	1	19
	EUH2000	3	31	3	15	2	20
	EUH2001	2	23	2	9		
	EUH2905	1	8				
	EXP2420	2	36	2	34	2	29
	GEO2000	23	36	24	38	25	37
	GEO2420	6	38	7	34	8	32
	IDS2191	1	14				
	Total	368	32	360	31	340	33

Years are reporting years, SU-SP.

Blank cells or missing years indicate no enrollment.

Average Class Size by Course (3 of 3)

Dont and Associa	ted Courses	2012-	-2013	2013	-2014	2014-2015		
Dept. and Associa	ted Courses	Sections	Avg. Size	Sections	Avg. Size	Sections	Avg. Size	
	INP1390	3	34	3	27	3	27	
	INR2002	9	34	10	33	8	30	
	PHI2001	7	31	11	31	9	32	
	PHI2100	1	13	1	13	1	19	
	PHI2600	4	30	4	28	5	36	
	POS2001	1	28	3	31	3	34	
	POS2041	30	33	26	29	26	31	
	POS2112	6	32	8	32	8	28	
	PPE2001	6	29	5	27	5	28	
	PSY1012	90	36	83	38	78	43	
	PSY2932	1	12					
Behavioral & Social	PSY2933	1	18	1	29	1	25	
Sciences	PSY2934	4	40	4	20	2	18	
	PSY2935	1	16	1	10			
	PSY2936	1	34	1	23	1	14	
	REL2300	13	27	7	24	6	26	
	SOP2002	4	24	5	21	4	22	
	SOP2772	2	56	2	43	2	29	
	SYG2000	18	30	21	30	18	33	
	SYG2010	1	33	1	29	1	38	
	SYG2430	2	33	1	16	1	15	
	WOH2012	3	18	2	26	2	27	
	WOH2022					1	29	
	Total	368	32	360	31	340	33	

Years are reporting years, SU-SP.

Blank cells or missing years indicate no enrollment.

Average Class Size – Multiple Methods Only (1 of 2)

Major or Dept., Asso	ciated Course	es and Instructional	2012-2	2013	2013	-2014	2014-2015	
	Method		Sections	Avg. Size	Sections	Avg. Size	Sections	Avg. Siz
		Lecture			1	26		
	HUS2500	Online			1	18	3	14
2007 - Human Serv		Total			2	22	3	14
Addictions Spec.		Lecture			2	13	1	12
	PSB2442	Online					1	14
		Total			2	13	2	13
		Lecture	13	24	15	19	9	27
	AMH2010	Online	8	24	9	25	10	25
		Total	21	24	24	22	19	26
		Lecture	19	24	16	23	16	24
	AMH2020	Online	10	32	12	33	12	31
		Total	29	27	28	27	28	27
		Lecture	3	11				
	AMH2058	Online			1	24	2	30
		Total	3	11	1	24	2	30
		Lecture	3	12	2	14	2	22
	AMH2091	Online	3	36	3	32	3	31
		Total	6	24	5	25	5	27
	CLP2140	Lecture	7	43	6	35	4	31
Behavioral & Social		Online	2	47	3	49	3	37
Sciences		Total	9	44	9	40	7	33
		Hybrid			3	17	3	20
		Lecture	5	21	3	21	4	27
	CPO2001	Online	3	27	4	14	5	21
		Total	8	23	10	17	12	23
		Lecture	30	34	27	29	23	32
	DEP2004	Online	10	34	11	46	15	36
		Total	40	34	38	34	38	34
		Lecture	13	33	12	33	12	32
	GEO2000	Online	10	39	12	44	13	41
		Total	23	36	24	38	25	37
		Lecture	2	28	2	30	2	24
	GEO2420	Online	- 4	43	5	36	6	35
		Total	6	38	7	34	8	32

Average Class Size – Multiple Methods Only (2 of 2)

Dont Associated (Sources and In	etructional Mathad	2012-	-2013	2013-	2014	2014-2015		
Dept., Associated C	Jourses and in	Structional Wethod	Sections	Avg. Size	Sections	Avg. Size	Sections	Avg. Size	
		Lecture	5	30	6	33	5	25	
	INR2002	Online	4	39	4	32	3	39	
		Total	9	34	10	33	8	30	
		Lecture	7	31	7	29	4	27	
	PHI2001	Online			4	35	5	37	
		Total	7	31	11	31	9	32	
		Lecture	4	30	4	28	3	31	
	PHI2600	Online					2	44	
		Total	4	30	4	28	5	36	
	POS2041	Lecture	19	33	16	29	17	29	
		Online	11	33	10	29	9	34	
		Total	30	33	26	29	26	31	
		Lecture	2	39	2	39	2	25	
	POS2112	Online	4	29	6	30	6	29	
		Total	6	32	8	32	8	28	
		Lecture	6	29	5	27	3	21	
Behavioral & Social	PPE2001	Online					2	37	
Sciences		Total	6	29	5	27	5	28	
		Lecture	71	35	64	36	59	40	
	PSY1012	Online	19	37	19	47	19	53	
		Total	90	36	83	38	78	43	
		Lecture	1	18	1	29			
	PSY2933	Online					1	25	
		Total	1	18	1	29	1	25	
		Hybrid	3	16	3	17	3	21	
	REL2300	Lecture	8	28	4	28	3	31	
	KEL2300	Online	2	37					
		Total	13	27	7	24	6	26	
		Lecture	4	24	4	21	4	22	
	SOP2002	Online			1	22			
		Total	4	24	5	21	4	22	
		Lecture	13	25	12	23	9	25	
	SYG2000	Online	5	43	9	39	9	42	
		Total	18	30	21	30	18	33	

Average Class Size Totals

Major or Dept. a	nd Instructional	2012	2012-2013		-2014	2014-2015	
Method		Sections	Avg. Size	Sections	Avg. Size	Sections	Avg. Size
2007- Human	Lecture	1	28	18	18	19	17
Serv Addictions	Online			1	18	4	14
Spec.	Total	1	28	19	18	23	16
	Hybrid	4	14	6	17	6	21
Behavioral &	Lecture	253	31	223	29	193	31
Social Sciences	Online	111	34	131	35	141	36
	Total	368	32	360	31	340	33
Total		369	32	379	31	363	32

College Total

Instructional Method	2012-2013	2013-2014	2014-2015
instructional Method	Avg. Size	Avg. Size	Avg. Size
Hybrid	22	22	22
Lecture	23	23	22
Online	27	28	29
Private/Performance	2	2	2
College Total	24	24	24

Course Success Rate (1 of 3)

Main and Assa		201	2-2013	201:	3-2014	2014-2015		
Major and Ass	ociated Courses	Attempted	% Successful	Attempted	% Successful	Attempted	% Successful	
	HUS1001			33	91%	70	80%	
	HUS1332	28	96%	10	100%	14	100%	
	HUS1400			24	96%	51	94%	
	HUS1421			21	100%	16	88%	
	HUS1423			26	96%	26	96%	
	HUS1424			34	97%	28	100%	
	HUS1450			4	100%	20	100%	
	HUS1850			15	87%	15	100%	
	HUS2308			1	100%	20	100%	
2007- Human Serv Addictions Spec.	HUS2424			47	94%			
Addictions opec.	HUS2425					18	83%	
	HUS2441			36	94%	21	95%	
	HUS2500			44	84%	41	66%	
	HUS2520			24	96%	22	95%	
	HUS2851			22	91%	16	100%	
	HUS2852			20	95%	13	92%	
	HUS2933			29	100%	15	87%	
	PSB2442			26	92%	30	83%	
	Major Total	28	96%	416	94%	436	89%	

Course Success Rate (2 of 3)

Dept. and	Associated	2012	2-2013	2013	3-2014	201	4-2015
Cou	ırses	Attempted	% Successful	Attempted	% Successful	Attempted	% Successfu
	AMH2010	499	67%	519	69%	496	68%
	AMH2020	779	73%	759	71%	760	75%
	AMH2042			1	100%		
	AMH2057	30	30%	37	57%	24	58%
	AMH2058	32	72%	24	67%	60	77%
	AMH2059	27	59%	37	84%	38	82%
	AMH2091	145	65%	123	63%	137	53%
	CLP2140	392	85%	359	74%	236	76%
	CPO2001	187	73%	172	65%	272	72%
	DEP2001	38	89%	57	65%	54	80%
Sehavioral &	DEP2004	1351	85%	1285	83%	1286	81%
ocial	DEP2402	39	77%	36	72%	23	78%
ciences	DEP2481	67	90%	46	85%	20	90%
	EUH2000	99	61%	46	63%	40	65%
	EUH2001	46	54%	18	78%		
	EUH2905	8	88%	1	100%	1	100%
	EXP2420	71	83%	68	87%	58	81%
	GEO2000	818	83%	913	85%	918	80%
	GEO2420	228	84%	240	82%	254	77%
	IDS2191	14	100%				
	INP1390	103	81%	80	76%	82	80%
	INR2002	308	83%	326	85%	242	85%
	Total	11711	78%	11283	76%	11237	76%

Course Success Rate (3 of 3)

Dont and Asses	inted Courses	2012	2-2013	2013	3-2014	2014-2015		
Dept. and Assoc	clated Courses	Attempted	% Successful	Attempted	% Successful	Attempted	% Successfu	
	PHI2001	217	90%	340	81%	292	78%	
	PHI2100	13	85%	13	54%	19	89%	
	PHI2600	118	89%	112	88%	180	82%	
	POS2001	28	39%	93	51%	101	59%	
	POS2041	987	81%	758	78%	797	76%	
	POS2112	191	76%	257	77%	226	67%	
	PPE2001	178	82%	144	91%	143	82%	
	PSY1012	3201	76%	3184	73%	3359	74%	
	PSY2931			2	50%	2	100%	
	PSY2932	12	75%					
	PSY2933	24	83%	35	97%	25	72%	
Sehavioral &	PSY2934	159	91%	81	90%	36	89%	
ocial Sciences	PSY2935	16	100%	10	90%			
	PSY2936	34	71%	23	74%	14	93%	
	PSY2937	2	100%					
	REL2300	346	76%	165	77%	154	81%	
	SOP2002	96	89%	105	84%	89	98%	
	SOP2772	111	74%	85	74%	58	83%	
	SYG2000	545	69%	632	66%	603	72%	
	SYG2010	33	61%	29	52%	38	71%	
	SYG2430	66	76%	16	88%	16	69%	
	WOH2012	53	64%	52	63%	54	54%	
	WOH2022					30	53%	
	Total	11711	78%	11283	76%	11237	76%	

Course Success Rate by Campus – Multiple Campuses Only (1 of 4)

Major Associat	ad Carrage	and Camana	2012	2-2013	2013	3-2014	201	4-2015
Major, Associa	ied Courses	and Campus	Attempted	% Successful	Attempted	% Successful	Attempted	% Successful
		Daytona			33	91%	16	69%
	HUS1001	Flagler/Palm Cst					54	83%
		Total			33	91%	70	80%
	HUS1332	Daytona	28	96%	10	100%	13	100%
		Flagler/Palm Cst					1	100%
2007- Human Serv		Total	28	96%	10	100%	14	100%
Addictions Spec.		Daytona			24	96%	19	100%
	HUS1400	Flagler/Palm Cst					32	91%
		Total			24	96%	51	94%
		Daytona			36	94%	2	100%
	HUS2441	Flagler/Palm Cst					19	95%
		Total			36	94%	21	95%

Course Success Rate by Campus – Multiple Campuses Only (2 of 4)

			<u> </u>	<u> </u>		<u> </u>		
Dent Asso	ociated Cours	ses and Campus		-2013		3-2014		4-2015
Бері., дозе	Jelateu Gours	ses and Campus	Attempted	% Successful	Attempted	% Successful	Attempted	% Successfu
		Daytona	117	61%	117	51%	85	59%
		Deland	58	79%	59	90%	93	82%
	AMH2010	Deltona	18	67%	14	79%	ļ	ļ
	AWITIZOTO	Flagler/Palm Cst	79	78%	73	74%	64	63%
		New Smyrna Beach	36	78%	28	82%		
		Total	308	71%	291	69%	242	69%
		Daytona	152	63%	83	67%	110	64%
		Deland	128	88%	125	88%	116	84%
	AMH2020	Deltona	56	66%	42	50%	52	62%
	AIVITZUZU	Flagler/Palm Cst	110	79%	95	81%	105	75%
		New Smyrna Beach	16	50%	19	79%	I	
		Total	462	74%	364	77%	383	73%
		Daytona	10	60%				
	******	Deland	9	78%			1	
	AMH2058	Flagler/Palm Cst	13	77%			1	
		Total	32	72%				
		Deland	27	59%	37	84%	28	79%
	AMH2059	Flagler/Palm Cst					10	90%
		Total	27	59%	37	84%	38	82%
ehavioral & Social	AMH2091	Daytona	25	80%	27	59%	44	55%
ciences		Flagler/Palm Cst	11	73%			1	
		Total	36	78%	27	59%	44	55%
		Daytona	94	93%	87	91%	69	93%
		Deland	109	90%	61	75%	1	
	CLP2140	Flagler/Palm Cst	81	90%	65	82%	55	89%
		New Smyrna Beach	15	67%			·	
		Total	299	90%	213	84%	124	91%
		Daytona	46	80%	98	60%	117	71%
		Deland	48	96%	17	82%	52	100%
	CPO2001	Flagler/Palm Cst	11	100%			 	
		Total	105	90%	115	63%	169	80%
		Daytona	565	88%	387	89%	361	86%
		Deland	298	89%	218	85%	171	84%
		Deltona			35	69%	71	85%
	DEP2004	Flagler/Palm Cst	105	95%	<u>33</u> 123	93%	125	98%
		New Smyrna Beach	39	72%	21	90%	21	62%
		Total	1007	88%	784	88%	749	87%
		Daytona	67	90%	46	85%	19	89%
	DEP2481	Flagler/Palm Cst		30 /0		03 /6	1 1	100%
	DEF 240 I	Total	67	90%	46	85%	20	90%
		lotal	0/	90%	40	03%	20	90%

Course Success Rate by Campus – Multiple Campuses Only (3 of 4)

Dont As	assisted Cau	urana and Campus	2012	2-2013	201	3-2014	201	4-2015
Dept., As	Dept., Associated Courses and Campus Deland		Attempted	% Successful	Attempted	% Successful	Attempted	% Successfu
		Deland	8	88%				
	EUH2905	Flagler/Palm Cst			1	100%	1	100%
		Total	8	88%	1	100%	1	100%
		Daytona	262	89%	260	91%	269	86%
		Deland	155	79%	130	92%	110	92%
	GEO2000	Deltona	14	93%				
		New Smyrna Beach					9	67%
		Total	431	86%	390	92%	388	87%
		Daytona	77	90%	79	89%	78	79%
	INIDOGGG	Deland	57	93%	79	92%	20	95%
	INR2002	Flagler/Palm Cst	18	89%	39	90%	27	93%
		Total	152	91%	197	90%	125	85%
	PHI2001	Daytona	100	91%	86	85%	77	95%
		Deland	75	92%	59	92%		
		Flagler/Palm Cst	42	86%	55	85%	31	90%
		Total	217	90%	200	87%	108	94%
Behavioral & Social	PHI2600	Daytona	80	91%	80	84%	42	93%
ciences		Flagler/Palm Cst	38	84%	32	100%	51	90%
		Total	118	89%	112	88%	93	91%
		Daytona	280	81%	241	76%	225	67%
		Deland	216	95%	71	89%	102	94%
		Deltona			21	86%	22	77%
	POS2041	Flagler/Palm Cst	132	71%	119	89%	128	86%
		New Smyrna Beach			19	84%	16	75%
		Total	628	84%	471	82%	493	78%
		Daytona	77	64%	77	78%	33	67%
	POS2112	Flagler/Palm Cst			·		17	65%
		Total	77	64%	77	78%	50	66%
		Daytona	42	90%	38	82%	19	100%
		Deland	60	80%	45	96%	1	100%
	PPE2001	Flagler/Palm Cst	61	80%	61	93%	49	82%
		New Smyrna Beach	15	73%			<u>-</u>	
		Total	178	82%	144	91%	69	87%

Course Success Rate by Campus – Multiple Campuses Only (4 of 4)

Dont Asses	sisted Courses	and Compus	2012	-2013	201	3-2014	2014-2015	
Dept., Assoc	Dept., Associated Courses and Campus Daytona		Attempted	% Successful	Attempted	% Successful	Attempted	% Successful
		Daytona	1135	79%	1168	77%	1194	79%
		Deland	593	75%	435	73%	470	76%
	PSY1012	Deltona	218	85%	219	74%	177	65%
	P311012	Flagler/Palm Cst	361	87%	345	83%	427	83%
		New Smyrna Beach	198	68%	131	69%	87	72%
		Total	2505	79%	2298	77%	2355	78%
		Daytona	2	100%	4	100%		
	PSY2933	Flagler/Palm Cst	22	82%	31	97%		
		Total	24	83%	35	97%		
	PSY2934	Deland	86	95%	39	87%		
		Flagler/Palm Cst	73	85%	42	93%	36	89%
		Total	159	91%	81	90%	36	89%
	REL2300	Daytona	147	74%	114	73%	111	82%
Behavioral & Social		Deland	90	89%	27	96%		
Sciences		Deltona	22	91%			20	85%
		New Smyrna Beach	13	100%	24	75%	23	74%
		Total	272	82%	165	77%	154	81%
		Daytona	56	88%	48	92%	57	96%
	SOP2002	Deland	18	83%	14	93%	15	100%
	30P2002	Flagler/Palm Cst	22	95%	21	81%	17	100%
		Total	96	89%	83	89%	89	98%
		Daytona	229	70%	228	73%	205	78%
	SYG2000	Deland	87	80%	53	91%	24	88%
	3162000	New Smyrna Beach	13	92%				
		Total	329	74%	281	77%	229	79%
		Daytona	40	65%	52	63%	54	54%
	WOH2012	Flagler/Palm Cst	13	62%				
		Total	53	64%	52	63%	54	54%

Course Success Rate by Campus Totals

Major or Dona	t and Commun	2012	2-2013	2013	-2014	2014-2015	
Major or Dept. and Campus		Attempted	% Successful	Attempted	% Successful	Attempted	% Successful
	Daytona	28	96%	398	95%	275	94%
2007- Human Serv Addictions Spec.	Flagler/Palm Cst					106	88%
	Total	28	96%	398	95%	381	92%
	Daytona	3810	80%	3488	78%	3308	79%
	Deland	2199	84%	1529	84%	1249	84%
Behavioral & Social	Deltona	328	82%	331	72%	342	70%
Sciences	Flagler/Palm Cst	1208	84%	1113	86%	1144	84%
	New Smyrna Beach	347	71%	242	75%	156	71%
	Total		82%	6703	81%	6199	80%
Total		7920	82%	7101	81%	6580	81%

Course Success Rate By Instructional Method – Multiple Methods Only (1 of 4)

Major, Associate	ed Courses a	and Instructional	2012	2-2013	2013	3-2014	2014-2015	
Method		Attempted	% Successful	Attempted	% Successful	Attempted	% Successful	
		DIS			1	100%	1	100%
	HUS1332	Lecture	28	96%	9	100%	13	100%
		Total	28	96%	10	100%	14	100%
		DIS					1	100%
	HUS1400	Lecture			24	96%	50	94%
		Total			24	96%	51	94%
		DIS			1	100%		
	HUS1421	Lecture			20	100%	16	88%
		Total			21	100%	16	88%
		DIS			3	100%		
	HUS1423	Lecture			23	96%	26	96%
		Total			26	96%	26	96%
	HUS1424	DIS					1	100%
		Lecture			34	97%	27	100%
2007- Human		Total			34	97%	28	100%
Serv Addictions	HUS1450	DIS			4	100%		
Spec.		Lecture					20	100%
		Total			4	100%	20	100%
		DIS			1	100%	5	100%
	HUS2308	Lecture					15	100%
		Total			1	100%	20	100%
		DIS					2	100%
	HUS2441	Lecture			36	94%	19	95%
		Total			36	94%	21	95%
		Lecture			26	100%		
	HUS2500	Online			18	61%	41	66%
		Total			44	84%	41	66%
		DIS					4	100%
	PSB2442	Lecture			26	92%	12	92%
	F3D2442	Online					14	71%
		Total			26	92%	30	83%

Course Success Rate By Instructional Method – Multiple Methods Only (2 of 4)

Dont Associated C	ourese and In	structional Method	2012	2-2013	201	3-2014	2014-2015	
Dept., Associated C	ourses and in	istructional wethou	Attempted	% Successful	Attempted	% Successful	Attempted	% Successfu
		Lecture	308	71%	291	69%	242	69%
	AMH2010	Online	191	60%	228	68%	254	67%
		Total	499	67%	519	69%	496	68%
		Lecture	462	74%	364	77%	383	73%
	AMH2020	Online	317	73%	395	66%	377	76%
		Total	779	73%	759	71%	760	75%
		Lecture	32	72%				
	AMH2058	Online			24	67%	60	77%
		Total	32	72%	24	67%	60	77%
		Lecture	36	78%	27	59%	44	55%
	AMH2091	Online	109	61%	96	65%	93	53%
		Total	145	65%	123	63%	137	53%
	CLP2140	DIS			2	100%	2	100%
		Lecture	299	90%	211	83%	122	91%
		Online	93	71%	146	60%	112	60%
		Total	392	85%	359	74%	236	76%
		Hybrid			52	58%	61	79%
ehavioral & Social	CPO2001	Lecture	105	90%	63	68%	108	81%
ciences		Online	82	51%	57	67%	103	60%
		Total	187	73%	172	65%	272	72%
		DIS	1	100%	6	100%	4	100%
	DED2004	Lecture	1006	88%	778	88%	745	87%
	DEP2004	Online	344	77%	501	76%	537	74%
		Total	1351	85%	1285	83%	1286	81%
		DIS					1	100%
	DEP2481	Lecture	67	90%	46	85%	19	89%
		Total	67	90%	46	85%	20	90%
		DIS	7	100%				
	EUH2000	Online	92	58%	46	63%	40	65%
		Total	99	61%	46	63%	40	65%
		DIS			1	100%	1	100%
	EUH2905	Hybrid	8	88%				
		Total	8	88%	1	100%	1	100%
		Lecture	431	86%	390	92%	388	87%
	GEO2000	Online	387	80%	523	80%	530	75%
		Total	818	83%	913	85%	918	80%

Course Success Rate By Instructional Method – Multiple Methods Only (3 of 4)

Dept., Associate	d Courses a	nd Instructional	201	2-2013	201	3-2014	2014-2015	
	Method		Attempted	% Successful	Attempted	% Successful	Attempted	% Successful
		Lecture	56	86%	60	95%	47	98%
	GEO2420	Online	172	83%	180	77%	207	72%
		Total	228	84%	240	82%	254	77%
	INR2002	Lecture	152	91%	197	90%	125	85%
		Online	156	76%	129	78%	117	85%
		Total	308	83%	326	85%	242	85%
		Lecture	217	90%	200	87%	108	94%
	PHI2001	Online			140	71%	184	69%
		Total	217	90%	340	81%	292	78%
	PHI2600	Lecture	118	89%	112	88%	93	91%
		Online					87	71%
		Total	118	89%	112	88%	180	82%
Behavioral & Social	POS2041	Lecture	628	84%	471	82%	493	78%
Sciences		Online	359	75%	287	72%	304	73%
		Total	987	81%	758	78%	797	76%
		Lecture	77	64%	77	78%	50	66%
	POS2112	Online	114	84%	180	77%	176	67%
		Total	191	76%	257	77%	226	67%
		DIS	4	100%	7	100%	5	100%
	PPE2001	Lecture	174	82%	137	91%	64	86%
	PPE2001	Online					74	77%
		Total	178	82%	144	91%	143	82%
		DIS					1	100%
	PSY1012	Lecture	2505	79%	2298	77%	2354	78%
	F311012	Online	696	66%	886	65%	1004	64%
		Total	3201	76%	3184	73%	3359	74%

Source: IR Program Assessment Data Indicates a 70% success rate or higher

Course Success Rate By Instructional Method – Multiple Methods Only (4 of 4)

Dept., Associated Courses and Instructional		2012	-2013	2013-2014		2014-2015		
N	/lethod		Attempted	% Successful	Attempted	% Successful	Attempted	% Successful
		DIS	6	83%	6	100%		
	PSY2933	Lecture	18	83%	29	97%		
	P312933	Online					25	72%
		Total	24	83%	35	97%	25	72%
		Hybrid	47	81%	52	62%	62	79%
	REL2300	Lecture	225	82%	113	84%	92	83%
	REL2300	Online	74	55%				
		Total	346	76%	165	77%	154	81%
	SOP2002	DIS					1	100%
		Lecture	96	89%	83	89%	88	98%
Behavioral & Social		Online			22	64%		
Sciences		Total	96	89%	105	84%	89	98%
		DIS					1	100%
	eve2000	Lecture	329	74%	281	77%	228	79%
	SYG2000	Online	216	62%	351	58%	374	68%
		Total	545	69%	632	66%	603	72%
		DIS					1	100%
	SYG2430	Online	66	76%	16	88%	15	67%
		Total	66	76%	16	88%	16	69%
		DIS					1	100%
	WOH2022	Online					29	52%
		Total					30	53%

Course Success Rate By Instructional Method Totals

Major or Dept., and Instructional		2012	-2013	201	3-2014	2014-2015		
Metho		Attempted	% Successful	Attempted	% Successful	Attempted	% Successful	
	DIS			10	100%	14	100%	
	Lecture	28	96%	331	96%	323	91%	
2007- Human Serv Addictions Spec.	OJT			57	91%	44	98%	
Addictions open.	Online			18	61%	55	67%	
	Total	28	96%	416	94%	436	89%	
	DIS	20	95%	25	96%	20	100%	
	Hybrid	55	82%	104	60%	123	79%	
Behavioral & Social Sciences	Lecture	7817	82%	6574	81%	6056	80%	
ociciiocs	Online	3819	71%	4580	69%	5038	70%	
	Total	11711	78%	11283	76%	11237	76%	
Total		11739	78%	11699	77%	11673	76%	
nsc	Hybrid		82% 77%		81% 77%		83%	

		83%		
DSC	Lecture	77%	77%	78%
	Online	76%	75%	76%

Source: IR Program Assessment Data Indicates a 70% success rate or higher

Course Success Rates- Multiple Sessions or Sub-sessions Only (1 of 7)

Maion	A:		b aaaalan	2012	2-2013	2013-2014		2014-2015	
wajor,	Associated Co	urses and S	up-session	Attempted	% Successful	Attempted	% Successful	Attempted	% Successfu
		FA	Full term			33	91%	38	82%
HUS1	HUS1001	SP	Full term					32	78%
			Total			33	91%	70	80%
		FA	Full term					13	100%
	HUS1332	SP	Full term	28	96%	9	100%	1	100%
	ПОЗ 1332	SU	Full term			1	100%		
			Total	28	96%	10	100%	14	100%
		FA	Full term					18	100%
	HUS1400	SP	Full term			24	96%	32	91%
		SU	Full term					1	100%
2007- Human			Total			24	96%	51	94%
Serv	HUS1421	FA	Full term			20	100%	8	75%
Addictions		SP	Full term			1	100%	8	100%
Spec.			Total			21	100%	16	88%
		FA	Full term			23	96%	15	93%
	HUS1423	SP	Full term			3	100%	11	100%
			Total			26	96%	26	96%
		FA	Full term			16	94%	17	100%
	HUS1424	SP	Full term			18	100%	11	100%
			Total			34	97%	28	100%
		FA	Full term			3	100%	2	100%
	HUS1850	SP	Full term			12	83%	6	100%
	11031630	SU	Full term					7	100%
			Total			15	87%	15	100%

Course Success Rates- Multiple Sessions or Sub-sessions Only (2 of 7)

Maion Aco	sociated Courses and Sub-session			2012	-2013	201	3-2014	2014-2015		
wajor, Ass				Attempted	% Successful	Attempted	% Successful	Attempted	% Successful	
		FA	Full term					4	100%	
		SP	Full term			1	100%	1	100%	
	HUS2308	SU	Full term		T			15	100%	
			Total			1	100%	20	100%	
н		FA	Full term			27	93%			
	HUS2424	SP	Full term			20	95%			
			Total			47	94%			
		FA	Full term			14	93%	19	95%	
	HUS2441	SP	Full term			22	95%			
	HU52441	SU	Full term		T			2	100%	
			Total			36	94%	21	95%	
		FA	Full term			18	61%	8	63%	
		SP	Full term		<u> </u>	26	100%	26	65%	
	HUS2500	SU	Full term					7	71%	
			Total			44	84%	41	66%	
		FA	Full term			8	88%			
007 - Human	HUS2520	SP	Full term			16	100%	22	95%	
erv Addictions			Total			24	96%	22	95%	
pec.		FA	Full term			19	95%	7	100%	
		SP	Full term		T	3	67%	4	100%	
	HUS2851	SU	Full term					5	100%	
			Total			22	91%	16	100%	
		FA	Full term			6	100%	3	100%	
		SP	Full term		T	14	93%	7	86%	
	HUS2852	SU	Full term					3	100%	
			Total			20	95%	13	92%	
		FA	A term			23	100%	15	87%	
	HUS2933	SP	A term		Ť	6	100%			
			Total			29	100%	15	87%	
		FA	Full term					12	92%	
			B term		İ	6	100%			
	2020115	SP	Full term		1	20	90%	4	100%	
	PSB2442		Session Total			26	92%	4	100%	
		SU	Full term		1			14	71%	
			Total			26	92%	30	83%	

Course Success Rates- Multiple Sessions or Sub-sessions Only (3 of 7)

Dont Asses	Dept., Associated Courses and Sub-session		201	2012-2013		2013-2014		2014-2015	
Dept., Associ			Attempted	% Successful	Attempted	% Successful	Attempted	% Successfu	
		FA	Full term	206	69%	206	67%	201	67%
			B term	18	67%	14	79%	21	57%
	A B # 1 1004 0	SP	Full term	188	62%	166	63%	176	65%
	AMH2010		Session Total	206	62%				
		SU	Full term	87	72%	133	77%	98	78%
			Total	499	67%	519	69%	201 21 176	68%
			B term	88	70%	63	75%	66	80%
		FA	Full term	245	77%	256	72%	239	70%
			Session Total	333	75%	319	73%	305	72%
			A term	17	71%				
	AMH2020	0.0	B term	40	65%	79	61%	45	76%
		SP	Full term	313	70%	261	72%		73%
			Session Total	370	70%	340	70%	347	73%
		SU	Full term	76	82%	100	70%		85%
			Total	779	73%	759	71%		75%
	AMH2057	FA	Full term			13	46%		64%
		SP	Full term	30	30%	24	63%	10	50%
			Total	30	30%	37	57%	24	58%
		FA	Full term	32	72%	24	67%	34	82%
ehavioral & Social	AMH2058	SP	Full term					26	69%
ciences			Total	32	72%	24	67%	60	77%
	AMH2059	FA	Full term					10	90%
		SP	Full term	27	59%	37	84%	28	79%
			Total	27	59%	37	84%	38	82%
	A BALL 12004	FA	Full term	44	57%	47	53%	54	52%
		SP	Full term	53	62%	40	68%	53	47%
	AMH2091	SU	Full term	48	75%	36	72%	30	67%
			Total	145	65%	123	63%	137	53%
		FA	Full term	188	87%	151	81%	97	84%
	01 004 40	SP	Full term	204	83%	165	74%	102	74%
	CLP2140	SU	Full term			43	49%		65%
			Total	392	85%	359	74%	236	76%
			B term			25	80%	24	75%
		FA	Full term	85	72%	37	59%	<u> </u>	73%
			Session Total	85	72%	62	68%		73%
	000004		B term						50%
	CPO2001	SP	Full term	81	80%	104	63%	149	74%
			Session Total	81	80%	104	63%		72%
		SU	Full term	21	48%	6	67%		80%
			Total	187	73%	172	65%		72%

Course Success Rates- Multiple Sessions or Sub-sessions Only (4 of 7)

Dont Acce	ciated Courses and Sub-session		201	2-2013	201	3-2014	2014-2015		
Dept., Asso	clated Cours	ses and a	Sub-session	Attempted	% Successful	Attempted	% Successful	Attempted	% Successfu
			A term	23	96%				
		- 4	B term		T	43	74%	99	74%
		FA	Full term	548	88%	445	83%	429	82%
			Session Total	571	88%	488	82%	528	80%
	DEB2004		A term					38	79%
	DEP2004	SP	B term	33	70%	130	73%	77	62%
		SP	Full term	507	80%	403	83%	414	81%
			Session Total	540	79%	533	81%	529	78%
		SU	Full term	240	92%	264	90%	229	90%
			Total	1351	85%	1285	83%	1286	81%
		FA	Full term	28	82%	26	85%	1	100%
	DEP2481	SP	Full term	39	95%	20	85%	19	89%
			Total	67	90%	46	85%	20	90%
		FA	Full term	31	61%	11	64%	19	58%
		SP	Full term	24	54%	23	57%	21	71%
	EUH2000	SU	Full term	44	64%	12	75%		
			Total	99	61%	46	63%	40	65%
		FA	Full term	27	52%	9	78%		
	EUH2001	SP	Full term	19	58%	9	78%		
			Total	46	54%	18	78%		
ehavioral & Social	EUH2905	FA	Full term					1	100%
cience		SP	Full term	8	88%	1	100%		
			Total	8	88%	1	100%	1	100%
	EXP2420	FA	Full term	33	85%	29	93%	29	83%
		SP	Full term	38	82%	39	82%	29	79%
			Total	71	83%	68	87%	58	81%
		FA	B term			54	61%	43	60%
			Full term	340	81%	372	88%	321	82%
			Session Total	340	81%	426	85%	364	79%
	050000		B term			33	58%	37	46%
	GEO2000	SP	Full term	344	81%	326	88%	359	81%
			Session Total	344	81%	359	85%	396	77%
		SU	Full term	134	93%	128	86%	158	91%
			Total	818	83%	913	85%	918	80%
		FA	Full term	69	86%	95	81%	80	79%
	0500400	SP	Full term	101	77%	97	84%	117	74%
	GEO2420	SU	Full term	58	93%	48	79%	57	81%
			Total	228	84%	240	82%	254	77%
		FA	Full term	36	78%	29	83%	24	83%
	INIDAGGG	SP	Full term	39	82%	34	68%	27	74%
	INP1390	SU	Full term	28	82%	17	82%	31	84%
			Total	103	81%	80	76%	82	80%

Course Success Rates- Multiple Sessions or Sub-sessions Only (5 of 7)

Dept., Associated Courses and Sub-session				2012-2013		2013-2014		2014-2015	
Dept., Asso	Dept., Associated Courses and Sub-session					Attempted	% Successful	Attempted	% Successfu
		FA	Full term	99	86%	145	82%	121	85%
	INIDOGGO	SP	Full term	133	85%	124	90%	91	86%
	INR2002	SU	Full term	76	76%	57	84%	30	83%
			Total	308	83%	326	85%	242	85%
		FA	Full term	128	88%	127	82%	92	79%
			B term			35	57%		
	D1 110004	SP	Full term	89	94%	128	83%	125	79%
	PHI2001		Session Total	89	94%	163	77%	125	79%
		SU	Full term			50	88%	75	75%
			Total	217	90%	340	81%	292	78%
		FA	Full term			13	54%		
	PHI2100	SP	Full term	13	85%			19	89%
			Total	13	85%	13	54%	19	89%
		FA	Full term	59	86%	51	90%	100	85%
	PHI2600	SP	Full term	59	92%	61	87%	80	78%
			Total		89%	112	88%	180	82%
		FA	Full term	-		40	55%	46	65%
		SP SU	Full term	28	39%	38	50%	36	53%
	POS2001		Full term			15	40%	19	58%
ehavioral & Social			Total	28	39%	93	51%	101	59%
ciences		FA	B term	55	67%	32	78%	33	73%
			Full term	413	79%	287	72%	342	74%
			Session Total	468	78%	319	73%	375	74%
	POS2041	SP SU	B term	37	62%	28	71%	60	70%
			Full term	355	83%	274	79%	259	79%
			Session Total	392	81%	302	78%	319	77%
			Full term	127	90%	137	91%	103	83%
			Total	987	81%	758	78%	797	76%
			B term		0170	43	93%	24	79%
		FA	Full term	70	66%	71	75%	83	59%
			Session Total	70	66%	114	82%	107	64%
			B term		0070	31	48%	25	76%
	POS2112	SP	Full term	81	79%	66	83%	40	58%
			Session Total	81	79%	97	72%	65	65%
		SU	Full term	40	88%	46	78%	54	76%
		33	Total	191	76%	257	77%	226	67%
		FA	Full term	98	83%	84	90%	70	83%
		SP	Full term	80	81%	57	91%	70	80%
	PPE2001	SU	Full term	00	01/0	3	100%	3	100%
		30	Total	178	82%	144	91%	143	82%

Course Success Rates- Multiple Sessions or Sub-sessions Only (6 of 7)

Dept., Associated Courses and Sub-session			2012-2013		201	3-2014	2014-2015		
Dept., Associ	Dept., Associated Courses and Sub-session				% Successful	Attempted	% Successful	Attempted	% Successfu
			A term	77	97%				
		FA	B term	171	78%	232	73%	182	63%
			Full term	1218	77%	1289	73%	1444	77%
			Session Total	1466	78%	1521	73%	1626	75%
	D0V4040		A term	24	92%	34	76%	18	89%
	PSY1012		B term	118	63%	82	43%	109	55%
		SP	Full term	1157	71%	1145	73%	1213	73%
			Session Total	1299	71%	1261	71%	1340	71%
		SU	Full term	436	83%	402	81%	393	77%
			Total	3201	76%	3184	73%	3359	74%
		FA	Full term			1	0%	2	100%
	PSY2931	SP	Full term			1	100%		
			Total			2	50%	2	100%
	PSY2933	FA	Full term	1	100%	3	100%		
		SP	Full term	22	82%	32	97%	25	72%
		SU	Full term	1	100%				
ehavioral & Social			Total	24	83%	35	97%	25	72%
cience	PSY2934	FA	Full term	65	94%	45	84%	15	93%
		SP	Full term	94	88%	36	97%	21	86%
			Total	159	91%	81	90%	36	89%
	PSY2937	FA	Full term	1	100%				
		SP	Full term	1	100%				
			Total	2	100%				
		FA	Full term	143	74%	46	83%	23	74%
		SP	Full term	175	75%	92	68%	131	82%
	REL2300	SU	Full term	28	93%	27	96%		5275
			Total	346	76%	165	77%	154	81%
		FA	Full term	68	85%	77	81%	42	95%
		SP	Full term	28	96%	28	93%	46	100%
	SOP2002	SU	Full term		3373		33,3	1	100%
			Total	96	89%	105	84%	89	98%
		FA	Full term	49	76%	44	73%	26	81%
	SOP2772	SP	Full term	62	73%	41	76%	32	84%
	33. 2.72	0.	Total	111	74%	85	74%	58	83%

Course Success Rates- Multiple Sessions or Sub-sessions Only (7 of 7)

Dept., Associated Courses and Sub-session				2012-2013		201	3-2014	2014-2015	
Dept., Associa	Dept., Associated Courses and Gub-session				% Successful	Attempted	% Successful	Attempted	% Successful
			B term			33	52%	37	70%
		FA	Full term	216	69%	234	66%	199	72%
			Session Total	216	69%	267	64%	236	72%
	SYG2000		B term			32	66%	63	70%
	S1G2000	SP	Full term	227	70%	221	68%	197	71%
			Session Total	227	70%	253	68%	260	71%
		SU	Full term	102	68%	112	67%	107	76%
			Total	545	69%	632	66%	603	72%
Behavioral & Social		FA	Full term	38	68%	16	88%	15	67%
Science	SYG2430	SP	Full term					1	100%
	S1G2430	SU	Full term	28	86%				
			Total	66	76%	16	88%	16	69%
		FA	Full term	34	68%	26	65%	31	61%
	WOH2012	SP	Full term	19	58%	26	62%	23	43%
			Total	53	64%	52	63%	54	54%
		FA	Full term					1	100%
	WOH2022	SP	Full term					29	52%
			Total					30	53%

Course Success Rates- Multiple Sessions or Sub-sessions Totals

Maiara	Major or Dept. and Sub-session			12-2013	201	3-2014	2014-2015		
wajor o				% Successful	Attempted	% Successful	Attempted	% Successful	
		A term			23	100%	15	87%	
	FA	Full term			187	91%	164	91%	
		Session Total			210	92%	179	91%	
2007- Human		A term			6	100%			
Spec.	SP	B term			6	100%			
	3P	Full term	28	96%	193	95%	203	88%	
		Session Total	28	96%	205	96%	203	88%	
	SU	Full term			1	100%	54	89%	
		Total	28	96%	416	94%	436	89%	
		A term	100	97%					
		B term	314	74%	525	73%	508	69%	
	FA	Full term	4693	79%	4396	76%	4301	76%	
		Session Total	5107	79%	4921	76%	4809	76%	
Behavioral &		A term	41	83%	34	76%	56	82%	
Social Sciences	SP	B term	246	64%	464	61%	453	63%	
	3P	Full term	4743	76%	4228	76%	4376	75%	
		Session Total	5030	75%	4726	75%	4885	74%	
	SU	Full term	1574	83%	1636	81%	1543	81%	
		Total	11711	78%	11283	76%	11237	76%	
Total	Total			78%	11699	77%	11673	76%	

Placement Rates										
		2010/11		2011/12		2012/13		Average		
Program Title	Major(s)	DSC%	FCS%	DSC%	FCS%	DSC%	FCS%	Annual Salary		
Addictions Studies Specialization	0813	0%	56%	92%	86%	85%	73%	\$**,***		
Human Services (Addictions Specialization)	2007	100%	88%	100%	94%	100%	96%	\$**,***		

Notes:

Graduates in cohort year are tracked in the following year and reported 1 year later.

All continuing education outcomes are based on enrollment data for the fall semester and preliminary winter/spring semester.

All employment outcomes are based on the October - December quarterly data each year.

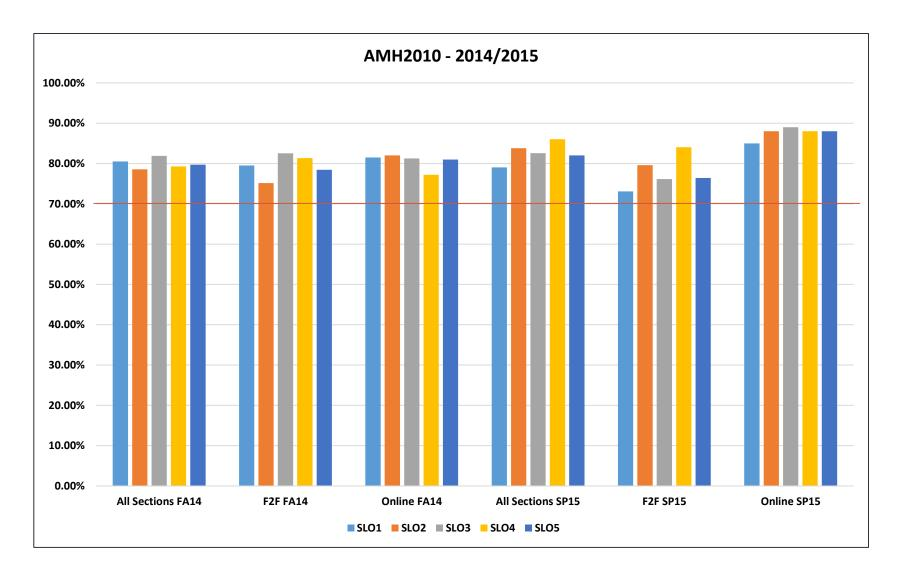
Individuals are only counted in one educational sector.

Full quarter earnings displayed only when 10 or more graduates are employed full time/full quarter.

AMH2010 - Course Learning Outcomes 2014/2015

- SLO 1: Demonstrate a general knowledge and understanding of the evolution of the American political system since 1865. (1, 3)
- SLO 2: Demonstrate a general knowledge and understanding of the evolution of the United States as a World Power through the 20th century. (1, 3)
- SLO 3: Demonstrate a general knowledge and understanding of the transformative growth of the American economic system. (1, 3)
- SLO 4: Demonstrate a general knowledge and understanding of the evolution of American society from 1865 to the present. (1, 3)
- SLO 5: Demonstrate a general knowledge and understanding of American society since 1865. (1, 3)

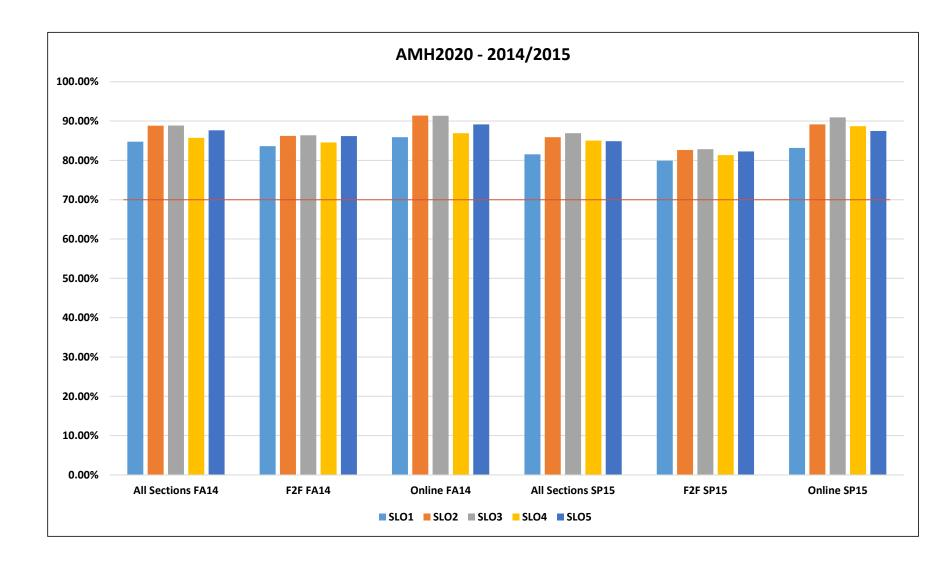
AMH2010 - Course Assessment Results 2014/2015



AMH2020 - Course Learning Outcomes 2014/2015

- SLO 1: Demonstrate a general knowledge and understanding of the evolution of the American political system since 1865. (1,3)
- SLO 2: Demonstrate a general knowledge and understanding of the evolution of the United States as a World Power through the 20th century. (1,3)
- SLO 3: Demonstrate a general knowledge and understanding of the transformative growth of the American economic system. (1,3)
- SLO 4: Demonstrate a general knowledge and understanding of the evolution of American society from 1865 to the present. (1,3)
- SLO 5: Demonstrate a general knowledge and understanding of American society since 1865. (1,3)

AMH2020 - Course Assessment Results 2014/2015



AMH2057 - Course Learning Outcomes 2014/2015

SLO 1: Demonstrate a general knowledge and understanding of the political, societal, and sectional differences between the North and the South that led to the Civil War. (1,3)

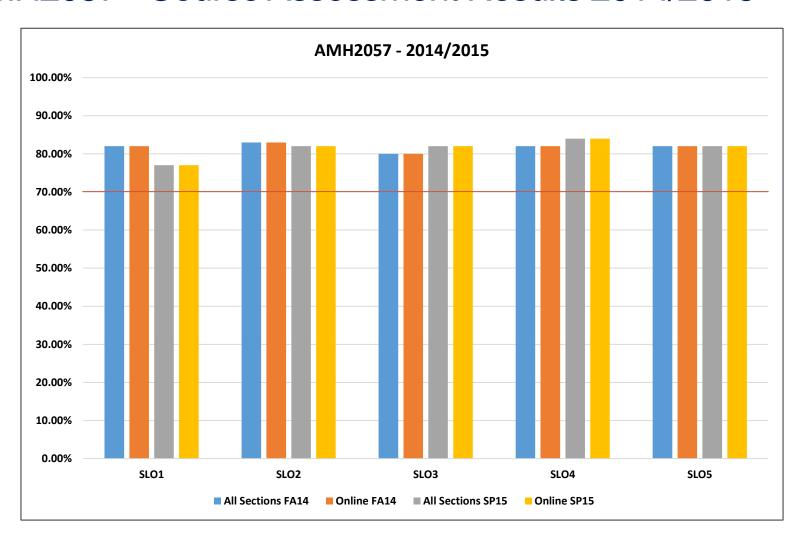
SLO 2: Examine the major events and battles related to the American Civil War. (1,3)

SLO 3: Demonstrate a general knowledge and understanding of the major figures (political and military) involved in the Civil War. (1,3)

SLO 4: Identify the major factors that led to union victory in the Civil War. (1,3)

SLO 5: Discuss the political, racial and societal issues facing the nation during Reconstruction. (1,3)

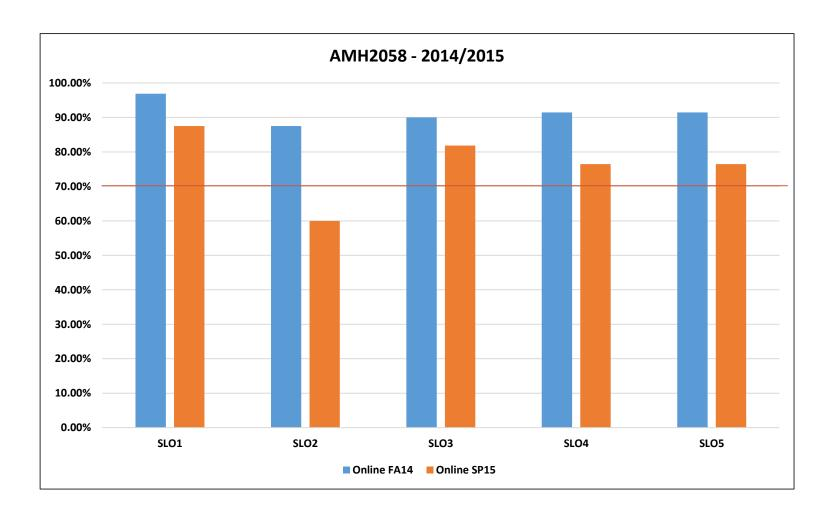
AMH2057 - Course Assessment Results 2014/2015



AMH2058 - Course Learning Outcomes 2014/2015

- SLO 1: Demonstrate a general knowledge and understanding of the history of this conflict from September 1, 1939 to September 2, 1945. (1,3)
- SLO 2: Summarize the timeline of events from the end of the First World War and the signing of the Versailles Treaty to the invasions of China and Poland. (1,3)
- SLO 3: Describe the elements and details of the rise of Adolph Hitler, Benito Mussolini and the Japanese Nationalist Movement in the 1930's. (1,3)
- SLO 4: Discuss how America became involved in a second European war. (1,3)
- SLO 5: Demonstrate a general knowledge and understanding of America's prosecution of the war, and its eventual outcome. (1,3)

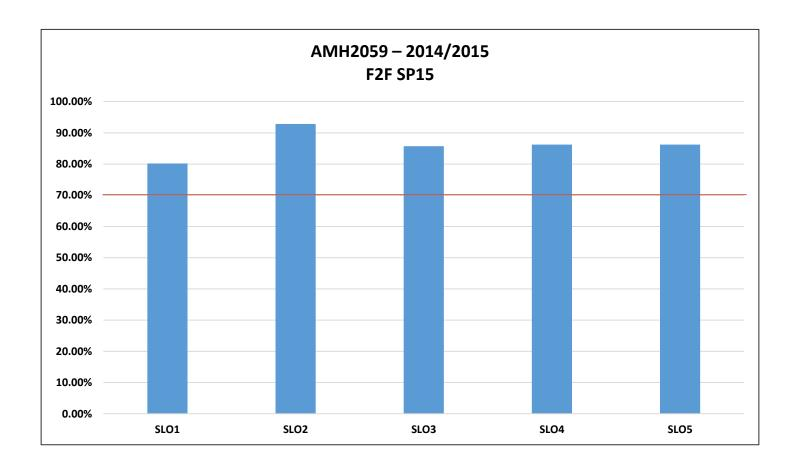
AMH2058 - Course Assessment Results 2014/2015



AMH2059 - Course Learning Outcomes 2014/2015

- SLO 1: Demonstrate a working knowledge of the history of conflict in Vietnam and Southeast Asia. (1,2,3,4)
- SLO 2: Demonstrate a working knowledge of the timeline of events from the colonization of Vietnam by France, to present day. (1,2,3,4)
- SLO 3: Demonstrate a working knowledge of the rise to power of Ho Chi Minh and the Communist movement in Vietnam. (1,2,3,4)
- SLO 4: Demonstrate a working knowledge of the "Americanization" of the Vietnam War. (1,2,3,4)
- SLO 5: Demonstrate a working knowledge of the prosecution of the war in Vietnam by the U.S. and its eventual income. (1,2,3,4)

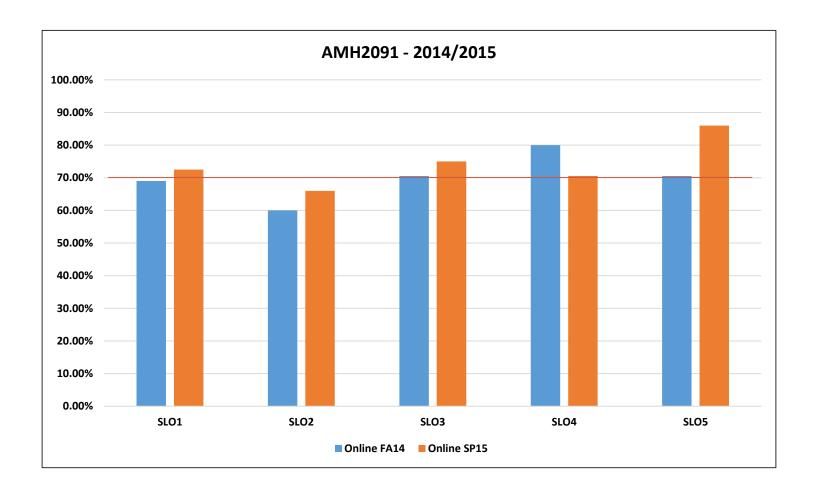
AMH2059 - Course Assessment Results 2014/2015



AMH2091 - Course Learning Outcomes 2014/2015

- SLO 1: Demonstrate a general knowledge and understanding of the cultural attributes of the ancient West African empires and coastal states, the impact of European contact, and the subsequent transatlantic slave trade. (1,3)
- SLO 2: Demonstrate a general knowledge and understanding of the impact of African Americans on American Society as a whole, and the impact of American society on African Americans, from the colonial era to the present. (1,3)
- SLO 3: Demonstrate a general knowledge and understanding of African American contributions to the development of the United States, from the colonial era to the present. (1,3)
- SLO 4: Demonstrate a general knowledge and understanding of the contributions of African American personages and organizations from the colonial era to the present. (1,3)
- SLO 5: Demonstrate a general knowledge and understanding of the struggle of African Americans for freedom and equality from the colonial era to the present. (1,3)

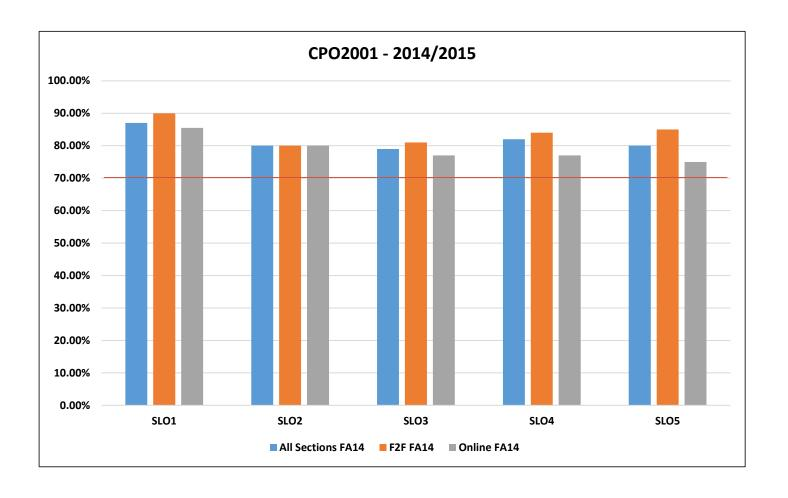
AMH2091 - Course Assessment Results 2014/2015



CPO2001 - Course Learning Outcomes 2014/2015

- SLO 1: Demonstrate a general knowledge and understanding of factors that have shaped political behavior.
- SLO 2: Demonstrate a general knowledge and understanding of the economic factors that have shaped political behavior.
- SLO 3: Demonstrate a general knowledge and understanding of the ideological factors that have shaped political behavior.
- SLO 4: Demonstrate a general knowledge and understanding of the ways in which rulers are chosen and the manner in which individual citizens participate in politics.
- SLO 5: Demonstrate a general knowledge and understanding of the ways major political institutions exercise power and the restraints upon them.

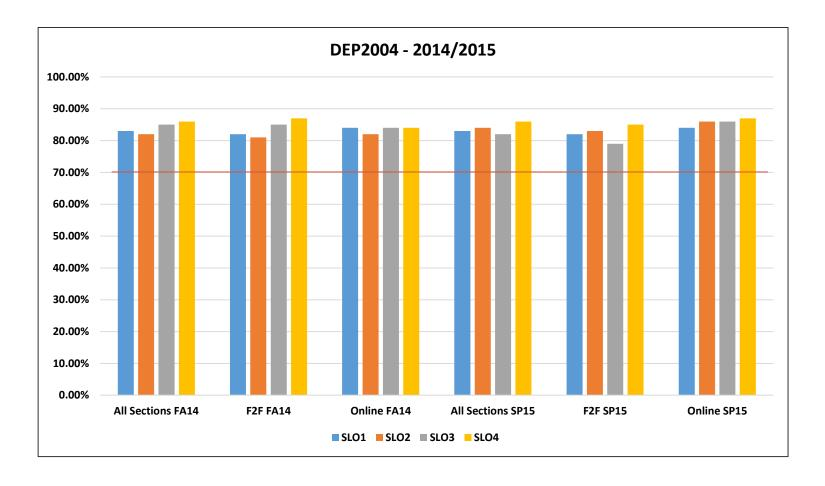
CPO2001 - Course Assessment Results 2014/2015



DEP2004 - Course Learning Outcomes 2014/2015

- SLO 1: Demonstrate a general knowledge and understanding of the major theoretical perspectives and history in Human Development. (1)
- SLO 2: Demonstrate a general knowledge and understanding of the authorities and their contributions in the field of Developmental Psychology. (1)
- SLO 3: Demonstrate a general knowledge and understanding of heredity, environment and maturation throughout the life span. (1,3)
- SLO 4: Demonstrate a general knowledge and understanding of Fertilization, Prenatal Development, Birth, Infancy, Toddlerhood, Early Childhood, Adolescence, Early Adulthood, Mid-Life, Late Adulthood and Death. (1,3)

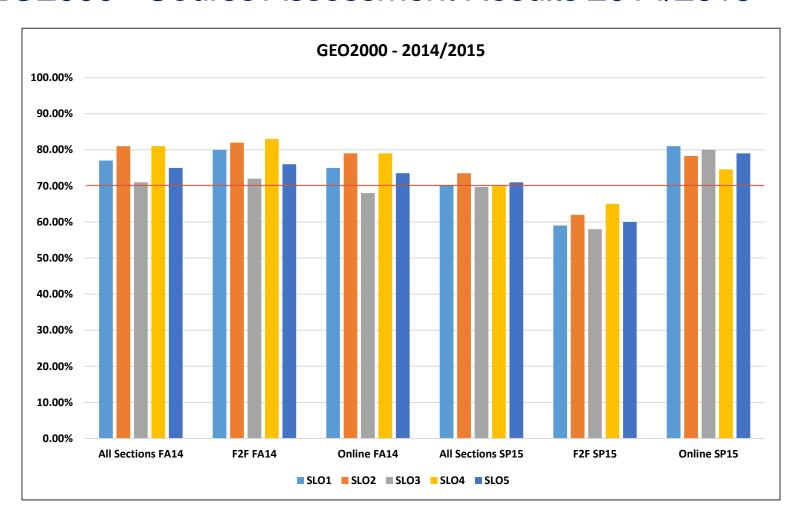
DEP2004 - Course Assessment Results 2014/2015



GEO2000 - Course Learning Outcomes 2014/2015

- SLO 1: Demonstrate a general knowledge and understanding of the locations and characteristics of the world's major geographic locations and features. (1,3)
- SLO 2: Demonstrate a general knowledge and understanding of the spatial context of historical and contemporary issues. (1,3)
- SLO 3: Demonstrate a general knowledge and understanding of the economic characteristic of the earth's major regions and their interrelationships. (1,3)
- SLO 4: Demonstrate a general knowledge and understanding of the location of the earth's population distribution. (1,3)
- SLO5: Demonstrate a general knowledge and understanding of the physical characteristics of the world's major regions. (1,3)

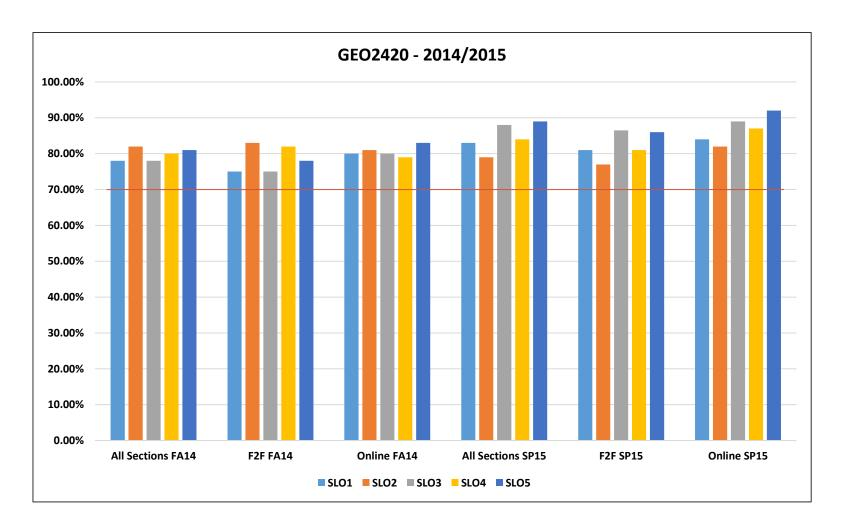
GEO2000 - Course Assessment Results 2014/2015



GEO2420 - Course Learning Outcomes 2014/2015

- SLO 1: Demonstrate a general knowledge and understanding of the economic characteristics and natural resource use in societies around the world. (1,3)
- SLO 2: Demonstrate a general knowledge and understanding of agricultural and food systems of countries around the world. (1,3)
- SLO 3: Demonstrate a general knowledge and understanding of the factors of population distribution around the world. (1,3)
- SLO 4: Demonstrate a general knowledge and understanding of the cultural characteristics of the world's major regions, including language, religion, folk and popular culture, ethnicity and political. (1,3)
- SLO5: Demonstrate a general knowledge and understanding of the patterns of human migration around the world. (1,3)

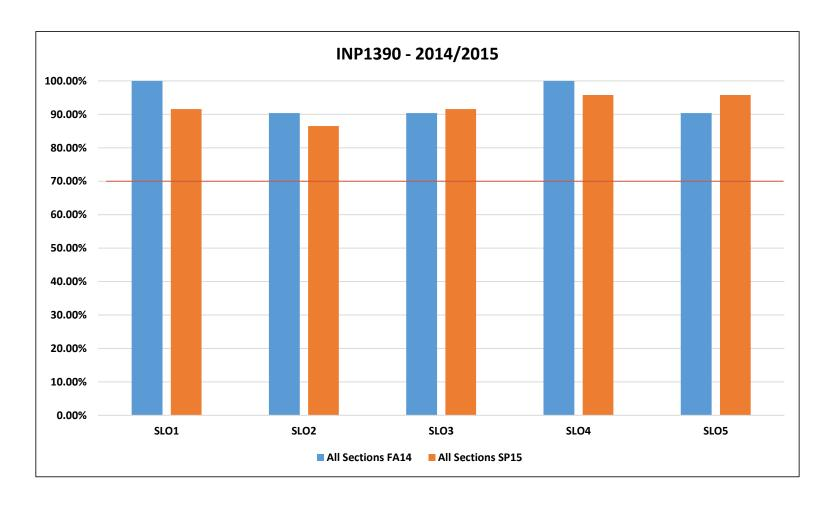
GEO2420 - Course Assessment Results 2014/2015



INP1390 - Course Learning Outcomes 2014/2015

- SLO 1: Demonstrate a general knowledge and understanding of the various motives for working. (1)
- SLO 2: Demonstrate a general knowledge and understanding of effective goal-setting associated with long-term goals. (1)
- SLO 3: Demonstrate a general knowledge and understanding of the importance of cooperation on the job. (1)
- SLO 4: Demonstrate a general knowledge and understanding of communication and reasons why misunderstandings often occur. (1)
- SLO5: Demonstrate a general knowledge and understanding of conflict resolution techniques and strategies. (1)

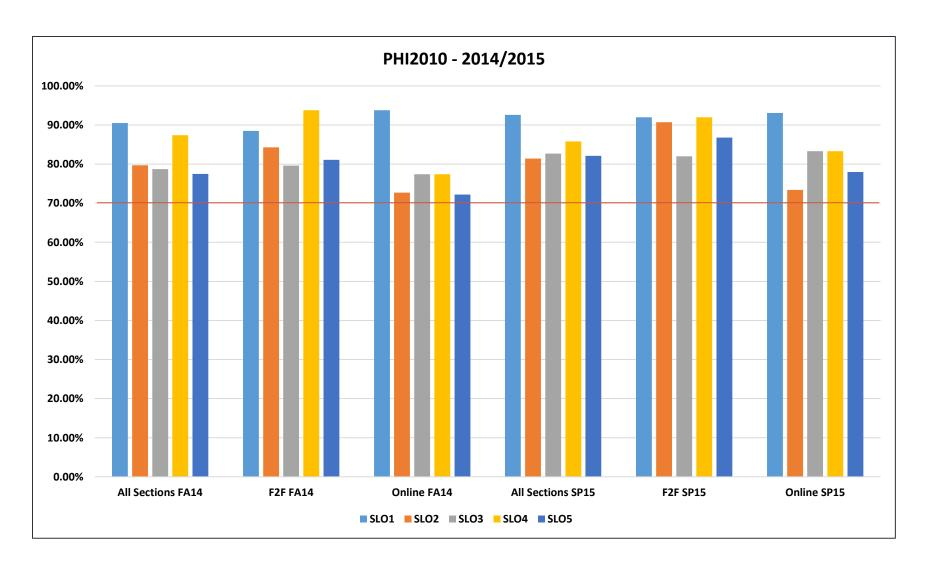
INP1390 - Course Assessment Results 2014/2015



PHI2010 - Course Learning Outcomes 2014/2015

- SLO 1: Demonstrate a general knowledge and understanding of the purpose and methods of philosophy. (1, 2, 3, 4)
- SLO 2: Demonstrate a general knowledge and understanding of the major disciplines within philosophy. (1, 2, 3, 4)
- SLO 3: Demonstrate a general knowledge and understanding of the artistic and philosophical representatives of each field. (1, 2, 3, 4)
- SLO 4: Demonstrate a general knowledge and understanding of the major schools of thought in ethics. (1, 2, 3, 4)
- SLO 5: Demonstrate a general knowledge and understanding of the development of theories of reality and human nature from ancient to modern. (1, 2, 3, 4)

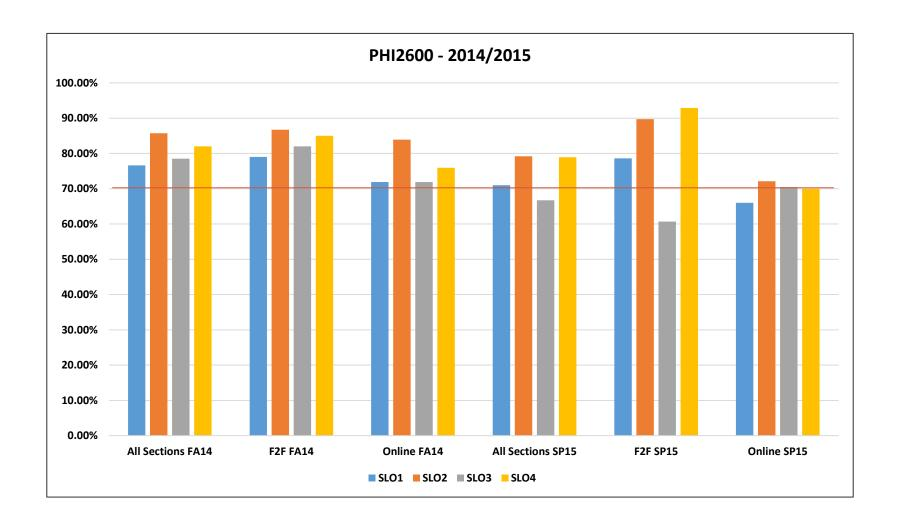
PHI2010 - Course Assessment Results 2014/2015



PHI2600 - Course Learning Outcomes 2014/2015

- SLO 1: Demonstrate a general knowledge and understanding of the basic theories of ethics. (1, 2, 3, 4)
- SLO 2: Demonstrate a general knowledge and understanding of the ideas of key philosophers whose works encompass contemporary ethical dilemmas. (1, 2, 3, 4)
- SLO 3: Demonstrate a general knowledge and understanding of the role of ethics within the larger field of philosophy. (1, 2, 3, 4)
- SLO 4: Demonstrate a general knowledge and understanding of the relevance of ethics and value theory to one's chosen major. (1, 2, 3, 4)
- SLO 5: Demonstrate a general knowledge and understanding of the development of theories of reality and human nature from ancient to modern. (1, 2, 3, 4)

PHI2600 - Course Assessment Results 2014/2015



POS2001 - Course Learning Outcomes 2014/2015

SLO 1: Demonstrate a an understanding of the history and methodology of studying politics.

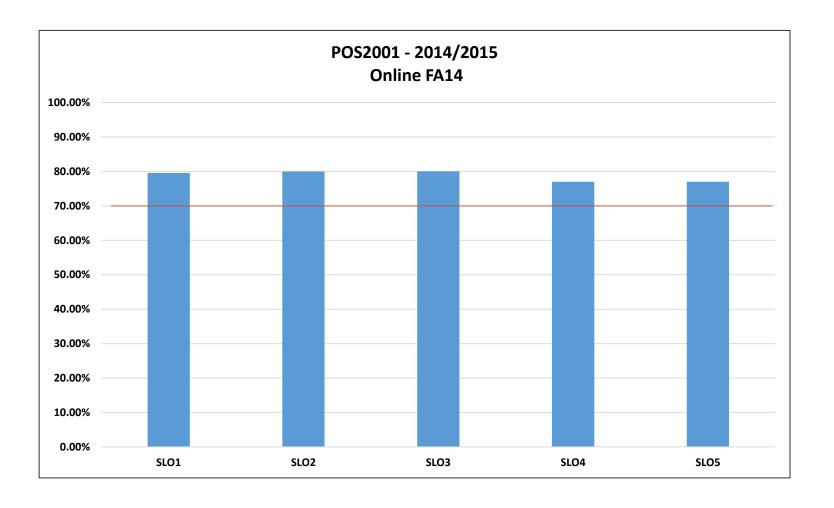
SLO 2: Demonstrate a general knowledge of the basic structure of the discipline of political science.

SLO 3: Demonstrate a general knowledge of American Politics.

SLO 4: Demonstrate a general knowledge of Comparative Politics.

SLO 5: Demonstrate a general knowledge of International Relations.

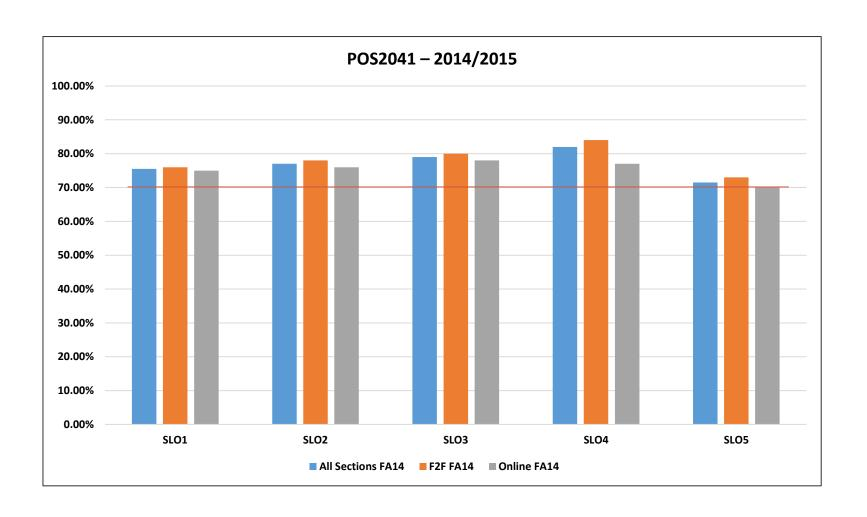
POS2001 - Course Assessment Results 2014/2015



POS2041 - Course Learning Outcomes 2014/2015

- SLO 1: Demonstrate a general knowledge and understanding of the differences between the House of Representatives and the Senate.
- SLO 2: Demonstrate a general knowledge and understanding of how a bill becomes a law.
- SLO 3: Demonstrate a general knowledge and understanding of the powers and functions of the three branches of government.
- SLO 4: Demonstrate a general knowledge and understanding of how citizens can become more effective participants in the political process.
- SLO 5: Demonstrate a general knowledge and understanding of the major components of the U.S. Constitution.

POS2041 - Course Assessment Results 2014/2015



PSY1012 - Course Learning Outcomes 2014/2015

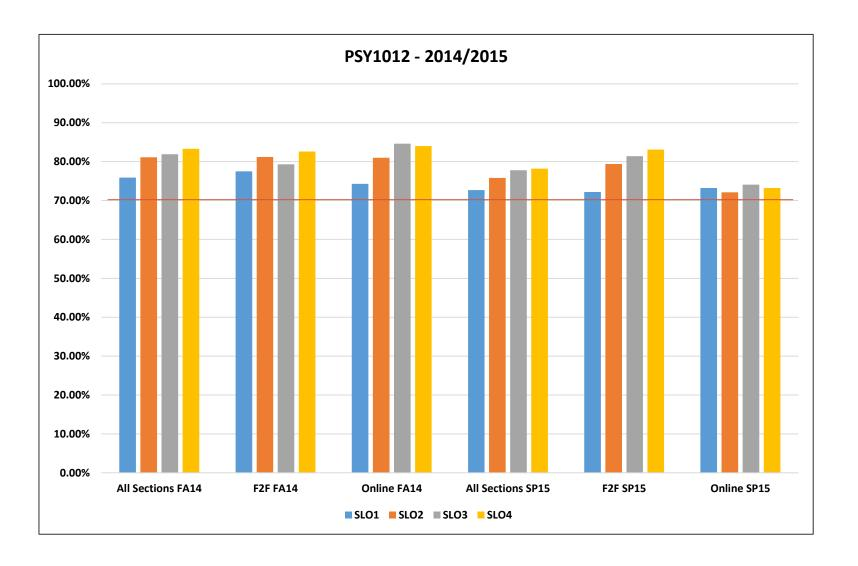
SLO 1: Demonstrate a basic knowledge and understanding of the historical perspective of psychology and the basis of contemporary psychological research. (1)

SLO 2: Demonstrate a basic knowledge and understanding of the Biological and Physiological basis of behavior. (1)

SLO 3: Demonstrate a basic knowledge and understanding of the Cognitive basis of behavior. (1,3)

SLO 4: Demonstrate a basic knowledge and understanding of the Clinical aspects of the science of Psychology. (1)

PSY1012 - Course Assessment Results 2014/2015



PSY2936 - Course Learning Outcomes 2014/2015

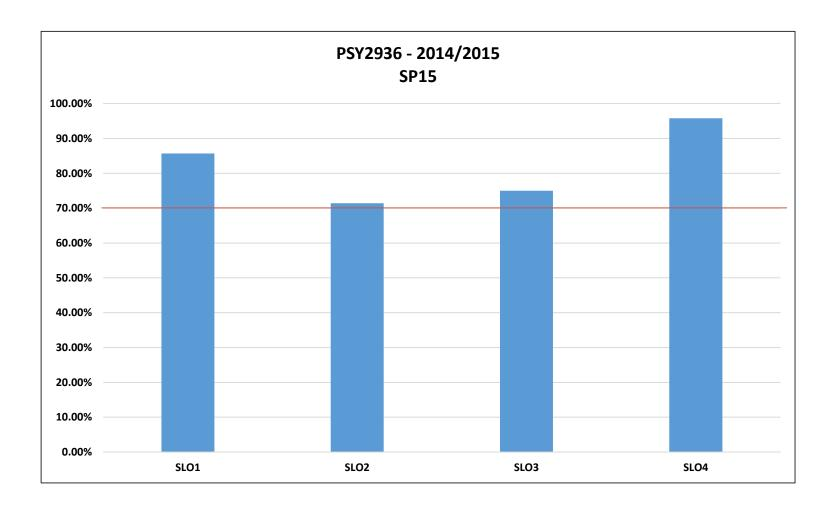
SLO 1: Understand the influence of natural selection traits and behaviors and that not all behaviors are adaptive, and explain why. (1)

SLO 2: Understand the basics of inheritance as well as their interaction with the environment. (1)

SLO 3: Be able to explain how neural and hormonal interactions control behavior in an organism. (1,3)

SLO 4: Be able to explain how the brain and nervous system communicate with each other and the body to create behavior. (1)

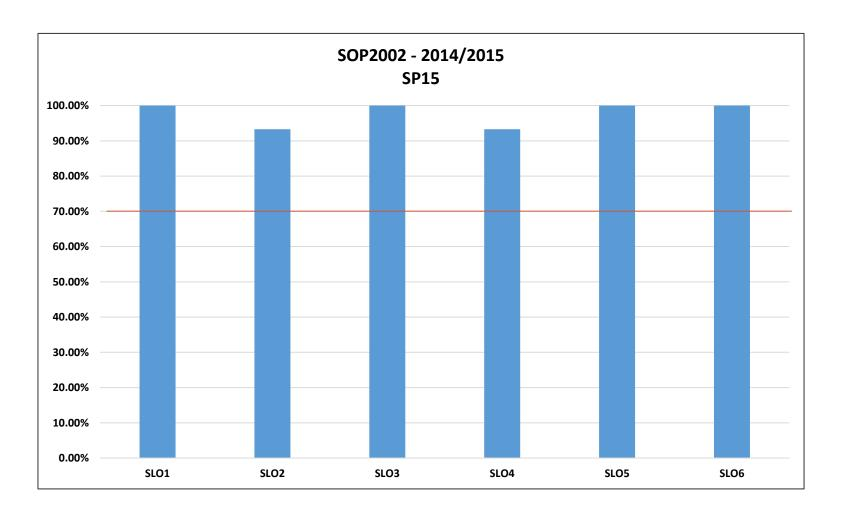
PSY2936 - Course Assessment Results 2014/2015



SOP2002 - Course Learning Outcomes 2014/2015

- SLO 1: Demonstrate a general knowledge and understanding of the major theories of social psychology and the methods used by social psychologists to study behavior. (1)
- SLO 2: Demonstrate a general knowledge and understanding of the major factors which influence the formation of impressions of other people. (1)
- SLO 3: Describe how the cognitive dissonance theory explains the principle of cognitive consistency. (1,3)
- SLO 4: Describe the results of major studies on obedience, conformity, and persuasion. (1)
- SLO 5: Describe the factors involved in aggression, altruism, prejudice and attraction. (1)
- SLO 6: Demonstrate a general knowledge and understanding of several theories which attempt to explain how gender identity is acquired. (1)

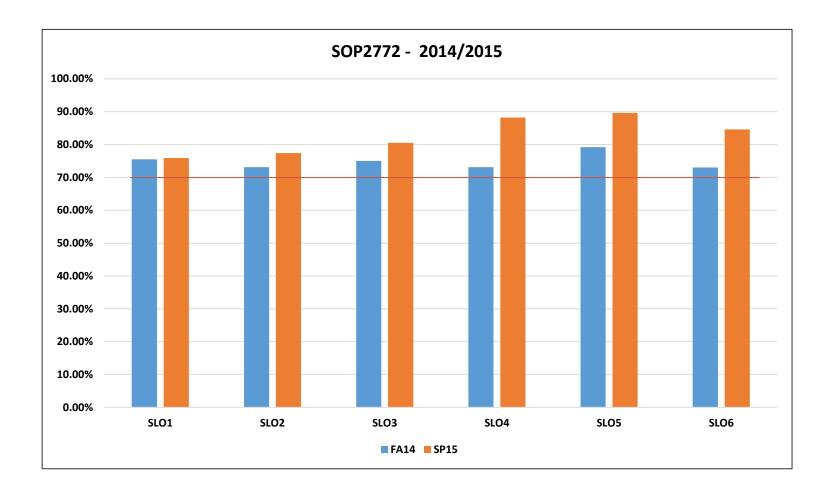
SOP2002 - Course Assessment Results 2014/2015



SOP2772 - Course Learning Outcomes 2014/2015

- SLO 1: Demonstrate a general knowledge and understanding of the biological and physiological aspects of human sexuality, and their relationship to the psychological and sociological aspects. (1)
- SLO 2: Demonstrate a general knowledge and understanding of the influence culture has on human sexuality(1, 3)
- SLO 3: Demonstrate a general knowledge and understanding of the developmental perspectives of human sexuality. (1)
- SLO 4: Demonstrate a general knowledge and understanding of the role of communication and perception in intimate relationships.
- SLO 5: Demonstrate a general knowledge and understanding of the various sexual disorders, sexual dysfunctions, and the role of sex therapy. (1)
- SLO 6: Demonstrate a general knowledge and understanding of the ethical perspectives of sexuality. (1)

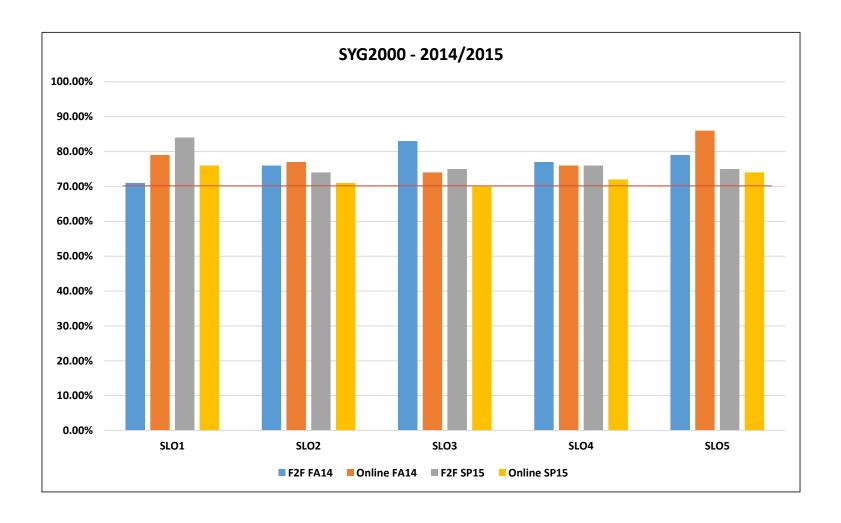
SOP2772 - Course Assessment Results 2014/2015



SYG2000 - Course Learning Outcomes 2014/2015

- SLO 1: Demonstrate a general knowledge and understanding of the process of socialization and how we become social beings. (1,2,3)
- SLO 2: Demonstrate a general knowledge and understanding of the different ways in which people act, feel, think and define their situations based on their race, social class and gender. (1,2,3)
- SLO 3: Demonstrate a general knowledge and understanding of the fundamental concepts of the conflict perspective. (1,2)
- SLO 4: Demonstrate a general knowledge and understanding of the fundamental concepts of the functionalist perspective. (1,2)
- SLO 5: Demonstrate a general knowledge and understanding of the fundamental concepts of the symbolic interactionist perspective. (1,2)
- SLO 6: Demonstrate a general knowledge and understanding of the ethical perspectives of sexuality. (1)

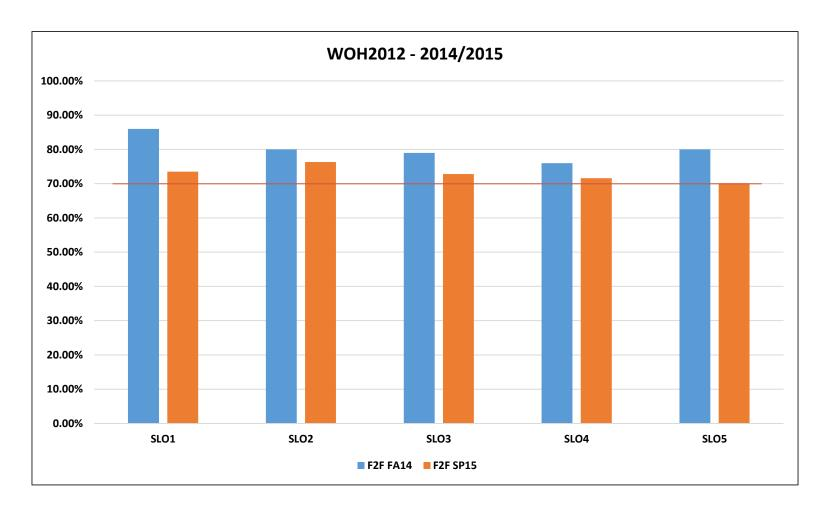
SYG2000 - Course Assessment Results 2014/2015



WOH2012 - Course Learning Outcomes 2014/2015

- SLO 1: Demonstrate a general knowledge and understanding of the basic factors of civilization and the factors that create them. (1, 3)
- SLO 2: Demonstrate a general knowledge and understanding of the role of trade, religion, communication, conflict, and the immigrations of peoples on the rise and fall of civilizations. (1,3)
- SLO 3: Demonstrate a general knowledge and understanding of the importance of religion, politics, economics, and ideas in the creation of cultural change and global exchange. (1,3)
- SLO 4: Demonstrate a general knowledge and understanding of cultural contact and exchange on the course of history. (1,3)
- SLO 5: Demonstrate a general knowledge and understanding of demographic and environmental change on world history to the modern era. (1,3)

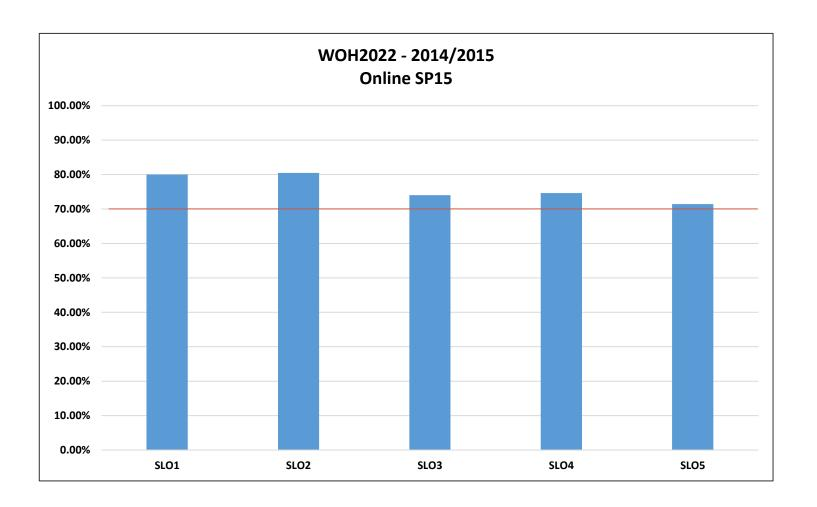
WOH2012 - Course Assessment Results 2014/2015



WOH2022 - Course Learning Outcomes 2014/2015

- SLO 1: Demonstrate a general knowledge and understanding of World History by recounting, the nature of European Colonization and the impact which colonization and imperialism had on the non-western world. (1,3)
- SLO 2: Demonstrate a general knowledge and understanding of World History by comprehending the nature of revolutions and their impact both on that nation and surrounding regions. (1,3)
- SLO 3: Demonstrate a general knowledge and understanding of World History by identifying the origins and effects of cultural movements throughout the modern centuries. (1,3)
- SLO 4: Demonstrate a general knowledge and understanding of World History by analyzing the nature of the two world wars; critiquing how the effects of the first war sparked the beginnings of the second and how the end of the second produced the political atmosphere for the Cold War. (1,3)
- SLO 5: Demonstrate a general knowledge and understanding of World History by evaluating the growth of the non-western world and their place in modern international affairs; considering the sometimes contrasting viewpoints of western versus nonwestern nations. (1,3)

WOH2022 - Course Assessment Results 2014/2015



Assessment Data 2013-2014 and 2014-2015: Programs and Institutional Learning Outcomes

Program	Critical/ Creative Thinking		Communication		Cultural Literacy		Information and Technical Literacy	
	2013/14	2014/15	2013/14	2014/15	2013/14	2014/15	2013/14	2014/15
Addictions Studies Specialization - 0813	NR	80%	NR	70%	NR	80%	NR	80%
Human Services (Addictions Specialization) - 2007	NR	70%	NR	70%	NR	70%	NR	70%

NR: No Report